

INFLATABLE BOATS

GIBSY "ALU" SERIES INFLATABLE BOAT ALUMINIUM-MAGNESIUM ALLOY HULL



GIBSY "ALU" SERIES INFLATABLE BOAT ALUMINIUM-MAGNESIUM ALLOY HULL



New range of inflatable boats with single-layer hull in painted ALUMINIUM AND MAGNESIUM alloy and tubulars in 0.9 mm MEHLER PVC thermo welded fabric (1100 DEN). Ultra light while maintaining good performance, at the same time, they move effortlessly and without stressing the davits of your boat. The wide tubulars give greater stability and protection against splashes, facilitating approaching maneuvers and ensuring stability during disembarkation.

Each boat is equipped with three lifting points: one on the bow and two on the transom.

Walking surface painted in white (RAL 9003) with artic grey (RAL 9001) non-slip finishings.

Technical features	Gibsy 250 "ALU"	Gibsy 270 "ALU"	Gibsy 310 "ALU"
Length	2.50 m	2.70 m	3.10 m
Width	1.49 m	1.49 m	1.49 m
Tubular's diameter	42 cm	42 cm	42 cm
Buoyancy chambers	3	3	3
Weight	38 Kg	41 Kg	49 Kg
Persons capacity	2	2+1	3+1
Suggested power max HP	4 hp	6 hp	9.9 hp
Maximum power KW/HP - short shaft	3,9 - 5	5,6 - 7,5	11,25 - 15
Stowed dimensions	220x100x33 cm	240x105x35 cm	280x105x35 cm
Type-approval design category CE	С	С	С

STANDARD EQUIPMENT

- · Pair of oars
- · Removable aluminium seat board
- Pump
- · Repairing kit
- Owner's manual

EXTRA EQUIPMENT

- Front bag "Gibsy Bag"
- · Inflatable boat cover
- Seat cushion "Gibsy Seat Bag"
- Hauling wheels
- Electric pump

	Model	Length m
S00025	Gibsy 250 "ALU" inflatable boat	2.50
S00027	Gibsy 270 "ALU" inflatable boat	2.70
S00031	Gibsy 310 "ALU" inflatable boat	3.10





GIBSY "ALU-D" SERIES INFLATABLE BOAT WITH DOUBLE-LAYER KEEL ANDALUMINIUM- MAGNESIUM ALLOY HULL

GIBSY "ALU-D" SERIES INFLATABLE BOAT WITH DOUBLE-LAYER KEEL AND **ALUMINIUM- MAGNESIUM ALLOY HULL**

GIBSY "ALU-D" 250-290-360 INFLATABLE BOAT



New range of inflatable boats with V-keel, **double floor in painted ALUMINIUM AND MAGNESIUM alloy and tubulars in 0.9 mm MEHLER PVC thermo-welded fabric (1100 DEN)**. The lightness and the high-performing feature of the aluminum hull allow you to reach high speeds and glide easily, even with a low-displacement engine. Furthermore, the aluminum hull, compared to the fiberglass one, has no osmosis problems or gelcoat defects. Each boat has three lifting points: one on the bow and two on the transom. GIBSY 360 "ALU-D", unlike the smaller models, is equipped with a comfortable bow locker. Walking surface painted in white (RAL 9003) with artic grey (RAL 9001) anti-slip finishings.

Technical features	Gibsy 250 "ALU-D"	Gibsy 290 "ALU-D"	Gibsy 360 "ALU-D"
Length	2.50 m	2.90 m	3.60 m
Width	1.40 m	1.55 m	1.56 m
Tubular's diameter	36 cm	42 cm	42 cm
Buoyancy chambers	3	3	3
Weight	44 Kg	54 Kg	72 Kg
Persons capacity	2	4	5+1
Suggested power max HP	4 hp	9.9 hp	20 hp
Maximum power KW/HP - short shaft	3,9 - 5	7,5- 10	18,65 - 25
Stowed dimensions	220x100x35 cm	270x105x37 cm	330x120x48 cm
Type-approval design category CE	С	D	С

STANDARD EQUIPMENT

- Pair of oars
- Removable aluminium seat board
- Pump
- · Repairing kit
- · Owner's manual

EXTRA EQUIPMENT

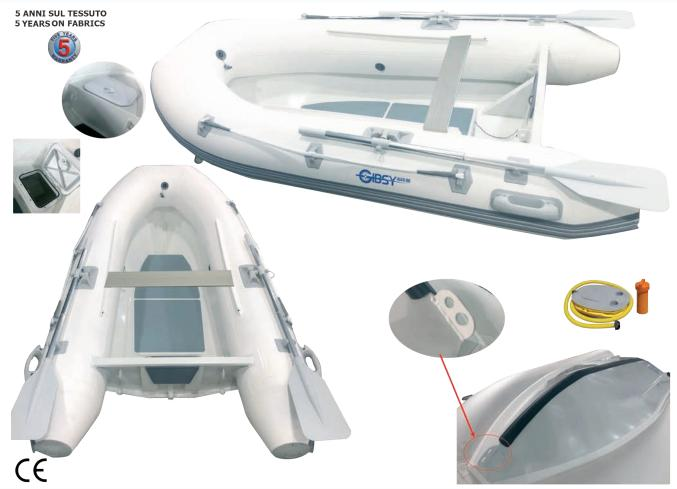
- Front bag "Gibsy Bag"
- Inflatable boat cover
- Seat cushion "Gibsy Seat Bag"
- Hauling wheels
- Electric pump

	Model	Length m	
S00125	Gibsy 250 "ALU-D" inflatable boat	2.50	
S00129	Gibsy 290 "ALU-D" inflatable boat	2.90	
S00136	Gibsy 360 "ALU-D" inflatable boat with bow locker	3.60	



GIBSY "ALU-H" SERIES INFLATABLE BOAT WITH DOUBLE-LAYER KEEL AND ALUMINIUM-MAGNESIUM ALLOY HULL AND NEOPRENE HYPALON FABRIC

GIBSY "ALU-H" 270-320-380 INFLATABLE BOAT



This new line of inflatable boats with V-keel, double hull in painted ALUMINIUM AND MAGNESIUM alloy and tubulars made of NEOPRENE fabric (HYPALON ORCA 215 for 270-320 models and ORCA 820 for 380 models) is designed for peaceple who want a high-class addition to their boat without giving up great practicality and light weight. The NEOPRENE rubberized fabric outperforms the PVC coated one in terms of durability and is more resistant to UV rays, extreme heat and cold, salt water, acids and alkalis. The aluminum hull's light weight and performance line enable it to glide effortlessly at high speeds, even with a smaller displacement engine. In addition, the aluminum hull has no gelcoat flaws or osmosis issues compared to the fiberglass one. Each inflatable boat has three lifting points: one on the bow and two on the transom.

GIBSY 380 " ALU-H ", unlike the smaller models, is equipped with a comfortable bow locker. Walking surface painted white (PAL 9003) with populing grey penture finishings (PAL 6021)

Walking surface painted white (RAL 9003) with non-slip grey neptune finishings (RAL 602			
Tec	hnical features	Gibsy 270 "ALU-H"	Gibsy 3
Len	ath	2.70 m	

Technical features	Gibsy 270 "ALU-H"	Gibsy 320 "ALU-H"	Gibsy 380 "ALU-H"
Length	2.70 m	3.20 m	3.80 m
Width	1.40 m	1.56 m	1.86 m
Tubular's diameter	36 cm	42 cm	45 cm
Buoyancy chambers	3	3	3
Weight	47 Kg	64 Kg	81 Kg
Persons capacity	2+1	4+1	6
Suggested power max HP	6 hp	9.9 hp	20 hp
Maximum power KW/HP - short shaft	5,6 - 7,5	11 - 15	18,65 - 25
Stowed dimensions	250x105x37 cm	300x110x38 cm	350x135x50 cm
Type-approval design category CE	D	С	С

STANDARD EQUIPMENT

- Pair of oars
- Removable aluminium seat board
- Pump
- Repairing kit
- Owner's manual

EXTRA EQUIPMENT

- Front bag "Gibsy Bag"
- Inflatable boat cover
- Seat cushion "Gibsy Seat Bag"
- Hauling wheels
- Electric pump

	Model	Length m	Colour
S00152	Gibsy 270 "ALU-H" inflatable boat	2.70	ortic grey - RAL 9001
S00154	Gibsy 320 "ALU-H" inflatable boat	3.20	artic grey - RAL 9001
S00158	Gibsy 380 "ALU-H" inflatable boat with bow locker	3.80	ice white - RAL 9003

SUP - KAYAK

STAND UP PADDLE - SUP

STAND UP PADDLE - SUP



The inflatable PVC "STAND UP PADDLE CORAL SEA 10.6" with the latest drop stitch technology, is designed for any weight and any ability levels. Its high thickness gives a solidity that makes it stable and easy to ride. Ideal to have fun and to get into shape, lightweight with the possibility to be deflated and store in its bag. Its easy portability makes Coral Sea Sup perfect to be carried for holidays and ready for any watersport activity.

Supplied with leash, carrying bag, paddles, repairing kit and manual pump.

SUGGESTIONS FOR MAINTENANCE: store it far from sun, deflated and in horizontal position. If stored inflated, release a little pressure and put it in vertical position avoiding to put loads on it.

Technical features

Length	320 cm
Width	75 cm
Thickness	15 cm
Weight	15 Kg
Inflating pressure	15 PSI

SUP

blue	pink	red	yellow
S01550B	S01550P	S01550R	S01550Y

SPARE PART





The inflatable PVC "STAND UP PADDLE WING 10.6" with the latest drop stitch technology, is designed for any weight and any ability levels. Its high thickness gives a solidity that makes it stable and easy to ride. Ideal to have fun and to get into shape, lightweight with the possibility to be deflated and store in its bag. Its easy portability makes WING SUP perfect to be carried for holidays and ready for any watersport activity. Supplied with leash, carrying bag, paddles, repairing kit and manual pump.
SUGGESTIONS FOR MAINTENANCE: store it far from sun, deflated and in horizontal position. If stored inflated, release a little pressure and suit it is vertical position avoiding to put leads on it.

put it in vertical position avoiding to put loads on it.

Technical features

Length	320 cm
Width	82 cm
Thickness	15 cm
Weight	11 Kg
Inflating pressure	12/15 PSI

S	U	P

•	0
blue	yellow
S01560B	yellow SO1560Y

SPARE PART



SUP - KAYAK

STAND UP PADDLE - SUP

SUP SWOOSH 10.6"

The inflatable PVC "STAND UP PADDLE SWOOSH 10.6" with the latest drop stitch technology, is designed for any weight and any ability levels. Its high thickness gives a solidity that makes it stable and easy to ride. Ideal to have fun and to get into shape, lightweight with the possibility to be deflated and store in its bag. Its easy portability makes SWOOSH SUP perfect to be carried for holidays and ready for any watersport activity.

Supplied with leash, carrying bag, paddles, repairing kit and manual pump.

SUGGESTIONS FOR MAINTENANCE: store it far from sun, deflated and in horizontal position. If stored inflated, release a little pressure and put it in vertical position avoiding to put loads on it.

Technical features

Length	320 cm
Width	82 cm
Thickness	15 cm
Weight	11 Kg
Inflating pressure	12/15 PSI

SUP

Sup "SWOOSH 10.6". Turquoise colour complete with standard equipments. S01555T


SPARE PART

Modular and telescopic aluminium paddle, with parts and blade of plastic material. 381147

SPINERA "CLASSIC 9.10" SUP WITH KAYAK SEAT







The inflatable Sup **SPINERA** "Classic **9.10**", made in HDDS (High Density Drop Stitch) with EVA upper pad, was designed to be lightweight, perfect for ladies and boys in particular, but with a maximum load capacity of 80 kg, it is a board that the entire family can enjoy. Its 3m length makes it incredibly maneuverable and allows for quick, simple control.

The SUP Classic **9.10** is supplied with the following equipment: Kayak seat, storage backpack, paddle, pump, center fin and ankle strap.

Technical features

Length	300 cm
Width	76 cm
Thickness	15 cm
Max persons capacity up to	80 Kg
Max load	115 Kg
Weight	7,8 Kg

SUP

Spinera "Classic 9.10" Sup with Kayak seat and standard equipment. S01530

SPARE PART

KAYAK

KAYAK



SPINERA SUP-KAYAK



ONE SINGLE PRODUCT 3-IN-1 FUN: Sup Board - Kayak and Bodyboard*

If you're having trouble deciding between a SUP and a kayak, you have two choices: go with a SUP and add a kayak seat, or go with the new SPINERA SUPKAYAK!

SPINERA combined SUP + KAYAK into a SUPKAYAK integrating both activites with a new product and adding the function BODYBOARD to the single-seater model!

Two versions are available: single-seater and two-seater.

The peculiarity of the single-seater SUPKAYAK item S02101* is that the floor can be removed and used as a bodyboard. Both models are made with a high quality HDDS (High Density Drop Stitch).

Standard equipment:

Storage backpack
2 fins
Seat for kayak
Repairing kit.

Pump and paddle/s ARE NOT INCLUDED.

				3	SUP - KAYAK			
N	/lodel	Load capacity people	Bodyboard	Seats kayak	Dimensions cm	Weight Kg	Floor max pressure psi - bars	External chamber max pressure psi - bars
S02101 S	SK 10	1	yes	1	305 x 98 x 20	9,8	8 - 0,55	8 - 0,55 (summer period) 12 - 0,80 (winter period)
S02102 S	SK 12	2	no	2	365 x 98 x 20	12,5	8 - 0,55	8 - 0,55 (summer period) 12 - 0,80 (winter period)

ACCESSORIES

580324	"BRAVO 4 ALU-RED" pump continuous flow 800 m/bar.
580353	BST 800 inflator with pressure up to 800 m/bar.

381142 Pair of aluminium paddles that can be used also as double paddle for kayak, 215 cm long.

381144 Paddle for kayak with aluminium alloy handle, lenght 210 cm.



KAYAK SPINERA HYBRIS









Hybris series is the new complete all-round touring kayak available in 3 different sizes for all demands: lightweight, easier to carry than kayaks with fixed hull, easily stowable and easy to inflate.

Extremely stable made of reinforced PVC with HDDS (High Density Drop Stitch) high density floor enables stable as well as comfortable getting on and off the kayak during the tour. A smooth underbody tarpaulin offers the best gliding properties on the water.

These features make them ideal for recreational paddling, tours or longer adventure travels.

3 models available:

Hybris 320 Kayak for 1 person: particularly suitable for recreational paddling with a few equipment.
Hybris 410 Kayak for 2 persons: suitable for long distances for 2 recreational paddlers or for 1 paddler with multiple equipment.
Hybris 500Kayak for 3 persons: suitable for long distances for up to 3 paddlers or 2 paddlers with multiple equipment.

Standard equipment:

Carrying bag made of 600D polyester

kayak seat

- 2 fins

Repairing kit.

PUMP AND PADDLES ARE NOT INCLUDED.

			KAYAK			
	Model	Load capacity people	Max flow rate Kg	Dimensions cm	Seats kayak	Chambers air
S02321	Hybris 320	1	115	320 x 90	1	3
S02322	Hybris 410	2	200	410 x 90	2	3
S02323	Hybris 500	3	285	500 x 90	3	3

ACCESSORIES

"BRAVO 4 ALU-RED" pump continuous flow 800 m/bar. 580324

580353 BST 800 inflator with pressure up to 800 m/bar.

381142 Pair of aluminium paddles that can be used also as double paddle for kayak, 215 cm long.

Paddle for kayak with aluminium alloy handle, lenght 210 cm. 381144

ACCESSORIES FOR INFLATABLE BOATS

ACCESSORIES AND SPARE PARTS FOR INFLATABLE BOATS



ACCESSORIES AND SPARE PARTS FOR INFLATABLE BOATS

ALUMINIUM SEAT BOARD FOR INFLATABLE BOATS

Aluminium Seat board for Gibsy inflatable boats complete with hooks on tubulars.

	For GIBSY model m	Length cm
580088	2.50 - 2.70	82
580089	2.90 - 3.60	91,5
580100	3.80	111,5



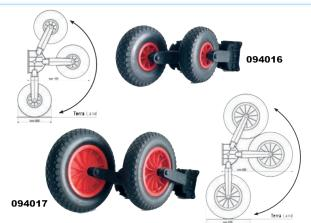
HAULING WHEELS

Hauling wheels for inflatable boats and small boats made of corrosion-resistant glass-filled plastic.

The wheels are made of perforation-resistant polyurethane foam. They are easy to install, require no maintenance, and can be fixed in three positions.

All tow wheels should be used when pushing and not when pulling.

	Ø wheel mm	Max load Kg
094016	260	120
094017	370	150



ALUMINIUM TELESCOPIC PADDLE

Mini telescopic light alloy paddle, with plastic blade and parts high visibility orange colour.
Suitable for tenders and life rafts.

	Minimum length cm	Maximum length cm
381141	53	107
381152	63,5	137



PVC PLATES WITH STEEL RING

Ø	\circ			
mm	white	grey	black	blue
120	583342	583343	583344	-
150	583346	583347	583348	583349



NEOPRENE PLATES WITH STEEL RING

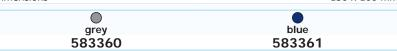
Ø	\circ		
mm	white	grey	black
120	583350	583351	583352
150	583355	583356	583357



PVC PLATES WITH STEEL RING

Technical features

Dimensions 150 x 100 mm







ACCESSORIES FOR INFLATABLE BOATS

AIR PUMPS AND SPARE PARTS

AIR PUMPS AND SPARE PARTS



"GM5" PUMP

Pump produced with modern technology and concepts that increase efficiency and need less work to inflate.

- The inner aluminium tube is integrated with the outer pump body, making the pump one single piece and preventing ANY air leakage;
- The pressure gauge is located on the lid rather than on the handle, to make it easier to read the air pressure;
- The inflation opening is located on the lid to prevent the tube from kinking during the inflation operation;
- To save space for storage, the handle and base can both be folded up.

	Max flow rate	Pressure	Function	Dimensions mm
580325	2 x 2400	1 Bar	inflation/ deflation	286 x 150 x 520



GE BTP-2 ELECTRIC INFLATOR

GE BTP-2 inflator with special pressure gauge with automatic shut-off of selected pressure. Equipped with a suction air filter that is easy to access for cleaning and/or replacement.

Because it is equipped with a bayonet connection, it is ideal for **inflating and**

deflating SUP boards.

In order to also be able to use the GE BTP-2 for inflating and deflating small inflatable boats, kites and kayaks, an optional spare parts kit (our item 580255) has been created that includes an additional hose and a set of fittings for all the various applications, to be ordered

Supplied with bag, hose with bayonet connection, power cable with clamps for direct power supply from external 12 V batteries (not included).

	() () () () () () () () () ()
	AIR INFLATOR
Technical feat	tures
Load capacity	120 l/min
Turbine flow rat	e 420 l/min
Max pressure	1,2 bar/18 psi
Voltage	12 VDC
Consumption	18 A
Reading scale	bar and psi
Dimensions	295 x 105 x 160 mm
580365	GE BTP-2 inflator with pressure gauge.
	HOSE AND ADAPTORS KIT
580255	Kit consisting of additional hose and fittings that allow inflation of small inflatable boats, kites, and kayaks.



GE 25 HP ELECTRIC INFLATOR

GE 25 HP high performance electric inflator, with integrated Lithium-Iron-Phosphate (LiFePO4) batteries of the latest generation which guarantees a much longer duration and shorter recharging periods.

Before running out of power, the GE 25 HP can inflate seven 265-liter boards at

It is therefore ideal for applications requiring high pressure and large airflow, as well as for outdoor uses where being untethered from a fixed energy source will allow you to enjoy your SUP experience to the fullest and make the most of the inflator batteries' long lifespan.

Switching from the turbine stage (high airflow, low pressure) to the dual compressor stage (reduced airflow, but very high pressure) is automatic. Supplied with bag, tube, universal fittings and internal 12 V DC rechargeable battery.

Techn	ical	foatu	roc
reciiii	ıcaı	realu	11 63

	Technical features	
*	Load capacity	450 l/min with turbine (up to 80 mbar – 1.15 psi) 250/l with the compressore (up to 1,5 bar – 22.0 psi)
	Max pressure	1,5 bar (22 psi)
	Voltage	12 V
	Dimensions	370 x 170 x 190 mm
	Weight	7 Kg

GE 25 HP inflator with pressure gauge and automatic stop. 580383

 ϵ

ELECTRIC ENGINES

ACCESSORIES FOR ELECTRIC MOTORS TRANSOM MOUNT



GE 900 A 230 ELECTRIC INFLATOR

GE 900 and GE 900 A.R.S (Automatic Refilling System) inflators are designed to inflate and deflate products of different dimensions, intended for the most varied applications. They can achieve high performance with large airflow. All with significantly less acoustic impact than comparable models on the market (max 85dB, when it typically exceeds 95dB!). The connections to the inflating and deflating pipes are located on the upper cover, making them very convenient to access in any situation and very easy to travel thanks to the provided shoulder strap

The GE 900 A.R.S. has an easy-to-use digital display that enables users to select the maximum and minimum pressure requirements for maintaining the inflatable product.

Technical features

Load capacity	1700 l/min
Max pressure	200 mbar (2.9 PSI)
Voltage	230 V
Maximum input	600 Watt
Dimensions	170 x 225 x h170 (GE 900) 170 x 225 x h220 (GE 900 A.R.S.)

580405 GE 900 inflator.

580406 GE 900 inflator with integrated A.R.S and digital display for

pressure setup.



Valve with "push-push" opening that can be used for tubulars as well as inflatable floors, provides a maximum seal thanks to its special silicon gasket. Compact design with ergonomic cap and safety lanyard.

Technical features

External diameter	62 mm
Internal diameter	37 mm
Built-in dimensions	38 mm

	•
grey	black
583113	583114





ACCESSORIES FOR ELECTRIC MOTORS TRANSOM MOUNT

GIBSUN PROPELLER

	N° blades	Ø mm	Propeller for GIBSUN model
732953	2	230	SM 30 - 40
732955	2	255	SM 48
732958	2	280	SM 58
732960	3	240	SM 30 - 40 - 48
732962	3	260	SM 58
732964	3	280	SMP 86



GIBSUN PROPELLER KNOB WITH PIN

	GIBSUN propeller knob
753003	SM 30 - 40 - 48
753008	SM 58 - 86



PIN FOR GIBSUN PROPELLER

	Pin for GIBSUN model	Ø mm	
753020	SM 30 - 40 - 48	3	5
753024	SM 58 - 86	4	5



GIBSUN FIN

753000 Spare nylon fin for GIBSUN engines. For models from SM 30 to SMP 86.





WINDLASSES - CAPSTANS - BOW ROLLERS

ACCESSORIES FOR ANCHORS AND CHAINS

ACCESSORIES FOR ANCHORS AND CHAINS



S.STEEL AISI 316 CHAIN STOPPER

Technical features

For chain diameter 8 - 10 mm
Base dimensions 80 x 70 mm

194164

Chain stopper made of **STAINLESS STEEL AISI 316** that allows to lighten the load of windlass preventing the anchor rode unwanted release while the boat is in use.

ACCESSORIES AND SPARE PARTS FOR QUICK WINDLASSES AND CAPSTANS



WCS820 CONTROL BOARD

Technical features

Length	/4,8 mm
Width	49,8 mm
Protrusion	30,4 mm
Built-in dimensions	27 mm

036609

WCS820 control board for enabling windlass operations (UP/DOWN) , made of special scratch-resistant glossy lexan.



CONTROL PANEL WCS810

Technical features

Length	77,2 mm
Width	77,2 mm
Protrusion	20,5 mm
Built-in dimensions	30 mm

036611 Control panel for windlass

(UP/DOWN).



SENSOR AND MAGNET CHAINCOUNTER FOR WINDLASS

036643 Spare magnet and sensor kit for windlass.



SMART CHC CHAIN COUNTER

Technical features

External diameter	59,2 mm
Recessed diameter	52,2 mm
Universal power supply	12/24 V
Protection class	IP67

036644

Chain counter display for recessed installations compatible with on/off systems and ideal for small boats. Thanks to Smart CHC it is possible to view the chain lowered in meters or feet also directly on the smartphone, being configurable on it (NFC technology) and using a dedicated app. The colored display (TFT 1,44") allows a perfect reading even in super bright light. SMART CHC can be used with all windlasses controlled by DC voltage ON/OFF signals and equipped with a sensor to detect the rotations of the gypsy.

iOS compatibility: from iPhone 7 forward (with NFC), iOS13

operating system onwards...

Android compatibility: Smartphone with NFC, Android 6 onwards.

14 WWW.GFN.IT

47,3 (1 55/64)

CE

WINDLASSES - CAPSTANS - BOW ROLLERS

Accessories and spare parts for quick windlasses and capstans



SURFACE CHAIN COUNTER

T	echni	ical	features
_			

Dimensions	115 x 115 mm
Thickness	6 mm
Built-in dimensions	25,8 mm
Universal power supply	12/24 V
Protection class	IP67

036645

The bridge-mounted chain counter is a complete and reliable tool for remotely operating the windlass and checking the length of the lowered chain by means of the high-brightness 3.5" color graphic display. The panel surface is completely made of black tempered glass. General features:

- Automatic descent and up alarm function.
- Anchor weighing function in case of sensor failure.
- Windlass management with auto free fall.
 Display of the lowered chain length, in meters, feet and fathom.
- Multilingual user interface.
- CAN bus Communication Interface.







CHAIN STRIPPER FOR WINDLASS

Spare chain stripper for QUICK windlass

	Windlass model	Our windlass item number
036675	EAGLE E1	036300 - 036320 - 036330
036677	PRINCE DP1	036395 - 036400 - 036410
036679	RIDER R1	036420 - 036430



ADAPTER FOR QUICK WINDLASS

Spare adapter for QUICK windlass.

	Model	Windlass from Watt
036905	TG40	300 - 500
036910	TG50	700 - 1000
036915	TG70	1500



ENGINE FOR QUICK WINDLASS

Spare engine for QUICK windlass.

	ENGINE	
Technical features		
Voltage	12 Volt	
	Watt	Suggested adapter code
036930	300	036905
036935	500	036905
036937	700	036910
036940	1000	036910
036945	1500	039915





WINDLASSES - CAPSTANS - BOW ROLLERS

ACCESSORIES AND SPARE PARTS FOR WINDLASSES AND CAPSTANS

ACCESSORIES AND SPARE PARTS FOR WINDLASSES AND CAPSTANS



ANCHORING KIT

Kit composed of polyester rope and calibrated hot galvanised chain with splice.

	Ø rope mm	Rope length m	chain Ø mm	Chain length m
036217	12	50	6	10
036218	14	50	8	10

STAINLESS STEEL BOW ROLLERS



FIXED BOW ROLLER

Bow roller made of STAINLESS STEEL, suitable to all types of anchors.

	Length mm	Width mm	Height mm	Thickness mm	For anchors Kg	Weight gr
039006	220	56	65	3	7,5	300
039007	270	56	75	3	10	600



UNIVERSAL BOW ROLLER

Technical features

Length	250 mm
Width	56 mm
Height	67 mm
Thickness	3 mm
For anchors	10 Kg
Weight	600 gr

039024 Universal **STAINLESS STEEL** bow roller suitable for all anchors.



SELF-LAUNCHING BOW ROLLER

Tilting bow roller made of **STAINLESS STEEL** suitable for anchors type: BRUCE/TREFOIL/CQR/SOC/DELTA/BRITTANY/DANFORTH.

		BC	W ROLL	ER		
	Length mm	Width mm	Height mm	Thickness mm	For anchors Kg	Weight Kg
039036	330	70	100	4	20	3,7
039037	440	70	100	4	20	3,9
039039	490	70	100	4	20	4,5
039038	600	90	100	5	30	6,8

ANCHOR LOCKING DEVICE

	For items
039004	039036 - 039037 - 039039
039044	039038



SELF-LAUNCHING BOW ROLLER

Tilting bow roller made of **STAINLESS STEEL** with flap for anchors type: Bruce, Trefoil, CQR, Soc.

		BC	W ROLL	ER		
	Length mm	Width mm	Height mm	Thickness mm	For anchors Kg	Weight Kg
039040	330	70	117	4	10	3
039041	400	70	117	4	15	4,5
039043	495	90	150	5	20	6,5

ANCHOR LOCKING DEVICE

	For item
039004	039040 - 039041
039044	039043

MOORING SHOCK ABSORBERS

ACCESSORIES FOR BOW ROLLERS



SELF-LOCKING BOW ROLLER

STAINLESS STEEL AISI 316 self-locking bow roller, investment cast mirror polished with STAINLESS STEEL pulley and safety U-bolt.

Suitable for Bruce, Force and CQR anchors

	Length mm	Width mm	Height mm	For anchors up to Kg	For chain Ø mm
039060	380	67	196	5 - 10	6-8
039061	480	75	240	15 - 20	8-10
039062	540	78	235	20	10-12



FIXES BOW ROLLER

Bow roller made of **STAINLESS STEEL** complete with fixing/reinforcement

plate.
Suitable for Bruce and Trefoil anchors.

	Length mm	Width mm	Height mm	Thickness mm	For anchors Kg	Weight Kg
039065	530	71	300	5	25	6
039066	630	71	300	5	30	8



ACCESSORIES FOR BOW ROLLERS

NYLON PULLEY FOR BOW ROLLERS

Made of reinforced nylon, long endurance.

	Ø mm	Width mm	hole Ø mm
039148	63	42	10
039150	55	48	10
039151	58	54	14
039152	70	69	12
039155	86	48	13



STEEL SHOCK ABSORBER

STAINLESS STEEL AND MOLLAFLEX MOORING SPRINGS HEAVY BREAKING LOADS



PATENTED

HYBRID mooring springs made of **STAINLESS STEEL** and MOLLAFLEX with **high tensile strength**, designed to absorb small and large oscillations caused by sudden bad weather conditions, swells and strong disturbances.

They develop the mooring force in three stages by relieving various stresses and ensuring maximum comfort on board. They provide maximum cushioning safety in all conditions without making any noise or squeaking thanks to Mollaflex elastomer anti-friction inserts. They don't have any parts with welded details, so even if the spring breaks, they still work, protecting the boat.

	Model	Length mm	Weight Kg	For boats tons
039290	MK 45	440	3,50	16
039291	MK 50	440	3,70	20
039292	MK 50 SPECIAL	440	3,70	25
039293	MK 50 SPECIAL FLEX	440	3,70	30
039295	MK 55	470	5,40	90
039296	MK 65	470	5,60	150
039300	MK 90	470	5,80	900

WWW.GFN.IT

039300



FENDER PROFILES

STAINLESS STEEL CLEATS

STAINLESS STEEL CLEATS



S.STEEL AISI 316 CLEAT "POP-UP" MODEL RECESS FLUSH TO THE DECK

"POP-UP" cleat recessed flush to deck made of STAINLESS STEEL AISI 316.

	Base dimensions mm	Flush hole mm
210880	89 x 31	22
210881	134 x 41	22



"HEAVY" cleat made of **STAINLESS STEEL AISI 316** mirror polished. To be fixed with studs.

	Length mm	Width mm	Height mm	Hole-to-hole distance mm	Thread
211586	160	47	35	55	M8
211588	200	60	45	65	M10

PVC FENDER PROFILES



PROFILE FOR FLAT JUNCTION

PVC profile with rigid support for boats for flat junctions. To be fitted warm, with no screws or rivets.

FENDER PROFILE HEIGHT 35 mm

Technical features

Fiberglass thickness - application point from 6 to 9 mm Weight (approx.) 1440 gpm

√	black	white	grey
12	222301/12	222302/12	222303/12
24	222301/24	222302/24	222303/24
48	222301/48	222302/48	222303/48

RIGID SUPPORT

222030

"T" rigid support for profile 35 mm height. Bars of 2 meters.

END CAP

black	grey
223430	223430G

DOCK FENDER PROFILES



RUBBING STRAKE

STAINLESS STEEL AISI 316 polished, moulded and tapered rubbing strake. Ideal to prevent mooring line chafing.

	Length mm	Width mm
504920	200	20
504922	300	20
504924	450	20
504926	610	20
504930	200	25
504932	300	25
504934	450	25
504936	610	25

ACCESSORIES FOR FENDER PROFILES



STAINLESS STEEL END CAPS FOR SPHAERA PROFILE STAINLESS STEEL AISI 316 end caps for covering Sphaera profile on the transom closure.

base
base
base
base

BUOYS - FENDERS

RUBBER AND PVC RUB RAILS




RUBBER AND PVC RUB RAILS

NEOPRENE ADHESIVE FLAT GASKET

Self-adhesive neoprene flat gasket. Ideal for sealing portholes, lockers, hatches and deck hatches.

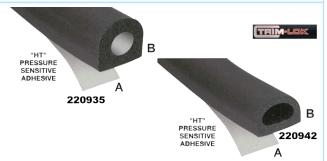
	A mm	B mm	
			m
220930	10	5	15



ADHESIVE EPDM RUBBER GASKET

Self-adhesive gasket made of expanded EPDM Rubber. Extremely high quality material for indoor and outdoor use, resistant to Ozone and weathering. Ideal for sealing portholes, skylights, windows and doors.

	A mm	B mm	
			m
220935	12	12	15
220942	12	8	15



SPECIAL FENDERS

INFLATABLE MODULAR STEP

Inflatable and stackable fender/step so you can create the desired length ladder and at the same time protect the boat while mooring at the dock by facilitating access on board.

Technical features

Length	250 mm
Width	200 mm
Depth	120 mm
Suggested rope diameter	14 mm
Step capacity	100 Kg
Weight	1,1 Kg

•	•
\circ	
white	blue
490616	490617



INFLATABLE ARCH FENDER/STEP

Arch-shaped fender that can be used as a step to facilitate access to the boat.

Technical features

Diameter	200 mm
Length	430 mm
Width	540 mm
Suggested rope diameter	14 mm
Weight	2,5 Kg

\circ		
white black heads	blue black heads	black black heads
490620	490621	490622



CYLINDER-SHAPED FENDERS

INFLATABLE FENDER WITH SINGLE EYE

Inflatable **PVC** fender, made with a single extrusion that makes it resistant to scrapings with hooking ring. It does not fade.

navy blue	black	○ white	Ø cm	cm	Weight Kg
490564	490564B	490564W	12	45	0,70
490565	490565B	490565W	15	58	1,10
490566	490566B	490566W	21	62	1,80
490567	490567B	490567W	24	70	2,40
490568	490568B	490568W	30	90	4





LADDERS - PLATFORMS

ACCESSORIES FOR FENDERS

ACCESSORIES FOR FENDERS



MULTIFUNCTION TOOL FOR FENDERS

490708

Multifunction brass and plastic tool that can be used both for replacing GFN and MAJONI fender valves and as an adapter to be able to inflate the fender with a hand pump, electric pump, or compressor.



MODULAR AND REMOVABLE FENDER HOLDER

Modular and dismountable fender holders in polished **STAINLESS STEEL**. Since they are completely dismountable, they do not have the bulk of traditional baskets and are supplied in boxes of nr.2 pieces to optimize transport and storage costs. They can be mounted either vertically or obliquely by combining them in groups of 2/3 baskets with the special clamps item 495199 to be ordered separately.

The package includes: nr. 2 fender holders with nr.4 clamps (item 495198) for stanchion fixing.

	For fenders max Ø mm	Height mm
495181	170	405
495182	195	433
495185	230	450
495189	300	588

STAINLESS STEEL FOLDABLE LADDERS



LADDER "SNOOPY" SERIES

STAINLESS STEEL foldable ladder for transom mounting, suitable for inflatable and small boats. Very practical since it is very tight but at the same time strong, fine, with accurate finishings.

	N. steps	Length cm	Width cm	hose Ø mm
110142	3	65	22	22
110143	3	80	20	25
110144	4	105	20	25
110145	4	90	22	22



LADDER "VIPER" SERIES

Foldable ladder made of polished **STAINLESS STEEL AISI 316**. Anatomically shaped, non-slip plastic-covered steps.

	N. steps	Total length A cm	Total length closed B cm	Total width C cm	Handrail width D cm	Handrail height E cm	hose Ø mm
120083	3	65	38	26	21	14	22
120084	4	93	55	26	21	16	22
120085	5	115	56	26	21	16	22



STAINLESS STEEL AISI 316 LADDER WITH HANDRAIL

Boarding ladder with handrail, foldaway and telescopic for transom platforms. Made of **STAINLESS STEEL AISI 316** with anti-slip plastic steps.

Technical features

Pipe diameter

25 mm

	N. steps	Boarding ladder's lenght A cm	Total length B cm	Ladder width C cm	Total width D cm	Dimensions with closed steps E cm	Dimensions in closed position F cm
121738	3	87	52	33	26	19,5	40
121739	4	110	54	33	26	20	42

SEATS-BRACKETS-TABLES

TABLE AND TABLE TOPS PEDESTALS



TABLE AND TABLE TOPS PEDESTALS

TELESCOPIC TABLE PEDESTAL

Technical features

Length	300 mm
Width	35 mm
Height	165 mm
Dimensions closed	40 mm
Maximum load	250 Kg

125810

Polished **STAINLESS STEEL AISI 316** foldable table pedestal. Thanks to concave profiles it can be mounted also on pipes with 25-30 mm diameter.



DRY STORAGE BOX SEATS

"JOLLY 3" STORAGE SEAT

Single seater storage seat made of reinforced FRP with **STAINLESS STEEL** hinges and latch. Rod holders can be mounted on the rear side.

	Width mm	Depth mm	Height mm	
127900	650	480	440	storage seat only
127902	650	480	900	complete with cushion and backrest



"JOLLY 1" STORAGE SEAT

Two-seater storage seat made of reinforced FRP with **STAINLESS STEEL** hinges and latch. Rod holders can be mounted on the rear side.

	Width mm	Depth mm	Height mm	
127905	900	480	440	storage seat only
127907	900	480	900	complete with cushion and backrest





PORTHOLES-ACTUATORS-HATCHES-MANHOLES

PLASTIC PORTHOLES

PLASTIC PORTHOLES



ROUND OPENABLE PORTHOLE

Openable porthole made of UV-resistant thermoplastic ABS with 4-mm tempered glass with ${\bf STAINLESS}$ ${\bf STEEL}$ ${\bf AISI}$ ${\bf 316}$ accessories.

	External dimensions mm	flush mount Ø mm	Glass dimensions mm	Collar size mm	Counterflange mm
140151	215	161	132	30	5
140152	264	209	180	30	5



OPENABLE OVAL PORTHOLE

Openable porthole made of UV-resistant thermoplastic ABS with 4-mm tempered glass with ${\bf STAINLESS\ STEEL\ AISI\ 316}$ accessories.

		Flush mount dimensions mm		Collar size mm	Counterflange mm
140160	217 x 410	146 x 338	114 x 307	40	5



RECTANGULAR OPENABLE PORTHOLE

Openable porthole made of UV-resistant thermoplastic ABS with 4-mm tempered glass with **STAINLESS STEEL AISI 316** accessories.

		External dimensions mm	Flush mount dimensions mm		Collar size mm	Counterflange mm
ı	140170	200 x 400	140 x 337	113 x 313	40	5

ADJUSTER ARMS AND SPRINGS FOR HATCHES



GAS SPRING

Telescopic gas springs with chromed STEEL shaft and black colour powder varnished pipe.
Provided with threaded connector for applying eye connectors on shaft.

Standard eye connector on pipe.

Technical features

Cylinder diameter	18,5 mm
Inner diameter	8 mm
Eye diameter	8 mm

	Length opened mm	Length closed mm	Response kg. Kg	Weight kg
202048	244	165	9	0,14
202050	244	160	18	0,14
202056	355	225	18	0,17
202060	365	225	35	0,18
202063	400	240	25	0,22
202066	550	320	8	0,17
202068	550	320	20	0,29
202070	550	320	38	0,29
202072	600	350	20	0,32
202075	600	350	36	0.32

ROWLOCKS - OARS - BOAT HOOKS

HATCHES



STAINLESS STEEL AISI 316 GAS SPRING

STAINLESS STEEL AISI 316 telescopic gas springs. Equipped with threaded connector for applying eye connectors on shaft. Standard eye connector on pipe.

Technical features

Inner diameter 8 mm

					0 111111
	Length opened mm	Length closed mm	Response kg. Kg	Cylinder diameter mm	Eye diameter mm
202079	250	170	10	15	6
202080	250	170	20	15	6
202082	355	225	12	18	8
202083	355	225	20	18	8
202084	355	225	30	18	8
202085	375	230	20	18	8
202086	500	290	20	18	8
202087	500	290	40	18	8
202088	525	305	14	18	8
202090	525	305	30	18	8
202094	550	320	38	18	8
202095	550	320	64	18	8
202096	600	350	20	18	8
202097	600	350	30	18	8
202098	600	350	40	18	8



STAINLESS STEEL AISI 316 GAS SPRING WITH SPHERE **CONNECTOR**

STAINLESS STEEL AISI 316 telescopic gas springs.
Supplied with sphere connectors with the possibility to replace the terminal head.

	Length opened mm		Response kg. Kg	Ø cylinder mm	Thread	shaft Ø mm	Ø eye mm	Weight kg
202120	380	230	10	15	M5	6	8	0,18
202122	380	230	35	15	M5	6	8	0,18
202125	600	350	25	18	M8	8	8	0,39



HATCHES

WATERTIGHT AND WALKABLE INSPECTION HATCH

Techni	ical	features

External diameter	200 mm
Hole diameter	170 mm

310356

Watertight anf walkable inspection hatch made of thermoplastic material (ASA) and nylon, ideal for cockpits and walkable areas. The gasket is made of closed cell expanded material that grants a perfect seal.



FAIRLEAD HATCH

Rectangular hatch with safety lock designed as a fairlead for boat and/or RV electrical cables.

Made of UV-resistant ABS with wider outer collar to cover any pre-existing screw holes. Much sturdier than standard round cable fairleads, it features a sliding window for closing the door during connection.

Easy and quick to install.

	External dimensions mm	Internal dimensions mm	Flush mount dimensions mm	Fairleads width mm
310385	151 x 166h	95 x 110h	106 x 121h	32
310386	196 x 164,5h	138 x 110h	148 x 119h	32





CLAMPS AND ACCESSORIES

CLAMPS AND ACCESSORIES



CLAMP CLIP

Technical features

For pipe diameter 22 - 25 mm Universal holders diameter from 22,2 to 34,9 mm

347251

Universal holders made of high resistant nylon with foam stuffing and clamp for handrail. Sold in pair with screws for installation.

Tools



"T" SPARK PLUG SOCKET WITH DOUBLE BALL JOINT

Spark plug socket with double ball joint for use in any conditions, with exhagonal bush and plastic coated grip.

	Socket size mm
749999	16
750000	19
750001	21



PUMP FOR DRIVESHAFT OIL TRANSFER

600426

Hand pump with ring nut that can be screwed directly onto the engine crank case, complete with adapter for both US and European thread and 3 fittings (3/8"- M8 - M10) compatible with any 2- and 4-stroke outboard, Volvo SX, Mercruiser, OMC and OMC Cobra stern drives.

NYLON FILTERS WRENCH

760552

Nylon oil and fuel filter wrench, equipped with connectors and strap for any filter and bowl removal.



WRENCH FOR PROPELLER NUT WITH ADAPTERS

Technical features

For nuts diameter

14/13/17/19/21/22/24/27 mm

750004

Nylon key, to use for screwing and/or unscrewing the propeller's

Supplied with 8 different bushings for use with all types of nuts.

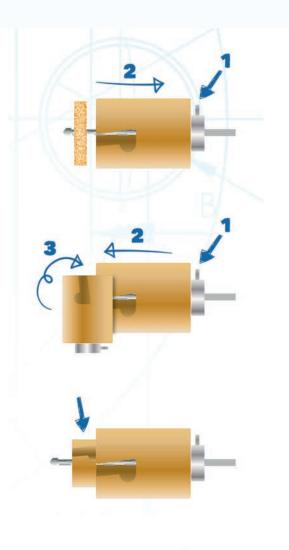
Multifunctional hole saw with carbide teeth with patented click&drill® system



MULTIFUNCTIONAL HOLE SAW WITH CARBIDE TEETH WITH PATENTED **CLICK&DRILL® SYSTEM**

When speed and precision need to make a difference, the ProFit multifunction hole saw stands out in the drilling market, helping the professional get the job done by making precise, burn-free cuts with minimal effort, faster, more efficiently and more accurately. This new line of hole saws is different from all others by featuring the patented Click&Drill® a simple system but ingenious system that greatly simplifies work with hole saws and once you use it, you won't be able to do without it.

Quick dowel removal or quick diameter changes. Difficult jobs like enlarging a hole or extreme angle drilling? Click&Drill® makes it easy.



1. QUICK DOWEL REMOVAL

It used to be that a screwdriver had to be used to lever and remove the dowel with great difficulty. Today, thanks to the ProFit Click&Drill® system, it has become a breeze. Press the button on the adapter, slide the hole saw backwards and remove the dowel from the front. See how much time and hassle you save with Click&Drill®.

2. QUICKLY CHANGE DIAMETERS
A pitstop is done in a snap. With ProFit Click&Drill® change diameters quickly. Just press the stop button to remove the cutter and change it to another diameter. Quick and easy!



Combine two hole saws with different diameters on the same Click&Drill® centering bit and enlarge existing holes effortlessly. The smaller diameter allows centering and thus helps enlarge a hole extremely precisely and easily.



4. DRILLING WITH EXTREME ANGLE

There is no such thing as a difficult cutting angle for Profit Click&Drill®. Slide the hole saw back uncovering the full length of the drill bit and start cutting at the angle you want.





Multifunctional hole saw with carbide teeth with patented click & drill & system

PRO-FIT MULTI PURPOSE WITH PATENTED CLICK&DRILL® SYSTEM

















No more burned hole edges: the Multi Purpose Pro-Fit hole saw quickly removes chips and dust, allowing the saw itself to work. Where any bimetal hole saw breaks, MultiPurpose's carbide teeth continue to work flawlessly. Even up to 500 holes and 5 times faster!

Ideal for any drilling on board: instruments, speakers, switches, inspection plugs, sea sockets, sounder transducers etc.

MULTI PURPOSE HOLE SAW

Technical features	
Use	All types of wood, MDF, GRP, Gelcoat, PVC
Teeth	carbide
Cutting depth	up to 52 mm
Diameters	from 16 mm to 330 mm

	Ø mm		Ø mm		Ø mm		Ø mm
742016	16	742046	46	742074	74	742127	127
742017	17	742048	48	742075	75	742133	133
742019	19	742050	50	742076	76	742138	138
742020	20	742051	51	742077	77	742140	140
742021	21	742052	52	742078	78	742146	146
742022	22	742054	54	742079	79	742152	152
742024	24	742055	55	742080	80	742158	158
742025	25	742056	56	742082	82	742160	160
742027	27	742057	57	742083	83	742165	165
742028	28	742058	58	742084	84	742168	168
742029	29	742059	59	742086	86	742177	177
742030	30	742060	60	742089	89	742185	185
742032	32	742062	62	742092	92	742200	200
742033	33	742063	63	742095	95	742210	210
742035	35	742064	64	742098	98	742225	225
742037	37	742065	65	742102	102	742242	242
742038	38	742066	66	742105	105	742250	250
742040	40	742067	67	742108	108	742270	270
742041	41	742068	68	742111	111	742315	315
742043	43	742070	70	742114	114	742330	330
742044	44	742071	71	742121	121		
742045	45	742073	73	742125	125		

CENTRING DRILL BIT

Hexagonal centering drill bit for Multi purpose hole saws.

	Exhagon mm	Material	Ø hole mm
743101	8	HSS	Multi purpose from 16 to 30
743102	10	HSS	Multi purpose from 32 to 330

743101 743102 743105 743103

CENTRING DRILL BIT

Hexagonal centering bit for Multi purpose and Multi purpose Long hole saws.

	Exhagon mm	Material	Ø hole mm
743101	8	HSS	Multi purpose from 16 to 30
743102	10	HSS	Multi purpose from 32 to 330
743103	10	-	Multi purpose Long from 32 to 152*
743105	12	-	Multi purpose Long from 155 to 232*

^{*} Requires 10 or 12 mm pre-hole.

Multifunctional hole saw with carbide teeth with patented click&drill® system



PRO-FIT MULTI PURPOSE LONG WITH PATENTED CLICK&DRILL® SYSTEM



















Bow thruster installations: no problem for working on thicker materials or at extreme angles.

The ProFit Multi Purpose Long saws drill them in one go.
They saw effortlessly and with extreme precision through solid beams or combination of materials, **up to 152 mm of total thickness**.
And the edge of the hole? Smooth and clean, exactly as it should be.

Technical features	
Use	All types of wood, MDF, GRP, Gelcoat, PVC
Teeth	carbide
Cutting depth	up to 152 mm
Diameters	from 32 mm to 232 mm
	Ø

MULTI PURPOSE LONG HOLE SAW

	Ø
	mm
742111/L	111
742122/L	122
742130/L	130
742140/L	140
742160/L	160
742186/L	186
742232/L	232

CENTRING DRILL BIT

Hexagonal centering drill bit for Multi purpose Long hole saws.

	Exhagon mm	Ø hole mm
743103	10	Multi purpose Long from 32 to 152*
743105	12	Multi purpose Long from 155 to 232*

^{*} Requires 10 or 12 mm pre-hole.

"START 1" SET OF 9 MULTI PURPOSE HOLE SAWS IN CASE

743201

Aluminium case containing a set of 9 MULTI PURPOSE hole saws (diameter: 20, 27, 32, 38, 40, 50, 52, 70, 86 mm) and 2 centering drill bits.

Ideal for installations of fasteners, hose connectors, drain plugs, lifters, deck plates, fuel gauges, deck instruments, rod holders, chain counters, windlasses, table bases etc.



"START 2" SET OF 6 MULTI PURPOSE HOLE SAWS IN CASE

743202

Polypropylene case containing a set of 6 MULTI PURPOSE hole saws (diameter: 80, 89, 95, 114, 125, 140 mm) and 1 centering

Ideal for installations of radios, speakers, hydraulic steering systems, compasses, inspection hatches etc.





743230

ACCESSORIES FOR SAILING

Tool-box



PROFIT SAW BLADE

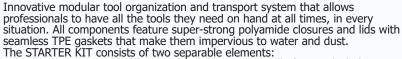
High-quality steel saw blades with 4 cutting angles for precise finishes and fast, perfectly straight cuts. Blades fit all commercially available jigsaws.

Sold in blister packs of 5.

	Blade length mm	Thickness mm	Use
743220	50	4 - 20	complicated curves and contours in wood and PVC
743225	75	6 - 32	wood and PVC with perfect finishes on both sides of the material
743230	100	45 - 60	steel and wood

Tool-Box

MODULAR TOOL HOLDER START KIT WITH WHEELS



- the top part is a tool holder with long aluminum handle for weight balancing during transport, small parts compartment with modular compartments and transparent polycarbonate lid;
- XXL bottom part for bulky tools and power tools;
- XXL wheels with dust-proof rubber layer;
- · Water and dust resistant IP66.

Technical features Upper box dimensions Upper box capacity Lower box dimensions 545 x 270 x 246h mm 22 lt 585 x 460 x 400h mm + handle 365h mm Lower box capacity 50 lt

644811 Modular tool holder start kit with wheels.



PORTABLE STACKABLE ORGANIZER

Portable, stackable organizer, **compatible with START KIT**, equipped with carrying handle and clear polycarbonate lid with TPE seals and polyamide side connectors. Inside features removable trays for organizing small parts and can be attached to the wall with screws or to a mounting plate.

	Model	No. removable trays	Trays dimensions mm	Internal comp.	Dimensions mm	Cap. It
644821	MEDIUM	5	4 of 60 x112 mm 1 of 6 x 240 mm	7	365 x 265 x 77	2,5
644822	LARGE		2 of 115 x 310 mm 2 of 110 x 145 mm 4 of 63 x 113 mm	from 8 to 14	582 x 387 x 131	13,5

BALL BEARING CAM CLEATS

SINGLE LEAD BLOCK

	Ø max line mm	Ø pulley mm	Breaking load kg	Hole-to-hole distance mm	Ø holes fixing mm
189211	5	25	500	24	5
189212	8	25	500	27	5
189213	10	22	500	30	5

SHACKLES AND SNAP HOOKS

ACCESSORIES FOR SAILING



PIVOTING LEAD BLOCK

	Ø max line mm	Ø pulley mm	Breaking load kg	Hole-to-hole distance mm	Ø holes fixing mm
189230	6	22	500	23	4
189231	8	28	620	29	5

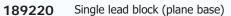




SINGLE LEAD BLOCK (PLANE BASE)

т	ec	hn	ica	I fe	atı	ires
	-		IICG		all	II C3

Line diameter	10 mm
Sheave diameter	45 mm
Breaking load	300 Kg
Hole-to-hole distance	38 - 52 mm
Fixing holes diameter	5 mm





PIVOTING FOOTBLOCK

Technical features

recrimical realures	
Line diameter	12 mm
Sheave diameter	55 mm
Breaking load	1400 Kg
Base dimensions	83 x 42 mm
Hole-to-hole distance	56 - 30 mm
Fixing holes diameter	5 mm

189240 Pivoting footblock.





ACCESSORIES FOR SAILING

SAILGUARD SAIL SAVERS

Technical features

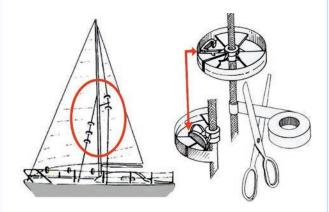
Cordage diameter max 9 mm

201360

White nylon sail savers

You can install them in a few seconds without removing the shrouds.

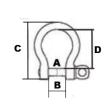
Sold in pairs.



AISI 316 STAINLESS STEEL SHACKLES

AISI 316 STAINLESS STEEL BOW SHACKLE

	A - Ø mm	B mm	C mm	D mm
190104	4	8	25	15
190105	5	10	33	20
190106	6	12	38	24
190108	8	17	53	33
190110	10	22	66	41
190112	12	25	76	47
190114	14	29	90	57
190116	16	33	100	63
190120	20	38	128	77
190122	22	44	141	88
190125	25	50	155	100







SHACKLES AND SNAP HOOKS

GALVANIZED STEEL SHACKLES





	A - Ø mm	B mm	C mm	D mm
190204	4	8	24	15
190205	5	11	32	21
190206	6	12	40	25
190208	8	17	51	32
190210	10	20	66	42
190212	12	25	76	48
190214	14	30	88	54
190216	16	34	102	64
190218	18	37	110	69
190220	20	41	128	77
190222	22	45	141	88
190225	25	50	155	100

C A D

AISI 316 STAINLESS STEEL LONG "D" SHACKLE

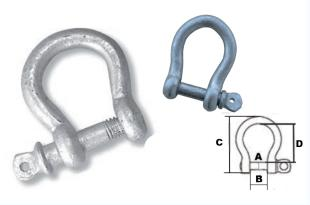
	A - Ø mm	B mm	C mm	D mm
190324	4	8	39	29
190325	5	10	50	38
190326	6	12	60	45
190328	8	15	83	64
190330	10	21	98	74
190332	12	24	120	96

GALVANIZED STEEL SHACKLES



GALVANIZED STEEL SHACKLE

	A - Ø mm	B mm	C mm	D mm
190005	5	10,5	35,5	18,5
190006	6	12,5	38,5	24,5
190008	8	16,5	51	32
190010	9	19	61	39
190012	11	24	78	50
190014	13	26	81	50
190016	16	30	98	62
190018	17	35	108	67
190020	19	37	115	72
190022	21	44,5	136	85,5
190025	24	47,5	156	97
190032	31	61	188	110



GALVANIZED STEEL BOW SHACKLE

	A - Ø mm	B mm	C mm	D mm
190035	5	11	32	19
190036	6	14,5	40	25,5
190038	8	16,5	51,5	33,5
190040	9	16,5	62,5	40
190042	11	26,5	75	48
190044	13	29	84,5	52
190046	15	31,5	100	64,5
190047	19	35,5	115	71
190048	24	48,5	159	100
190049	31	59	199	124

SNAP HOOKS





Technical features

Total length75 mmStrap holder width27 mm

127565 STAINLESS STEEL AISI 316 snap hook for strap with rectangular and swivel eye.

SHACKLES AND SNAP HOOKS

SNAP HOOKS



AISI 316 STAINLESS STEEL SNAP HOOK WITH SWIVEL RING

	Total length mm	Ø eye mm
127585	83	16
127586	90	20
127587	92	25



BRASS SNAP HOOK WITH SWIVEL EYE

Technical features	

Total length 82 mm

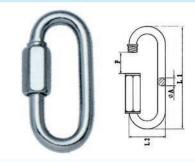
127591 Chrome-plated die-cast brass snap hook with swivel eye.



SNAP HOOK WITH SCREWABLE RING NUT

STAINLESS STEEL AISI 316 snap hook with screw opening.

	Ø mm	Dimensions L1 x L2 x F mm
190603	3,5	36 x 17 x 5
190604	4	40 x 20 x 5,5
190605	5	49 x 23 x 6,5
190606	6	58 x 26 x 7,5
190608	8	75 x 34 x 10,5



SNAP HOOK FOR SAFETY BELTS

Technical features

Length 106 mm Breaking load 2000 Kg

190622 STAINLESS STEEL AISI 316 snap hook with double lock for safety belt.



ALUMINIUM SNAP HOOK WITH EYELET

Anodized aluminium coloured snap hook with chromed eye and ring.

Ø mm	Length mm	10 pcs blue	10 pcs
6	60	190646B	190646R
8	80	-	190648R



NYLON SNAP HOOK WITH SPRING OPENING

Technical features

Total length	56 mm
Total width	35 mm
Internal width	10 mm
Load capacity	70 Kg

190650 STAINLESS STEEL nylon snap hook with spring opening.



NYLON SNAP HOOK WITH DOUBLE SPRING OPENING

Technical features

Total length	70 mm
Total width	35 mm
Internal width	10 mm
Load capacity	70 Kg

190655 STAINLESS STEEL nylon snap hook with double spring opening.





CABLES AND ACCESSORIES

ACCESSORIES FOR S/S CABLES



NYLON SNAP HOOK

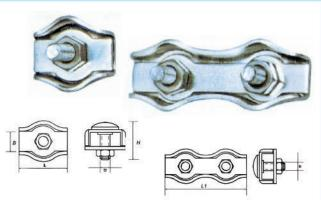
Technical features

Eye diameter 9,25 mm

339118

Strong snap hook made of white-colored nylon. 10 pcs package.

ACCESSORIES FOR S/S CABLES



STAINLESS STEEL CABLE CLAMP

Clamps for naked or plastic-coated cables. They can be easily installed and removed, using simple fixed keys or manual tools.

RAIL CLAMP SINGLE	RAIL CLAMP DOUBLE	Dimensions L x L1 x H x B x D mm	Thread MA	For cable Ø mm
-	190743	18 x 36 x 14 x 6,5	M4	3
190734	190744	20 x 40 x 17 x 8,5	M5	4
190735	190745	25 x 50 x 15 x 11	M5	5
-	190746	30 x 60 x 23 x 13	M6	6
-	190748	36 x 72 x 27 x 18	M8	8

HANDRAILS AND HANDLES



STAINLESS STEEL HANDRAILS

STAINLESS STEEL handrail for boats. **Oval pipe** mirror polished.

	Length mm	Internal height mm	Tube diameter mm
150037	300	35	25 x 20
150038	400	35	25 x 20
150039	500	35	25 x 20
150040	600	35	25 x 20

STAINLESS STEEL BASES AND FITTINGS



"TEE" 90° CONNECTOR WITH EYE FOR SAILING LIFELINE

Technical features

For pipe diameter 22 mm

150368

"Tee" 90° connector with STAINLESS STEEL AISI 316 eye for sailing lifeline mirror polished.



S.STEEL AISI 316 ROUND BASE

Round base for pulpits precision cast, STAINLESS STEEL AISI 316 mirror polished.

	For pipe Ø mm	Inclination	Base dimensions mm
150563	22	90°	66 x 16
150566	25	90°	75 x 16
150573	22	60°	66 x 13
150576	25	60°	80 x 16



S.STEEL AISI 316 RECTANGULAR BASE

Rectangular base for pulpits precision cast, STAINLESS STEEL AISI 316 mirror polished.

	For pipe Ø mm	Inclination	Base dimensions mm
150583	22	90°	78 x 44 x 16
150586	25	90°	78 x 44 x 16
150593	22	60°	78 x 44 x 13
150596	25	60°	78 x 44 x 14

EYE BOLTS AND RINGS

STAINLESS STEEL HANDLES



STAINLESS STEEL AND RUBBER CABLE TIE/HOSE CLAMP

Cable tie or hose clamp made of **STAINLESS STEEL** with rubber coating. Pack of 10 pieces.

Technical Features

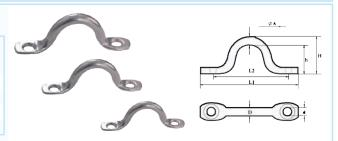
Band width			12 mm
	Ø mm		Ø mm
144704	4	144716	16
144706	6	144720	20
144708	8	144724	24
144710	10	144728	28
144712	12		



STAINLESS STEEL HANDLES

EYE STRAP IN AISI 316 STAINLESS STEEL

10 pcs	5 pcs./blister	D mm	L1 mm	L2 mm	H mm	h mm	d mm
143794	143794B	4	40	32	16	11	3,2
143795	143795B	5	50	40	16	13	4,2
143796	143796B	6	57	44	22	16	5,2
143798	143798B	8	63	47	25	17	5,2



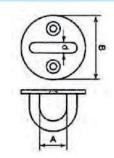
STAINLESS STEEL "U" BOLTS

ROUND PLATE WITH U-BOLT

Round plate with STAINLESS STEEL AISI 316 u-bolt with two holes for fixing.

	Ø ring thread mm	A mm	B mm
191020	5	35	30
191021	6	40	35
191022	8	50	40





ROUND PLATE WITH HOOK

STAINLESS STEEL AISI 316 round plate with hook.

	D mm	A1 mm	A2 mm	H mm	h mm	S mm	d mm	T mm
191066	5	33	19	20	12,5	10	4,2	2,5
191067	6	40	23	26	17,5	13	5,2	2,5
191068	8	50	29	33	22	16	5,2	3



ROUND PLATE WITHU-BOLT AND RING

STAINLESS STEEL AISI 316 round plate with u-bolt, stud and ring.

	D mm	L mm	A mm	H mm	B mm	T mm
191070	5	30	33	19	21	2,5
191071	6	40	40	25,5	25	2,5
191072	8	50	50	32	27	3

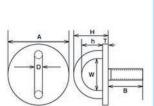


ROUND PLATE WITH U-BOLT

STAINLESS STEEL AISI 316 round plate with u-bolt and stud.

	D	A1	Н	h	W	В	T
	mm	mm	mm	mm	mm	mm	mm
191075	5	33	19	11,5	15	21	2,5
191076	6	40	25,5	17	18	25	2,5
191078	8	50	32	20	22	27	3







HINGES

STAINLESS STEEL EYE BOLTS



RING WITH ROUND PLATE

STAINLESS STEEL AISI 316 ring with round plate with two fixing holes.

	Ø ring thread mm	Ø ring hole mm	A mm	B mm	d mm	D mm
191095	5	30	12	33	5	5
191096	6	40	17	40	6	6
191097	8	50	20	50	8	8

STAINLESS STEEL EYE BOLTS



STAINLESS STEEL AISI 316 EYE BOLT

	Thread MA	Ø eye mm	Screw length mm
190956	6	5	60
190958	8	6	80
190960	10	8	100
190962	12	10	120



STAINLESS STEEL DIN 580 male eye bolt.



	Thread MA	Ø eye mm	Screw length mm
191106	6	6	14
191108	8	8	15
191110	10	10	19
191112	12	12	22
191116	16	16	27
191120	20	20	30
191124	24	24	36

STAINLESS STEEL AISI 316 FEMALE EYE BOLT



	Thread MA	Ø eye mm
191126	6	6
191128	8	8
191130	10	10
191132	12	12
191136	16	16
191140	20	20
191144	24	24

STAINLESS STEEL HINGES



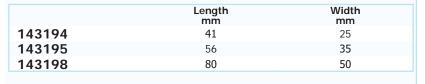




	Length mm	Width mm
143183	31	12
143184	46	13
143186	61	15

90° ANGLE BRACKET S.S. AISI 316

STAINLESS STEEL AISI 316 angle bracket with 6 holes.





HINGES

STAINLESS STEEL HINGES



STAINLESS STEEL HINGE

Technical features	
Length	40 mm
Width	40 mm
Thickness	2 mm
Pin thickness	9,5 mm



143267 STAINLESS STEEL AISI 316 hinge with raised barrel.

STAINLESS STEEL HINGE

Technical features	
Length	40 mm
Width	40 mm
Thickness	2 mm
Pin thickness	9 mm



143268 STAINLESS STEEL AISI 316 hinge with reverse barrel.

STAINLESS STEEL HINGE

Technical features	
Length	76 mm
Width	40 mm
Thickness	2 mm
Pin thickness	9 mm



143278 STAINLESS STEEL AISI 316 hinge with reverse barrel.

STAINLESS STEEL HINGE

Technical features	
Length	38 mm
Width	46 mm
Thickness	2 mm





STAINLESS STEEL HINGE

Technical features	
Length	74 mm
Width	60 mm
Thickness	2 mm
Pin thickness	9 mm

143286 STAINLESS STEEL hinge with raised barrel.



STAINLESS STEEL HINGE

Technical features	
Length	74 mm
Width	75 mm
Thickness	2 mm
Pin thickness	9 mm

143287 STAINLESS STEEL hinge with raised barrel.



STAINLESS STEEL HINGE

Technical features	
Length	67 mm
Width	48 mm
Thickness	2 mm
Pin thickness	9 mm

143338 STAINLESS STEEL AISI 316 oval shaped hinge with raised barrel.





LOCKS - FASTENERS - PADLOCKS

FLUSH MOUNT LATCHES FOR DOORS AND PANEL DOORS



STAINLESS STEEL HINGE

Technical features

Length	150 mm
Width	50 mm
Hole diameter	4,2 mm

143575 STAINLESS STEEL AISI 316 mirror polished hinge.



STAINLESS STEEL HINGE

Technical features

Length	90 mm
Width	30 mm
Thickness	2 mm
Pin thickness	9 mm

143589 STAINLESS STEEL AISI 316 hinge with raised barrel.



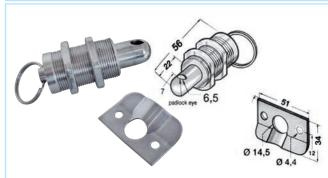
HINGE IN STAINLESS STEEL WITH SCREW COVER

Technical features

Length	65 mm
Width	65 mm
Thickness	2 mm
Pin thickness	10 mm

143690 STAINLESS STEEL AISI 316 round shaped hinge with raised barrel and screws cover.

Flush mount latches for doors and panel doors



SPRING LOCK

Technical features

Length	58 mm
Flush hole	21 mm

260315 STAINLESS STEEL lock with spring push-button and padlock eye.

STAINLESS STEEL LEVER LATCHES



STAINLESS STEEL AISI 316 LATCH

Technical features

Length	85 mm
Width	28 mm

201174 STAINLESS STEEL AISI 316 lever lock with 90° hook and padlock holder.



STAINLESS STEE ANTI-VIBRATION LATCH

Technical features

Closure dimensions	45 x 15 mm
Plate dimensions	35 x 13 mm

201182 STAINLESS STEEL anti-vibration lever latch complete with junction plate.

LIFTING PLATES - HANDLES

PLASTIC LEVER LATCHES



PLASTIC LEVER LATCHES

ANTI-VIBRATION ELASTIC LATCH

Elastic anti-vibration closure for lockers with and without padlock holder. Lock positioning template for proper installation provided.

black	○ white	grey	Model	Dimensions mm
201120	201121	201122	standard	96 x 29
201123	201124	201125	with padlock holder	96 x 29
201130	201131	201132	standard	150 x 36
201133	201134	201135	with padlock holder	150 x 36



FLUSH MOUNT S.STEEL LIFTING PLATES

STAINLESS STEEL AISI 316 LIFTING RING

STAINLESS STEEL AISI 316 lifting handle with spring lock. Item 200746 can be unlocked also from inside.

	Diameter mm	Recessed diameter mm	Total height mm
200745	44	38	35
200746	61	50,5	37



STAINLESS STEEL AISI 316 LIFTING RING

Dimensions 50 x 50 mm Height 18 mm

200761 S

STAINLESS STEEL AISI 316 square lifting plate mirror polished with threaded holes for fixing hidden screws.



STAINLESS STEEL AISI 316 LIFTING RING

Technical features

Diameter 50 mm Height 18 mm

200762

STAINLESS STEEL AISI 316 round lifting plate mirror polished with threaded holes for fixing hidden screws.



STAINLESS STEEL AISI 316 LIFTING RING

Technical features

External diameter 50 mm

200744 STAINLESS STEES AISI 316 round lifting ring.





STAINLESS STEEL A4 SCREWS (AISI 316)

A4 METRIC SCREWS

A4 METRIC **S**CREWS



METRIC SCREW

STAINLESS STEEL A4 fully threaded hex head screw. UNI 5739 - DIN 933.

Ø mm	Length mm	100 pcs.	50 pcs.	25 pcs.	10 pcs
4	10	78933410	-	-	-
4	14	78933414	-	-	-
4	20	78933420	-	-	-
4	25	78933425	-	-	-
4	30	78933430	-	-	-
4	40	78933440	-	-	-
4	50	78933450	-	-	-
5	20	78933520	-	-	-
5	30	78933530	-	-	-
5	40	78933540	-	-	-
5	50	78933550	-	-	-
5	60	-	78933560	-	-
6	20	-	78933620	-	-
6	30	-	78933630	-	-
6	40	-	78933640	-	-
6	50	-	78933650	-	-
6	60	-	78933660	-	-
6	70	-	-	78933670	-
6	80	-	-	78933680	-
6	90	-	-	78933690	-
6	100	-	-	789336100	-
8	12	-	-	78933812	-
8	20	-	-	78933820	-

Ø mm	Length mm	100 pcs.	50 pcs.	25 pcs.	10 pcs
8	30			78933830	-
8	40	-	-	78933840	-
8	50	-	-	78933850	-
8	60	-	-	-	78933860
8	70	-	-	-	78933870
8	80	-	-	-	78933880
8	90	-	-	-	78933890
8	100	-	-	-	789338100
10	20	-	-	789331020	-
10	30	-	-	789331030	-
10	40	-	-	789331040	-
10	50	-	-	789331050	-
10	60	-	-	789331060	-
10	70	-	-	-	789331070
10	80	-	-	-	789331080
10	90	-	-	-	789331090
10	100	-	-	-	7893310100
12	50	-	-	-	789331250
12	60	-	-	-	789331260
12	70	-	-	-	789331270
12	80	-	-	-	789331280
12	100	-	-	-	7893312100
12	120	-	-	-	7893312120

METRIC SCREW

STAINLESS STEEL A4 cylindrical head screw with croass head. UNI 7687 - DIN 7985.







METRIC SCREW

STAINLESS STEEL A4 cross recessed countersunk flat head screw. UNI 7688 - DIN 965.







Ø mm	Length mm	100 pcs.	50 pcs.	25 pcs.
3	14	787985314	-	-
3	20	787985320	-	-
3	25	787985325	-	-
3	30	787985330	-	-
4	14	787985414	-	-
4	20	787985420	-	-
4	30	787985430	-	-
4	40	787985440	-	-
5	14	787985514	-	-
5	20	787985520	-	-
5	30	787985530	-	-
5	40	787985540	-	-
5	50	787985550	-	-
6	20	787985620	-	-
6	30	787985630	-	-
6	40	787985640	-	-
6	50	-	787985650	-
6	60	-	787985660	-
8	30	-	787985830	-
8	40	-	-	787985840

Ø mm	Length mm	100 pcs.	50 pcs.	25 pcs.	10 pcs
3	14	78965314			-
3	20	78965320	-	-	-
3	25	78965325	-	-	-
3	30	78965330	-	-	-
4	10	78965410	-	-	-
4	16	78965416	-	-	-
4	20	78965420	-	-	-
4	30	78965430	-	-	-
4	40	78965440	-	-	-
5	20	-	78965520	-	-
5	30	-	78965530	-	-
5	40	-	78965540	-	-
5	50	-	78965550	-	-
6	20	-	78965620	-	-
6	30	-	78965630	-	-
6	40	-	78965640	-	-
6	50	-	-	78965650	-
6	60	-	-	78965660	-
8	20	-	-	78965820	-
8	30	-	-	-	78965830
8	40	-	-	-	78965840
8	50	-	-	-	78965850
8	60	-	-	-	78965860
8	70	-	-	-	78965870

STAINLESS STEEL A4 SCREWS (AISI 316)

A4 NUT AND WASHER



A4 NUT AND WASHER

NUT

STAINLESS STEEL A4 Hexagonal nut UNI 5588 - DIN 934.







		A
	1	
100		

ocs.	50 pcs.

Ø mm	100 pcs.	50 pcs.
M3	799343	-
M4	799344	-
M5	799345	-
M6	799346	-
M8	-	799348
M10	-	7993410
M12	-	7993412

SELF LOCKING NUT

STAINLESS STEEL A4 self-locking nut. UNI 7474 - DIN 985.







ø mm	50 pcs.
M4	799854
M5	799855
M6	799856
M8	799858
M10	7998510
M12	7998512

CAP NUT

STAINLESS STEEL A4 cap nut. UNI 5721 - DIN 1587.









~	

STAINLESS STEEL A4 wing nut.

WING NUT



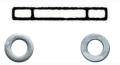


Ø mm	25 pcs.	10 pcs	Ø mm	25 pcs.
M4	7915874	-	M4	793154
M5	7915875	-	M5	793155
M6	7915876	-	M6	793156
M8	7915878	-	M8	793158
M10	-	79158710	M10	-
M12	-	79158712	M12	-

FLAT WASHER FLAT WASHER 3 TIMES BOLT DIAM

Flat washer 3 TIMES BOLT DIAM in STAINLESS STEEL A4. STAINLESS STEEL A4 flat washer. UNI 6592 - DIN 125 A. DIN 9021.













7931510 7931512

Ø mm	100 pcs.	25 pcs.
3	791253	<u>.</u>
4	791254	-
5	791255	-
6	791256	-
8	791258	-
10	-	7912510
12	-	7912512
14	-	7912514
16	-	7912516

internal Ø mm	external Ø mm	100 pcs.	50 pcs.	25 pcs.
3	9	79339	-	-
4	12	793412	-	-
5	15	793515	-	-
6	18	793618	-	-
8	24	-	793824	-
10	30	-	-	7931030
12	36	-	-	7931236

FLAT WASHER 4 TIMES BOLT DIAM

Flat washer 4 TIMES BOLT DIAM in STAINLESS STEEL A4. DIN 9021.







100	

internal Ø mm	external Ø mm	50 pcs.	25 pcs.
3	12	794312	-
4	16	794416	-
5	20	794520	-
6	24	794624	-
8	32	-	794832
10	40	-	7941040
12	48	-	7941248

SPLIT LOCK WASHER

STAINLESS STEEL A4 grower washer. DIN 127 TYPE B.









internal Ø mm	100 pcs.	50 pcs.	25 pcs.
3	791273	-	-
4	791274	-	-
5	791275	-	-
6	791276	-	-
8	791278	-	-
10	7912710	-	-
12	-	7912712	-
14	-	-	7912714
16	-	-	7912716



STAINLESS STEEL A4 SCREWS (AISI 316)

A4 SELF-TAPPING SCREWS

A4 Self-tapping screws

SELF-THREADING SCREW

STAINLESS STEEL A4 cylindrical head cross head self-threading screw. STAINLESS STEEL A4 cross recessed flat countersunk self-threading screw. UNI 6954 - DIN 7981.





Ø mm	Length mm	100 pcs.	Ø mm	Length mm	100 pcs.
2,9	10	7879812910	4,2	45	7879814245
2,9	13	7879812913	4,8	16	7879814816
2,9	19	7879812919	4,8	19	7879814819
3,5	10	7879813510	4,8	25	7879814825
3,5	13	7879813513	4,8	32	7879814832
3,5	16	7879813516	4,8	38	7879814838
3,5	19	7879813519	4,8	45	7879814845
3,5	25	7879813525	4,8	50	7879814850
3,5	32	7879813532	5,5	19	7879815519
3,9	10	7879813910	5,5	25	7879815525
3,9	16	7879813916	5,5	32	7879815532
3,9	19	7879813919	5,5	38	7879815538
3,9	25	7879813925	5,5	45	7879815545
3,9	32	7879813932	5,5	50	7879815550
3,9	38	7879813938	5,5	60	7879815560
4,2	10	7879814210	6,3	19	7879816319
4,2	16	7879814216	6,3	25	7879816325
4,2	19	7879814219	6,3	38	7879816338
4,2	25	7879814225	6,3	50	7879816350
4,2	32	7879814232	6,3	60	7879816360
4.2	38	7879814238	1		

SELF-THREADING SCREW

UNI 6955 - DIN 7982.





Ø mm	Length mm	100 pcs.	Ø mm	Length mm	100 pcs.
2,9	13	7879822913	4,8	16	7879824816
2,9	19	7879822919	4,8	19	7879824819
2,9	22	7879822922	4,8	25	7879824825
3,5	13	7879823513	4,8	32	7879824832
3,5	16	7879823516	4,8	38	7879824838
3,5	19	7879823519	4,8	45	7879824845
3,5	25	7879823525	4,8	50	7879824850
3,5	32	7879823532	5,5	19	7879825519
3,5	38	7879823538	5,5	25	7879825525
3,9	13	7879823913	5,5	32	7879825532
3,9	16	7879823916	5,5	38	7879825538
3,9	19	7879823919	5,5	50	7879825550
3,9	25	7879823925	5,5	60	7879825560
3,9	32	7879823932	6,3	19	7879826319
3,9	38	7879823938	6,3	25	7879826325
4,2	16	7879824216	6,3	32	7879826332
4,2	19	7879824219	6,3	38	7879826338
4,2	25	7879824225	6,3	50	7879826350
4,2	32	7879824232	6,3	60	7879826360
4,2	38	7879824238	6,3	70	7879826370
4,2	45	7879824245			



SELF-THREADING SCREW

STAINLESS STEEL A4 self-threading screw with countersunk flat head with cross-cut cap

UNI 6956 - DIN 7983.

Ø mm	Length mm	100 pcs.	Ø mm	Length mm	100 pcs.	50 pcs.	25 pcs.
2,9	10	7879832910	4,2	25	7879834225	<u>-</u>	<u>-</u>
2,9	13	7879832913	4,2	32	7879834232	-	-
2,9	16	7879832916	4,2	38	7879834238	-	-
2,9	19	7879832919	4,2	45	7879834245	-	-
2,9	22	7879832922	4,8	16	7879834816	-	-
3,5	10	7879833510	4,8	19	7879834819	-	-
3,5	13	7879833513	4,8	25	7879834825	-	-
3,5	19	7879833519	4,8	32	7879834832	-	-
3,5	25	7879833525	4,8	38	7879834838	-	-
3,5	32	7879833532	4,8	50	7879834850	-	-
3,9	10	7879833910	5,5	19	7879835519	-	-
3,9	16	7879833916	5,5	25	7879835525	-	-
3,9	19	7879833919	5,5	32	7879835532	-	-
3,9	22	7879833922	5,5	45	7879835545	-	-
3,9	25	7879833925	5,5	50	7879835550	-	-
3,9	32	7879833932	6,3	22	7879836322	-	-
3,9	38	7879833938	6,3	38	-	7879836338	-
4,2	10	7879834210	6,3	50	-	7879836350	-
4,2	16	7879834216	6,3	60	-	-	7879836360
4,2	19	7879834219	6,3	70	-	-	7879836370

COATINGS - CARPETS

CUSHIONS



CUSHIONS

WATERPROOF CUSHIONS FOR OUTDOOR USE

Set of 2 cushions made of waterproof fabric that keeps the padding dry at all times and allows them to be cleaned easily with a damp cloth. All cushions are WITH INCLUDED PADDING and ARE SOLD IN PAIR.

Technical features

Dimensions 300 x 400 mm 400 x 600 mm

Colour

Aquamarine and white 126090

Blue Navy and white 126094

WATERPROOF CUSHIONS FOR OUTDOOR USE

Set of 2 cushions made of waterproof fabric that keeps the padding dry at all times and allows them to be cleaned easily with a damp cloth. They are considered windproof because they have a top that holds them together, allowing them to be tied to avoid falling overboard with a wind or sea blow. All cushions are WITH INCLUDED PADDING and ARE SOLD IN PAIR.

	Colour	Dimensions mm
126091	Aquamarine and white	400 x 400
126095	Blue Navy	400 x 400



CARPETS

SPONGE MAT

Sponge mat with anti-slip base.

Technical features

Length 600 mm Width 450 mm

503952

Sponge mat with anti-slip base.

Blue colour.



WELCOME ON BOARD MAT

Technical features

Length 750 mm Width 500 mm

503960

Non-slip " WELCOME ON BOARD" soft-loop like fabric mat. Stylish, practical, sturdy and U.V. rays resistant.



REGATTA NON-SLIP MAT

Technical features

Dimensions 750 x 500 mm

503972 High-quality UV-resistant carpet with non-slip base.




SAILOR NON-SLIP MAT

Technical features

Dimensions 750 x 500 mm

503974 High-quality UV-resistant carpet with non-slip base.





RUBBER BANDS AND TIE-DOWN STRAPS

BIMINI TOPS

BIMINI TOPS



BELT STRETCHER FOR BIMINI TOPS

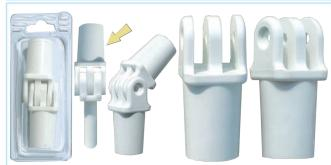
Technical features

Maximum total length 160 cm Minimum total length 76 cm

127099

Pair of belt stretchers for bimini tops complete with adjustable buckle and snap hooks made of STAINLESS STEEL.

Accessories for bimini tops



JOINT

Jointed joint with pipe holder for bimini tops.

hole Ø mm	10 pcs	2 pcs blister
20	127485	127485B
22	127486	127486B



STAINLESS STEEL AISI 316 OPENING JOINT WITH FIXING LEVER AND REMOVABLE PIN

STAINLESS STEEL AISI 316 openable jaw slide with removable pin.

	For pipe Ø mm
127160	22
127165	25
127166	30
127167	32

PLASTIC HOOKS



NYLON SNAP HOOK

Technical features

Eye diameter 9,25 mm

339118

Strong snap hook made of white-colored nylon. 10 pcs package.



NYLON HOOK FOR PIPE

Nylon hook for pipe, ideal for fixing elastic rope

	hose Ø mm	Ø elastic rope mm	pc
339130	20	8	10
339135	25	8	10



HOOK FOR STRAP

Technical features

Strap holder width 25 mm

Acetal resin hook for belt. 339145

10 pcs package.

RUBBER BANDS AND TIE-DOWN STRAPS

FASTENING STRAPS AND ACCESSORIES



SNAP HOOK

Nylon snap hook with self-locking snap fastening system for bungee cords.

	Ø elastic rope mm	pc
339165	5 - 6	10
339168	8	10



SWIVEL SNAP HOOK FOR RIBBON

Acetal resin snap hook with swivel eye for ribbon.

	Strap holder width mm	Total width mm	Total length mm	pc
339173	30	39,79	66,86	10
339174	40	50	67,86	10
339175	50	58,70	68,58	10



SNAP HOOK FOR RIBBON

Acetal resin snap hook for ribbon.

	Strap holder width mm	Total width mm	Total length mm	pc
339183	30	40,31	58,92	10
339184	40	50,06	61,12	10
339185	50	57,89	58,49	10



FASTENING STRAPS AND ACCESSORIES

SNAP BUCKLE WITH SAFETY

Acetal resin plug-in buckle with safety: opening involves a manual action that cannot be done by children.

white	For tape size mm	pieces
333012	25	10
333015	50	10



NYLON BUCKLE

black	O white	For tape size mm	pc
502985	502986	30	10
502990	-	50	10



D RING

Nylon "D" ring.

O white	For tape size mm	pieces
333052	20	10
333053	30	10
333054	40	10
333055	50	10





NETS AND BAGS

HANDRAIL SAFETY NETS



TRIANGULAR RING

Nylon triangular ring.

white	For tape size mm	pieces
333062	20	10
333063	30	10
333064	40	10



BUCKLE FOR BIMINI TOPS AND CUSHIONS

Acetal resin buckle for bimini tops and cushions.

Technical features

For tape size	20 mm
Width	28 mm
Length	32 mm
Thickness	15 mm

black	O white	For tape size mm	Width mm	Length mm	Thickness mm	pieces
502997	502997W	20	26	32	13	10
502998	502999	28	34	53	15	10



BUCKLE FOR BIMINI TOPS AND CUSHIONS

Buckle for bimini tops and cushions made of acetal resin with rivetable flaps.

Technical features

For tape size	20 mm
Width	57 mm
Length	32 mm
Thickness	15 mm

○ white	• black	pieces
503000	503001	10



STAINLESS STEEL LOCKING BUCKLE

Technical features

For tape size 40 mm

503005 Adjustable locking buckle made of STAINLESS STEEL.

HANDRAIL SAFETY NETS



ELASTIC NET OBJECT-HOLDER

Technical features

Length	275 mm
Height	115 mm
Thickness	32 mm

 $\bf 601153$ $\,$ Net objects holder with ABS case and PVC net.

THRUSTERS



PROPELLER FOR BOW THRUSTER

Technical features

Number of propeller blades

Number of properler blades		J
	Propeller	For model
733011	Right	BTQ 110
733012	Right	BTQ 125
733014	Right	BTQ 140
733018	Right	BTQ 185
733018L	Left	BTQ 185
733025	Right	BTQ 250
733025L	Left	BTQ 250

STABILIZING SYSTEMS FOR OUTBOARDS



STABILIZING SYSTEMS FOR OUTBOARDS

STREAMLINED STABILIZING SYSTEM FOR OUTBOARDS

070405

Made of high-strength technological copolymer, these stabilizers have a new hydrodynamic profile for propeller's protection. They make glide much easier, prevent cavitation, promote optimum horizontal seating, make the steering wheel more responsive and reduce fuel consumption. Universal for any **outboard engines** from 40 hp to 250 hp.



FIBERGLASS STEERING CONSOLES

"ALFA" STEERING CONSOLE

"ALFA" steering console made of reinforced fiberglass.

	Width cm	Depth cm	Height cm	
127812	41,5	40	80	console only
127813	41,5	40	117	complete with windshield, stainless steel handrail and hatch



"BRIDGE 1" STEERING CONSOLE

"BRIDGE 1" steering console made of FRP with central locker.

	Width cm	Depth cm	Height cm	
127830	69,5	40	88	console only
127831	69,5	40	117	complete with windshield, stainless steel handrail and hatch





MECHANICAL STEERING SYSTEMS ACCESSORIES



"BRIDGE 2" STEERING CONSOLE

"BRIDGE 2" steering console made of FRP with central locker.

	Width cm	Depth cm	Height cm	
127835	73,5	43	103	console only
127836	73,5	43	132	complete with windshield, stainless steel handrail and hatch

MECHANICAL STEERING SYSTEMS ACCESSORIES



ULTRAFLEX M47 SINGLE CABLE

M47 single cable that can be use with T71FC, T73NRFC steering system through K46 connector (our item 128658).



	Ler	ngth
	ft	m
128606	6	1,83
128607	7	2,13
128621	21	6,40
128622	22	6,71
128623	23	7,01
128625	25	7,62



TIE BAR

Tie bar for twin outboard engines, usable in front-mounted UCI28-OBF cylinder applications.
All parts are made of **STAINLESS STEEL**.

	Model	Engine center distance from - to inches / mm	N° cylinders UC128-OBF	N° engines
129041	A96-29	26" - 29" / 660,40 - 736,60	1	2
129042	A96-34.5	29" - 34.5" / 736,60 - 873,76	1	2
129043	A95-32	26" - 32" / 660,40 - 818,80	2	2
129044	A95-37.5	32" - 37.5" / 818,80 - 952,50	2	2

 ${\bf WWW.GFN.IT}$

HYDRAULIC STEERING SYSTEMS



HYDRAULIC STEERING SYSTEMS

ULTRAFLEX HYDRAULIC STEERING SYSTEM FOR OUTBOARD ENGINES UP TO 175 HP

HYTECH-OBF KIT

Complete HYTECH-OBF kit composed of:

- UP20F pump item 127946
 Front mount hydraulic cylinder item 127948
 2 It hydraulic oil item 439281
 Connectors kit

- versions available:
 Item 127944 does not include flexible hoses and steering wheel. It requires preassembled hoses KIT OB:

see items 128040 - 128052.

- Item 127944/6 includes 2 flexible 6 mt pre-assembled hoses and 2 fittings to mount at the desired lenght, steering wheel not included.
 Art. 127944/9 the kit includes 2 flexible 9 mt pre-assembled hoses and 2
- fittings to mount at the desired lenght, steering wheel not included.

HYTECH-OBF Kit without hoses

HYTECH-OBF Kit with OB/M60 6 mts hose length

HYTECH-OBF Kit with OB/M90 9 mts hose length 127944/9

127944 127944/6

ULTRAFLEX UP20F HYDRAULIC PUMP

Technical Features Mounting Mounting semi-recessed with X64 (code 127954) Displacement/revolution 20 cc - 1.2 cu.in Pistons number Wheel turns 4,7 Maximum steering wheel diameter 508 mm - 20" Weight 3,6 Kg

127946

This pump exceeds all 94/25 CE and ISO 10592 standard requirements. It is interchangeable with the corresponding Hydraflex and Teleflex Seastar.

- Manufactured using the latest technologies with corrosion proof composite housing.
- Built-in lock valve for positive rudder lock.
- Integrated relief valve for over-pressure protection 50 bar -700 PSI calibrated.
- Complete with elbow fittings for 3/8"(9,5 mm) pipe.
- To use with flexible pre-assembled hoses OB KIT: see codes 128040 - 128052.

PUMP MOUNTING KIT

X74 square flange kit for intermediate dashboard mounting of 127947F Ultraflex UP20F pump.

ULTRAFLEX HYDRAULIC CYLINDER

Front mounting cylinder for outboards.

- Split and pinned cylinder mounting rod for easy installation and bushings to prevent friction with engine tilt tube.
- Balanced: the number of turns lock-to-lock is equal port to starboard.
- Requires preassembled flexible hoses KIT OB: our items from 128040 to

Depending on the applications on the outboard engines UC95-OBF cylinder is available in 2 versions (see details on UC95 table)

Technical Features

Max HP	175 HP
Volume	94 cc
Thrust	278 Kg
Maximum speed	48 knots
Internal diameter	30 mm
Stroke	186 mm
Fittings	3/8" (9,5 mm)

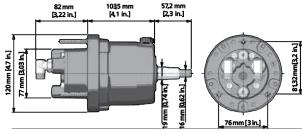
127948

127949

Cylinder model: UC95-OBF/1. Not intended for use with Honda 115-130 HP and Mercury OPTIMAX 75-90-115-125 HP engines. Cylinder model: UC95-OBF/3. Same features as item 127948 but recommended for use with Honda 115-130 HP and Mercury OPTIMAX 75-90-115-125 HP engines.

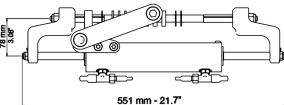


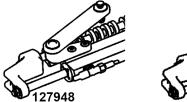

















HYDRAULIC STEERING SYSTEMS

ULTRAFLEX HYDRAULIC STEERING SYSTEM FOR OUTBOARD ENGINES UP TO 175 HP

UC95-OBF CYLINDER APPLICATIONS

Outboard engines up to 175 hp and max boat speed 48 knots.

ATTENTION PLEASE The scheme here below has to be considered as for information and requires an attentive control by the technician. The UC95-OBF cylinder cannot be installed on powerboats.

Engine	Model	Year	Cylinder code
	80-75-90 2-Stroke	1990-2008	127948
	50-75-90 2-Stroke	1990-2007	127948
	75-90-115-125 Optimax 2-Stroke	2004-today	127949
Mercury	125-135-150-175 Optimax 2-Stroke	1999-today	127948
Mariner	100-115-150 EFI 2-Stroke	1999-today	127948
iviai ii iei	40-50-60 EFI 4-Stroke	2004-today	127948
	75-80-90 EFI 4-Stroke	2000-today	127948
	100-115 EFI 4-Stroke	2007-today	127948
	175-V6 4-Stroke	2018-today	127948
	E40-E50-E55-E60 2-Stroke	2004-today	127948 *
	E75-E90 2-Stroke	2004-today	127948 *
Evinrude	E115-E130-E135 2-Stroke V4	1995-today	127948 *
	E130-E135 2-Stroke V4	1995-today	127948 *
	E150-175 2-Stroke V6	1995-today	127948 *
	60-70 2S	1984-2008	127948
	75C-90 2-Stroke	1998-2008	127948 *
	115C-130B-150F 2-Stroke	1990-2008	127948 *
Yamaha	150-175 HPDI VMAX 2-Stroke	2000-2008	127948 *
	F60-F75-F80 EFI 4-Stroke	1999-2007	127948
	F90-F100-F115-F150 EFI 4-Stroke	1999-2007	127948
	F115-F150-F175 L4 4-Stroke	2004-today	127948
	BF75-BF90 4-Stroke	1995-today	127948
	BF80-100	2013-today	127948
	BF115D	1998-2009	127949
Honda	BF115A	2009-today	127948
. 101144	BF130A	1998-2005	127949
	BF135-150 4-Stroke	2005-today	127948
	BF175 4-Stroke	2001-today	127948
	DF70-80-90 4-Stroke	1998-today	127948 *
Suzuki	DF100-115-140 4-Stroke	1998-today	127948
~~~····	DF150-175 4-Stroke	2006-today	127948
	115-120-140 2-Stroke	2004-today	127948 *
	70-90-115 TLDI 4-Stroke	2004-today	127948
Tohatsu	BFT60-75-90 4-Stroke	2015-today	127948
Nissan	BFT80-100-115-150 4-Stroke	2015 today	127948
itiosuii	70-90-115 TLDI 4-Stroke	2004-today	127948
	70-90-115 TEST 1 Stroke	2020-today	127948
	80 Portofino/Tigershark 2-Stroke	1995-today	127948
	150 White Shark 2-Stroke	2001-2007	127948 *
Selva	100EFI Marlin -115 EFI Narwhal	2001-2007	127948
	150EFI Killer Whale 4-Stroke	2001-2007 2000-today	127948
	BJ90-115-140 4-Stroke	2001-2007	127948
	BJ70 4-Stroke	2001-2007	127948 *
Johnson	J90-115 V4 2S	1995-2007	127948 *
	120-112 A4 52	1333-2007	12/340

^{*} NOTE: with Suzuki engines produced from 1998 to 2008 (old model) together with UC95-OBF cylinder, the adapting kit SU code 41954W is required.

^{*}NOTE: The UC95-OBF/2 cylinder allows a wider tilting angle.





### **REUSABLE FITTINGS**

**127996/1** Two reusable fittings featuring turning nut for use with 1/4" hydraulic hose, complete with fitting for 1/4" connector. Suitable for GOTECH hydraulic steering system our code 127941.





#### **CAP FOR STEERING SYSTEM**

128108 Oil deck cap with vent.

### FAIRLEAD RING - SHIFT CABLE RUBBER

**F**AIRLEADS

#### LEVER KIT

128186



#### **BRASS CONNECTOR FOR COPPER PIPES**

Connector male	90° connector male	Connector female	90° connector female	Thread	For pipe Ø mm
-	-	630466	-	1/4"	6
630448	630458	630468	630478	1/4"	8
630450	630460	630470	630480	1/4"	10
-	-	630472	-	3/8"	6
-	-	630474	-	3/8"	8
630451	630461	630475	630481	3/8"	10
630452	630462	-	630482	3/8"	12
630454	-	-	-	1/2"	10
630455	-	-	630483	1/2"	12



#### **BRASS CONNECTOR FOR COPPER PIPES**

Connector "Tee"	90° connector	For pipe Ø mm
630486	630496	6
630488	630497	8
630490	630498	10
630492	630499	12





### **F**AIRLEADS

#### **ROUND FAIRLEAD**

**Technical features** 

External dimensions	130 x 66 mm
Recessed diameter	88 mm
Height	65 mm

310150

Fairlead made of UV-resistant polypropylene with wider outer collar to cover any pre-existing screw holes. Sturdy, easy and quick to install.



#### **BUSHINGS AND SLEEVE FOR CABLE PROTECTION SYSTEMS**

#### **Technical features**

Pipe diameter 50 mm Compatible with corrugated hose our item 310200/201 - 310198/198W

Black bushing with lateral space for fuel hose. 310218 Black color sleeve with side access for fuel hose. 310220



#### TILTING FLANGE

Tilting flange that allows a greater cable flow, preventing damage as it follows the movements of the engine. Compatible with corrugated hose out item 310200/201 - 310198/198W.

#### **Technical features**

Pipe diameter 50 mm

O white black 310222 310223





#### **FUEL FILTERS**

STAINLESS STEEL FUEL DECK PLATES

# STAINLESS STEEL FUEL DECK PLATES



#### STAINLESS STEEL HANDLE

036689

Handle made of STAINLESS STEEL AISI 316 with standard sailboat winch type octagon, ideal for opening boarding deck plates and lockers.

# **PURIFYING FUEL FILTERS**



#### **ENGINE COOLING WATER FILTER**

Motor cooling water filter with transparent screw-on cover and removable filter element.

The filter has a snap-on holder for easy removal.

Also ideal for use with shower drain pumps.

	Ø hose fitting mm - inches	hose Ø mm	Load capacity It/min - GPM	Dimensions mm
297048	12,7 - 1/2" 15,9 - 5/8" 19,1 - 3/4"	13 16 19	23 - 6 35 - 9 51 - 13	Ø 104 x 163h
297049	25,4 - 1" 31,8 - 1 1/4" 38,1 - 1 1/2"	25 <b>32</b> <b>38</b>	91 - 24 143 - 38 200 - 53	Ø 140,5 x 223h



#### **FUEL FILTER**

	FILTER
For inboard engines	Original codes references
OMC	174144
RACOR	S3214

297040

Universal water/fuel filter separator complete with varnished aluminium mounting bracket, ports with hose connectors, seethru bowl and self-venting drain. 10 micron 1" - 12UNF cartridge.

# CARTRIDGE **Technical features**

H mm	A mm	B mm	E mm	D1 mm	D2 mm	D3 mm	Central screw thread
105	245	70	50	93	25	94	25

10 micron 1" - 12UNF replacement cartridge for separating filter 297041

item 297040.

**BOWL** 

Transparent spare bowl complete with drain plug 297023



### **FUEL FILTER FOR DIESEL ENGINES**

#### **FILTER**

297043

Universal water/fuel filter separator complete with varnished aluminium mounting bracket, ports with hose connectors, seethru bowl and self-venting drain. 21 micron 11/16" - 16UNC cartridge.

CART	RIDGE

features						
A mm	B mm	E mm	D1 mm	D2 mm	D3 mm	Central screw thread mm
215	70	50	94	15	93	16
	A mm	A B mm mm	A B E mm mm mm	A B E D1 mm mm mm mm	A B E D1 D2 mm mm mm mm	A B E D1 D2 D3 mm mm mm mm mm

21 micron 11/16" - 16UNC replacement filter for separating filter 297044 item 297043.

**BOWL** 

Spare aluminium bowl with w/o-ring and drain plug. 297045

# **OIL FILTERS**

PURIFYING FUEL FILTERS



#### **FUEL FILTER**

### **FILTER**

297047

Water/fuel separator filter for OMC-8V, Johnson Evinrude BRP and VOLVO engines, complete with painted aluminum support, fittings with 9.5 mm, 3/8" diameter hose connection and 10-micron cartridge.

Ref. Original Code: OMC 502905.
Universal for 2/4-stroke engines.

#### CARTRIDGE

recnnicai	reatures

H mm	A mm	B mm	C mm	E mm	D1 mm	D2 mm	D3 mm	Central screw thread mm
110	156	69	185	47	93	35	94	23,80

296780

Replacement 10-micron cartridge for separator filter code 297047.  $\label{eq:code_prop_separator}$ 






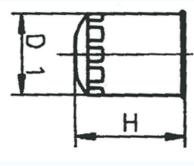
# **OIL FILTERS**

OIL FILTERS

# **O**IL FILTERS

# OIL FILTERS SCREW-TYPE FOR OUTBOARD ENGINES








			-			
	EV	INRUDE - JOHNSON				
	Original codes references	HP	D1	D2	D3	Н
296700	434839	10 - 15	<b>mm</b> 65	mm 3/4" - 16	<b>mm</b> 62	<b>mm</b> 60
296703	778885 - 5031441	25 - 30 - 40 - 50 - 60 - 70	65	3/4" - 16	62	50
296715	778888 - 5035703	200 - 225	65	3/4" - 16	62	90
270713	7,0000 5055705		00	3/1 10	02	30
		HONDA	D1	D2	D3	Н
	Original codes references	HP	mm	mm	mm	mm
296720	15400-PFB-004 / 15400-PFB-014 15400-ZW4-003 / 15400-PFB-007	8 - 9,9 - 20 - 25 - 30 - 35 - 40 - 45 - 50	68	M20 x 1,5	63	71
296721	15400-PFB-007	BF25, BF30, BF40 and BF50	66	M20 x 1,5	48	72
296723	15400-FM1-F03 15400-POH-305PE / 15400-POH-305 15400-ZJI-004 / 15400-PLM-A01PE	75 to 225	84	M20 x 1,5	63	84
296726	15400-RBA-FO1	80 to 130	68	M20 x 1,5	61	87
		MERCURY				
	Original codes references	HP	D1 mm	D2 mm	D3 mm	H mm
296720	35-822626Q03	8 - 9,9 - 15 - 20	68	M20 x 1,5	63	71
296740	· ·	3 25 - 30 - 40 - 45 - 50 - 60 - 75 - 80 - 90 - 115	65	M20 x 1,5	60	60
296748	35-822626Q15 / 35-822626T7	EFI 4ST 225	79	3/4" - 16	72	78
296745	35-877761Q01 / 35-877761K01	80-100-115	90	M22 x 1,5	64	82
296750	35-877767K01 - 35-877767Q01	VERADO 4 CYL. (135 - 150 - 175 - 200)	72	M24 x 1,5	69	99
296751	35-877769Q01 - 35-877769K01	VERADO 6 CYL. (225 - 250 - 275 - 300 - 350)	72	M24 x 1,5	69	114
		NISSAN				
	Original ander references	HP	D1	D2	D3	Н
	Original codes references	9.9A - 9.9B - 9.9B2 - 9.9C - 15A - 15B - 15B2	mm	mm	mm	mm
296721	3R0076150M	- 15C - 18B - 18B2 - 20C - 25A - 25B - 30A - 30B	66	M20 x 1,5	48	72
		SELVA				
	Original codes references	HP	D1 mm	D2 mm	D3 mm	H mm
296740	-	25 - 40 - 60 - 80 - 90 - 115	65	M20 x 1,5	60	60
296720	5GH-13440-00	9,9 to 115	68	M20 x 1,5	63	71
		CUZUKI				
		SUZUKI	D1	Da	Da	
	Original codes references	HP	D1 mm	D2 mm	D3 mm	H mm
296703	16510 - 87300	25 - 30 - 40 - 50 - 60 - 70	65	3/4" - 16	60	62
296715	16510 - 93J00	150 - 175 - 200 - 225 - 250	68	3/4" - 16	62	91
		YAMAHA				
	Original codes references	HP	D1 mm	D2 mm	D3 mm	H mm
296720	5GH-13440-00	9,5 - 15 - 25 - 30 - 40 - 60 - 75 - 90 - 100 -	68	M20 x 1,5	63	71
296721	5GH-13440-70-00	115 F115, F75, F90 and LF115	66	M20 x 1,5	48	72
296729	3FV-13440-00 / 3FV-13440-30	F15, F25, F40, F50, F80 F100 and T50 (from 1995 to 2000)	66	M20 x 1,5	51	73
296739	5GH-13440-20-00 / 5GH-13440-60-00	9,9 - 100	65	M20 x 1,5	61	65
296748	69J-13440-00	150 - 200 - 225 - 250	79	3/4" - 16	72	78
296726	N 26-13440-00	225 - 250 - 300	72	M20 x 1,5	64	87
		TOHATSU		, -		
			D1	D2	D3	Н
	Original codes references	HP	mm	mm	mm	mm
296740	3R007-6150M	8 - 9 - 30	65	M20 x 1,5	60	60

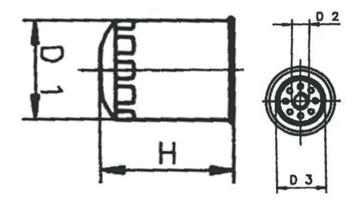
# **FUEL TANKS - PUMPS FOR FUEL AND OIL TRANSFER**

FUEL LEVEL GUAGES AND SENDERS



### SCREWABLE OIL FILTERS FOR INBOARD AND OUTBOARD ENGINES





	Mi	ERCRUISER				
	Original codes references	НР	D1 mm	D2 mm	D3 mm	H mm
296795	14957 / 35-802885 / 35-866340Q03 / 35- 866340K01	120 > 262 - 3.0 L - LX 3.7 - LX 320 EFI – 340 – 450 – 4.3 L LX LXH – 5.0 L, 5.7 L - LX 350 454 496 MAG 502 EFI MAG MPI – 7.41 L LX 811 - 8.2 L - MX 6.2 L	95	13/16" - 16	87	95

# FUEL LEVEL GUAGES AND SENDERS

### **MECHANICAL LEVEL SENDER**

Mechanical vertical level sender for tanks with 5-hole bezel.

	Height mm	Suitable for tanks items
300206	190	-
300207	220	300143 - 300144 - 300145
300208	265	300134 - 300135 - 300136 300147 - 300148 - 300149
300209	285	300154 - 300155 - 300156
300210	370	300161 - 300162 - 300163 300178 - 300179



# **F**UEL CONNECTORS

# **CONNECTOR FOR MERCURY - MARINER ENGINES**

	FEMALE CONNECTOR
	Туре
300371	Female connector MERCURY-MARINER suitable both fuel lines engine side and for fuel lines YAMAHA tank side.
300382	Female connector MERCURY-MARINER for fuel lines engine side double air-tight Silver model.
300447	Female connector for MERCURY-MARINER fuel lines.
300378	Female connector MERCURY for fuel line engine side - old type.
300381	Female connector MERCURY-MARINER for fuel lines engine side.
300383	Female connector MERCURY-MARINER for fuel line tank side.
300384	Female connector MERCURY-MARINER for fuel line tank side double air-tight Silver model.
300440	MERCURY female connector tank side for hoses 5/16" 10 mm.
300445	Female connector MERCURY. Tank side (latest models).
	MALE CONNECTOR

	MALE CONNECTOR
	Туре
300376	Male connector MERCURY-MARINER tank side.
300380	Male connector MERCURY - MARINER for fuel line tank side.
300385	Male connector MERCURY-MARINER with valve for engines.
300430	Male connector MERCURY-MARINER "T" shaped to connect one tank with two engines and viceversa.
300446	Threaded male connector MERCURY tank side.
300444	Threaded male connector MERCURY tank side (latest models).





### SPARE PARTS

ELECTRIC PUMP FOR DIESEL FUEL TRANSFER AND REFUELLING

### **E**LECTRIC PUMP FOR DIESEL FUEL TRANSFER AND REFUELLING



#### **BATTERY-POWERED FUEL AND LIQUID TRANSFER PUMP**

This pump has been developed to make refuelling and transferring fuel and liquids easier. Available in two versions: with AA battery power and with lithium battery.

Fitted with a sensor that automatically stops it when the tank is filled. Can be used for transferring (non-drinking) water, petrol, diesel, antifreeze, light oil,

	Battery	Volts	Max flow rate GPM - I/min	Max head m
599900	4 AA batteries (not included)	3	2.4 - 9	1,5
599901	lithium battery (included)	3,7	3.2 - 12	2,5



#### 12 V OIL CHANGE KIT

#### **Technical features**

Voltage	12 Volt
Consumption	2 Amp
Fuse	5 Amp
Load capacity	1.5 GPM – 5,6 l/min
Battery cable length	2 m
Suction hose length	2,4 m
Weight	1,69 Kg

#### 600422

This system is able to efficiently and autonomously suck in motor oil, inboard and outboard oil directly from yachts, boats, campers, gardening machines etc. Equipped with a hightemperature resistant pump that can quickly and safely replace exhausted engine oil in a simple and cost-effective manner. The kit is composed of:
•Self-priming pump up to 1.5 m, can run dry, with thermal

- overload protection
- Battery terminals and on-off switch to make the pumping process quick and easy
- High-temperature resistant 14-liter portable bucket, fully assembled and secured to prevent wobbling and spilling, easy to empty and transport.
- Vent hole to prevent the barrel from expanding and being unable to pump oil
- Drain nozzle for easy pouring.

### Accessories and spare parts for tanks

#### 2-WAY MALE/FEMALE VALVE



2-way male/female brass valve with 1/4" NPT thread. 297071

EXHAUST SYSTEMS FOR INBOARD ENGINES



# **E**XHAUST SYSTEMS FOR INBOARD ENGINES

#### S.STEEL AISI 316 EXHAUST PIPE

**STAINLESS STEEL AISI 316** exhaust pipe with rubber check valve. Threaded internal holes for fixing with hidden screws.

	Diameter bezel mm	Length total mm	For exhaust hoses diameter mm
290013	75	100	40
290014	80	100	45
290015	85	100	50
290016	94	100	60
290017	110	115	75
290018	123	140	90
290019	140	150	100



# AMITA 3 ALUMINIUM PROPELLERS- 4

#### **SOLAS AMITA 3 BLADES ALUMINIUM PROPELLERS - T5 GROUP**

DIAMETER - PITCH	7,80 X 6	7,80 X 7	7,80 X 8	7,80 X 9	CODE			
PROPELLERS CODE	711286	711287	711288	711289	MULTI-FIT KIT			
JOHNSON - EVINRUDE	4 and 6 (4S) from 20	4 and 6 (4S) from 2011						
MERCURY	4hp,5hp,6hp (4T fro	4hp,5hp,6hp (4T from 2011 onwards)						
TOHATSU	5 (2S) 4, 5 and 6 (4S)				NO KIT			

#### SOLAS AMITA 3 BLADES ALUMINIUM PROPELLERS - MA GROUP

DIAMETER - PITCH	9,25 X 8	9,25 X 9	9,25 X 10	9,25 X 11	CODE
PROPELLERS CODE	724018	724019	724020	724021	MULTI-FIT KIT
MERCURY	6, 8, 9.9, 10, 15 (2S) 9.9, 15 (4S up to 20)				NO KIT

#### SOLAS AMITA 3 BLADES ALUMINIUM PROPELLERS - Y8 GROUP

DIAMETER - PITCH PROPELLERS CODE	8,50 X 7 723997	8,50 X 8 723998	8,50 X 9 723999	CODE MULTI-FIT KIT			
YAMAHA	6, 8 (2S - 4S) 9.9 (from 2008 4S)						
SELVA	8 RAY (4S), 9.9 PIKE (4S from 2008)						
PARSUN	F-6BML, F-8BML, F-9.8 BML						

### SOLAS AMITA 3 BLADES ALUMINIUM PROPELLERS - OA GROUP

DIAMETER - PITCH	9,25 X 7	9,25 X 8	9,25 X 9	9,25 X 10	9,25 X 11	9,25 X 12	
PROPELLERS CODE	711427	711428	711429	711430	711431	711432	MULTI-FIT KIT
JOHNSON - EVINRUDE	9.9 and 15 ( 9.9~15 (4S						NO KIT

#### **SOLAS AMITA 3 BLADES ALUMINIUM PROPELLERS - T8 GROUP**

DIAMETER - PITCH	8,50 X 7	8,50 X 8	8,50 X 9	CODE			
PROPELLERS CODE	724003	724004	724005	MULTI-FIT KIT			
JOHNSON - EVINDURE	10R4, 10RL4, (9.8 hp 4ST fr	10R4, 10RL4, (9.8 hp 4ST from 2011)					
MERCURY	8 and 9.9 (4ST) from 2007	8 and 9.9 (4ST) from 2007					
TOHATSU	6, 8, 9,8 (2ST) 8 and 9.8 (4ST)						

#### SOLAS AMITA 3 BLADES ALUMINIUM PROPELLERS - YA GROUP

DIAMETER - PITCH	9,25 X 7	9,25 X 8	9,25 X 9	9,25 X 10	9,25 X 11	9,25 X 12	CODE	
PROPELLERS CODE	724007	724008	724009	724010	724011	724012	MULTI-FIT KIT	
YAMAHA		9.9, 15 (2 STROKE) 9.9 (4S up to 2007), 15, 20 (4S)						
HONDA		9.9A, 15A, 8D, 10D, 15D, 20D						
SELVA	9.9 (up to 2007) 15, 20 (WAHOO 4S)						NO KIT	
PARSUN	F-9.9 FWL, F	NO KIT						



AMITA 3 ALUMINIUM PROPELLERS- 4

#### SOLAS AMITA 3 BLADES ALUMINIUM PROPELLERS - SA GROUP

DIAMETER - PITCH PROPELLERS CODE	9,25 X 8 724028	9,25 X 9 724029	9,25 X 10 724030	9,25 X 11 724031	9,25 X 12 724032	CODE MULTI-FIT KIT		
JOHNSON - EVINRUDE	9.9, 15 (4S fron	9.9, 15 (4S from 2002 to 2007)						
SUZUKI	DT9.9, 15 (2S - 4S) DF8A, DF9A, DF9.9A, DF15A, DF20A (4S)							

#### SOLAS AMITA 3 BLADES ALUMINIUM PROPELLERS - TA GROUP

DIAMETER - PITCH	9,25 X 8	9,25 X 9	9,25 X 10	9,25 X 11	9,25 X 12	CODE		
PROPELLERS CODE	724038	724039	724040	724041	724042	MULTI-FIT KIT		
TOHATSU		9.9, 15, 18 (2S - 4S)						
MERCURY	9.9 BIG FOOT (4S from 2007 until today) 15, 20 (4S from 2007 until today)							
JOHNSON -EVINRUDE								

#### SOLAS AMITA 3 BLADES ALUMINIUM PROPELLERS - MB GROUP

DIAMETER - PITCH	10,50 X 11	10,30 X 12	10,10 X 13	10 X 14	CODE	
PROPELLERS CODE	724111	724112	724113	724114	MULTI-FIT KIT	
MERCURY 20, 25 (2S) 9.9, 15 BIG FOOT, 25 (4S up to 2006)						

### SOLAS AMITA 3 BLADES ALUMINIUM PROPELLERS - YB GROUP

DIAMETER - PITCH	9,90 X 9	9,90 X 10	9,90 X 11	9,90 X 12	9,90 X 13	CODE
PROPELLERS CODE	724209	724210	724211	724212	724213	MULTI-FIT KIT
YAMAHA	20 (2S), MARIN 25(2S - 4S)	20 (2S), MARINER 30 (2S) 25(2S - 4S)				
SELVA	25 (4S MORAY	NO KIT				
PARSUN	F-20 BMS/BML,	F-25 BMS/BML				NO KIT

### **SOLAS AMITA 3 BLADES ALUMINIUM PROPELLERS - TB GROUP**

DIAMETER - PITCH	9,90 X 10	9,90 X 11	9,90 X 12	9,90 X 13	CODE
PROPELLERS CODE	724310	724311	724312	724313	MULTI-FIT KIT
HONDA	25, 30				NO KIT
TOHATSU	25, 30 (2S - 4S) MAXI (2S)				NO KIT
MERCURY	25, 30 (4S from 2007	)			NO KIT

### SOLAS AMITA 3 BLADES ALUMINIUM PROPELLERS - SB GROUP

DIAMETER - PITCH	10,50 X 11	10,30 X 12	10,10 X 13	10 X 14	CODE		
PROPELLERS CODE	724411	724412	724413	724414	MULTI-FIT KIT		
JOHNSON - EVINRUDE	25, 30 (4S)	25, 30 (4S)					
SUZUKI	20, 25, 30 (2S) - 25	20, 25, 30 (2S) - 25 - 30 (4S)					

### SOLAS AMITA 3 BLADES ALUMINIUM PROPELLERS - OB GROUP

DIAMETER - PITCH	10,50 X 11	10,30 X 12	10,10 X 13	10 X 14	CODE	
PROPELLERS CODE	724421	724422	724423	724424	MULTI-FIT KIT	
JOHNSON - EVINRUDE		20, 25, 30 and 35 (2S) 25, 30 EVINRUDE E-TEC				
SELVA	ANTIBES 20 XS, ANT	ANTIBES 20 XS, ANTIBES 25/30, MAIORCA 35				

### **MULTI-FIT KIT**

Engine Brand	Model	Tooth spline	Group	CODE MULTI-FIT KIT
MERCURY	UMC-KIT	13	YC	722501
WERCORT	UMD-KIT	15	YD	722502
MERCURY - MERCRUISER	UME-KIT	15	YE	722503
TOHATSU	UTC-KIT	13	YC	722508
TURATSU	TD-RBKT	15	YE	722509
HONDA - TOHATSU (Honda production)	UHD-KT	15	YD	722515
HONDA - TORATSO (HORICA PRODUCTION)	UHE-KT	15	YE	722516

AMITA 3 ALUMINIUM PROPELLERS- 4



#### SOLAS AMITA 3 BLADES ALUMINIUM PROPELLERS - YC GROUP

DIAMETER - PITCH	12,10 X 9	11,80 X 10	11,60 X 11	11,40 X 12	11,10 X 13	11,10 X 14	11 X 15	11 X 17	CODE MULTI- FIT
PROPELLERS CODE	724509	724510	724511	724512	724513	724514	724515	724517	KIT
YAMAHA			.), TOP 700 (2 (4 Cyl. 4S), 50						NO KIT
MERCURY	40, 50, 60 30, 40, 50								722501
JOHNSON - EVINRUDE	40, 50, 60	(4S)							NO KIT
SUZUKI	40, 50, 55 40, 50, 60	, 60, 65 (2S) (4S)							NO KIT
HONDA	40, 50, 60 BF40A, BF40D, BF50D							NO KIT	
SELVA	MANTA40, BARRACUDA 40/50, 40 EFI (4S), ARUANA 747cc, 40/60 EFI (4S), DORADO 996 cc							NO KIT	
TOHATSU	40, 50, 60 (2S - 4S), CORSA (2S) - MERCURY 40XR (2S), BFT60							722508	
PARSUN	T35, T40								NO KIT

#### SOLAS AMITA 3 BLADES ALUMINIUM PROPELLERS - OC GROUP

DIAMETER - PITCH	12,50 X 13	12,50 X 14	12,25 X 15	CODE
PROPELLERS CODE	724523	724524	724525	MULTI-FIT KIT
JONHSON - EVINRUDE	40, 50, 60 (2S), 737			NO KIT
SELVA	MADEIRA 40/50, S. TROPEZ	40/60		NO KIT

### SOLAS AMITA 3 BLADES ALUMINIUM PROPELLERS - YC PLUS GROUP

DIAMETER - PITCH	11,80 X 11	11,60 X 12	11,60 X 13	11,60 X 14	11,40 X 15	CODE
PROPELLERS CODE	724541	724542	724543	724544	724545	MULTI-FIT KIT
YAMAHA	40D, 50, 60 (4 (	Cyl 4S)				NO KIT
SUZUKI	40, 50, 60 (4S)					NO KIT
HONDA	BF40, BF50, BF	60				NO KIT
EVINRUDE	40, 50, 60 (4S)					NO KIT
MERCURY	40, 50, 60 (4S)					722501
TOHATSU	40, 50, 60 (4S)					722508
TORATSU	BFT60 (Honda )	NO KIT				
SELVA	40/60 EFI (4S), DORADO, ARUANA					NO KIT
PARSUN	T35, T40					NO KIT

#### SOLAS AMITA 3 BLADES ALUMINIUM PROPELLERS - YD GROUP

DIAMETER - PITCH	14 x 11	13,75 X 13	13,50 X 14	13,50 X 15	13,25 X 17	13 X 19	13 X 21	CODE MULTI-FIT
PROPELLERS CODE	724711	724713	724714	724715	724717	724719	724721	KIT
YAMAHA			0, 100, 115, 1 0, 115, 130 (4					NO KIT
MERCURY	F40EFI PR	O NEW, 40 BI	IG FOOT, 75,	80, 90, 100, 1	15, 125 (2S -	4S)		722502
SUZUKI	NO STICK	<b>′</b>						NO KIT
HONDA	75, 90, 80	new, 100 new	w, 115 (up to	2009), 130				722515
SELVA	40/60 EFI	MURENA, 80	/100 EFI MAR	LIN, 115 NAR	WHAL, 115 E	FI TARPON		NO KIT
TOHATSU	70 (from '99 to 2002), 75, 90, 115, 120, 140 (up to 2002) BFT 75, 90, 115 (from 2003) use KIT TD-RBKT our code <b>722509</b> BFT75, BFT 90, BFT 115 (Honda production) use KIT UHD-KT our code <b>722515</b>					NO KIT		
PARSUN	T75, T85,		` '	,				NO KIT

#### SOLAS AMITA 3 BLADES ALUMINIUM PROPELLERS - YD GROUP "K" TYPE

DIAMETER - PITCH	13,50 X 13	13,40 X 15	13,20 X 17	13,10 X 19	CODE
PROPELLERS CODE	724643	724645	724647	724649	MULTI-FIT KIT
YAMAHA	60, 70, 75, 90, 100, 40G, 70, 80, 90, 100				NO KIT

### SOLAS AMITA 3 BLADES ALUMINIUM PROPELLERS - OD GROUP

DIAMETER - PITCH	13,75 X 13	13,50 X 15	13,25 X 17	13 X 19	CODE	
PROPELLERS CODE	724813	724815	724817	724819	MULTI-FIT KIT	
JOHNSON - EVINRUDE		70, 75, 90, 100, 115, 120, 140 (2S) 40, 50, 60, 75, 90, 115 (EVINRUDE E-TEC)				
SUZUKI	75, 90, 100, 115, 14 60, 70 (4S old mode	NO KIT				
SELVA	TENERIFE 70, BEST	800, PORTOFINO 70/80	, MONTECARLO 90/100		NO KIT	



AMITA 3 ALUMINIUM PROPELLERS- 4

#### SOLAS AMITA 3 BLADES ALUMINIUM PROPELLERS - S14 GROUP

DIAMETER - PITCH PROPELLERS CODE	13,87 X 17 724827	13,87 X 19 724829	13,87 X 21 724831	CODE MULTI-FIT KIT		
SUZUKI	70 from 2012, 80, 90, 100,	70 from 2012, 80, 90, 100, 115 and 140 (4 S)				
JOHNSON - EVINRUDE	90,115,140 (4 S)			NO KIT		

#### SOLAS AMITA 3 BLADES ALUMINIUM PROPELLERS - YE GROUP

DIAMETER PITCH	15 X 15 15 X 15L	14,80 X 17 14,80 X 17L	14,50 X 19 14,50 X 19L	14,30 X 21 14,30 X 21L	14,20 X 23 14,20 X 23L	CODE	
RIGHT PROPELLER CODE	724915	724917	724919	724921	724923	MULTI-FIT KIT	
LEFT PROPELLER CODE	724915L	724917L	724919L	724921L	-	KH	
YAMAHA		150, 175, 200, 225, 250, 300V6 (2S - 4S) STERN DRIVE 3.0 - 4.7L					
MERCURY	135, 150, 175,	722503					
MERCRUISER	ALPHA BRAVO,	722503					
HONDA	115 (from 2010	115 (from 2010), 135, 150, 175, 200, 225					
SUZUKI	150, 175, 200, 225, 250					722516	
SELVA	150 EFI KILLER WHALE, 200 EFI BLUE WHALE, 200/225 EFI GREY / FIN WHALE					NO KIT	
TOHATSU	BFT 150, 200, 2	225, 250 (Honda pr	oduction)			722516	

L= LEFT PROPELLER

#### SOLAS AMITA 3 BLADES ALUMINIUM PROPELLERS - YE PLUS GROUP

DIAMETER - PITCH	15,50 X 17	15,30 X 19	15,30 X 21	CODE		
PROPELLERS CODE	724927	724929	724931	MULTI-FIT KIT		
YAMAHA	150, 175, 200, 225, 250 and Stern Drive 3.0 ~ 4.7 L	NO KIT				
SUZUKI	150, 175, 200, 225 and 250	NO KIT				
HONDA	BF250	BF250				
JOHNSON - EVINRUDE	150, 175, 200, 225 and 250	150, 175, 200, 225 and 250 (4S)				
MERCURY	135, 150, 175, 200, 225, 25	722503				
MERCRUISER	ALPHA ONE, BRAVO ONE	722503				
SELVA	150 EFI KILLER WHALE, 200	)/225 EFI GREY / FIN WHALE, 2	50 EFI BLUE WHALE (4S)	NO KIT		

#### SOLAS AMITA 3 BLADES ALUMINIUM PROPELLERS - VE PLUS GROUP

DIAMETER - PITCH	15,50 X 17	15,30 X 19	15,30 X 21	CODE
RIGHT PROPELLER CODE	724627	724629	724631	MULTI-FIT
LEFT PROPELLER CODE	724627L	724629L	724631L	KIT
VOLVO PENTA	VOLVO PENTA SX			NO KIT
OMC	KING COBRA			NO KIT

1994 ONWARDS, WITH 19-TOOTH SPLINE.

### SOLAS AMITA 3 BLADES ALUMINIUM PROPELLERS - VE GROUP

DIAMETER - PITCH	14,80 X 17	14,50 X 19	14,30 X 21	CODE
RIGHT PROPELLER CODE	724617	724619	724621	MULTI-FIT
LEFT PROPELLER CODE	724617L	724619L	724621L	KIT
VOLVO PENTA	VOLVO PENTA SX			NO KIT
OMC	KING COBRA			NO KIT

#### SOLAS AMITA 3 BLADES ALUMINIUM PROPELLERS - VA GROUP

DIAMETER - PITCH	14,80 X 17	14,50 X 19	14,30 X 21	CODE
RIGHT PROPELLER CODE	724737	724739	724741	MULTI-FIT
LEFT PROPELLER CODE	724737L	724739L	724741L	KIT
VOLVO PENTA	VOLVO PENTA SP (Single Pro	p)		NO KIT

#### SOLAS AMITA 3 BLADES ALUMINIUM PROPELLERS - VA GROUP

DIAMETER - PITCH	15,50 X 17	15,30 X 19	15,30 X 21	CODE		
RIGHT PROPELLER CODE	724747	724749	724751	MULTI-FIT		
LEFT PROPELLER CODE	724747L	724749L	724751L	KIT		
VOLVO PENTA	OLVO PENTA SP (Single Prop	OLVO PENTA SP (Single Prop) with transmissions 270, 280, 290				

### **ANODES**

AMITA 3 ALUMINIUM PROPELLERS- 4



# **AMITA 3 ALUMINIUM PROPELLERS- 4**

# SOLAS AMITA 4 BLADES ALUMINIUM PROPELLERS - YA GROUP

DIAMETER - PITCH	9,25 X 7	9,25 X 8	9,25 X 9	9,25 X 10	9,25 X 11	CODE
PROPELLERS CODE	725007	725008	725009	725010	725011	MULTI-FIT KIT
YAMAHA	9.9, 15 (2 STRC 9.9 (4S up to 20 15, 20 (4S)	NO KIT				
HONDA	9.9A, 15A, 8D, 10D, 15D, 20D					NO KIT
SELVA	9.9 (up to 20072007), 15, 20 (WAHOO 4S)					NO KIT
PARSUN	F9.9FWL, F15BML					NO KIT

### SOLAS AMITA 4 BLADES ALUMINIUM PROPELLERS - YC GROUP

DIAMETER - PITCH	11,80 X 9	11,40 X 10	11,10 X 11	10,80 X 12	10,50 X 13	10,50 X 14	
PROPELLERS CODE	725109	725110	725111	725112	725113	725114	MULTI-FIT KIT
YAMAHA		40, 50, 55, TOP 700 (2S), 30B, 40F (3 Cyl. 4S) 40D, 50, 60 (4 Cyl. 4S)					
SUZUKI	40, 50, 55, 6	40, 50, 55, 60, 65 (2S), 40, 50, 60 (4S)					NO KIT
HONDA	BF40, BF50,	BF40, BF50, BF60, BFT60 (TOHATSU production)					NO KIT
JOHNSON - EVINRUDE	40, 50, 60 (4S)					NO KIT	
MERCURY	40, 50, 60 (2S) 30, 40, 50, 60 (4S)					722501	
TOHATSU	40, 50, 60 (2S - 4S) CORSA (2S) and MERCURY 40XR (2S)					722508	
	BFT60 (Honda production)					NO KIT	
SELVA	MANTA 40, BARRACUDA 40 - 50, DORADO 996 cc 40/60 EFI (4S), ARUANA, 747 cc					NO KIT	
PARSUN	T35 - T40						NO KIT

### SOLAS AMITA 4 BLADES ALUMINIUM PROPELLERS - YD PLUS - S14 GROUP

DIAMETER PITCH	13,75 X 15	13,75 X 17	13,75 X 19	13,75 X 21	CODE MULTI-FIT
PROPELLERS CODE	724725	724727	724729	724731	KIT
SUZUKI	70 from 2012 80, 90, 100, 115, 14	NO KIT			
JOHNSON - EVINRUDE	90, 115, 140 (4S)				NO KIT

### SOLAS AMITA 4 BLADES ALUMINIUM PROPELLERS - YE GROUP

DIAMETER - PITCH	14,75 X 15 14,75 X 15L	14,50X 17 14,50 X 17L	14,25 X 19 14,25 X 19L	14,00 X 21 14,00 X 21L	14,00 X 23 14,00 X 23L	CODE	
RIGHT PROPELLER CODE	725615	725617	725619	725621	725623	MULTI-FIT KIT	
LEFT PROPELLER CODE	725615L	725617L	725619L	725621L	-	KH	
YAMAHA		150, 175, 200, 225, 250, 300 V6 (2S and 4S) Stern Drive 3.0, 4,7 L					
MERCURY	135, 150, 175,	135, 150, 175, 200, 225, 250, 300 (2S and 4S)					
MERCRUISER	ALPHA ONE, BR	AVO ONE				722503	
HONDA	115 (from 2010	), 135, 150, 175, 2	00, 225, BF250			722516	
SELVA	150 EFI KILLER WHALE, 200 EFI GREY WHALE, 225 EFI FIN WHALE 250 EFI BLUE WHALE					NO KIT	
TOHATSU	BFT150, BFT200, BFT225, BFT250					722516	
SUZUKI	150, 175, 200,	225, 250				NO KIT	

L= LEFT PROPELLER

### SOLAS AMITA 4 BLADES ALUMINIUM PROPELLERS - YD GROUP

DIAMETER - PITCH PROPELLERS CODE	13,25 X 13 725313	13 X 15 725315	12,80 X 17 725317	12,50 X 19 725319	12,50 X 21 725321	CODE MULTI-FIT KIT
YAMAHA	60, 70, 75, 90, 40G, 70, 80, 90	NO KIT				
MERCURY	40 BIG FOOT, F	40 BIG FOOT, F40EFI PRO, 75, 80, 90, 100, 115, 125 (2S-4S)				
HONDA	75, 90, 80 NEW	, 100 NEW, 115 (up	to 2009), 130			722515
SELVA	40/60 EFI MURI	40/60 EFI MURENA, 80/100 EFI MARLIN, 115 NARWHAL, 115 EFI TARPON				
	75, 90, 115, 120	NO KIT				
TOHATSU	75, 90, 115, 120	INO KI I				
	BFT75, BFT90,	722515				



ANODES FOR HONDA ENGINES

### Anodes for Honda engines

### ANODES KIT FOR HONDA BF40 - 50 - OB-MOTOR

Anodes kit for Honda BF 40 - 50 - OB-MOTOR engines. The kit is composed Anodes kit for Honda BF 75 - 90 - 115 engines. The kit is composed of 4 of 4 anodes.



#### **ANODES KIT FOR HONDA BF75-90-115**

anodes.



Aluminium Zinc 682815 682815A

Zinc **Aluminium** 682808 682808A

#### **ANODES KIT FOR HONDA BF35 - 225**

Anodes kit for Honda BF 35 - 235 engines. The kit is composed of 6 anodes.



Zinc **Aluminium** 682820 682820A

# **A**NODES FOR **V**OLVO ENGINES

#### ANODES KIT FOR VOLVO PENTA

Anode kit for Volvo Penta 4-blade engines with folding foot. The kit is composed of 3 anodes.



Zinc **Aluminium** 684696 684696A

# **ANODES KIT FOR VOLVO PENTA 290**

Anode kit for Volvo Penta 290 engines. The kit is composed of 4 anodes.



Zinc **Aluminium** 684736 684736A

# ANODES KIT FOR VOLVO SX-A/DPS

Anode kit for Volvo SX-A/DPS engines. The kit is composed of 2 anodes.



Zinc Aluminium 684733 684733A

# ANODES KIT FOR VOLVO PENTA 290 DP

Anodes kit for Volvo Penta 290 DP engines. The kit is composed of 4 anodes.



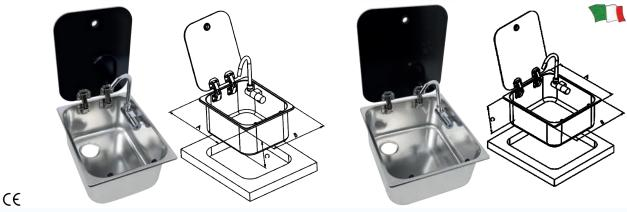
Aluminium Zinc 684739A 684739

RECTANGULAR S/S SINKS



# RECTANGULAR S/S SINKS

### **BUILT-IN SINK WITH GLASS COVER AND TAP**



Built-in sink made of **STAINLESS STEEL** mirror-polished with glass lid and cold water tap. Sink drain outlet complete with stopper not included (optional).

	SINK		
	Dimensions A x B mm	Depth C mm	Flush mount dimensions mm
240060	322 x 261	150	310 x 248
240062	352 x 322	150	342 x 310

TAP

**242940** Single tap with foldable spout for sink item 240060 and 240062.

DRAIN OUTLET

240080 Straight sink drain complete with cap.240081 90° drain for sink complete with cap.

# **G**AS HOBS WITH STAINLESS STEEL SINK

#### **GLASS HOB WITH RECTANGULAR SINK**



Gas hob combination of 8 mm. tempered black glass with rectangular sink made of **STAINLESS STEEL** mirror polished placed on the right side. Tap, pot holder and drain with plug not included (optional).

			SINK - HOB			
	N. burners	Burners	Burners power Watt	Dimensions A x B mm	Depth C mm	Flush mount dimensions mm
240091	1	1 Semi-rapid	1800	550 x 300	150	520 x 280
240092	2	1 Semi-rapid 1 Auxiliary	1800 + 1000	765 x 300	150	735 x 280

### COLUMN KIT FOR PAN-HOLDER

 Suitable for our hob top

 240181
 240091

 240182
 240092

#### DRAIN OUTLET

240080 Straight sink drain complete with cap.240081 90° drain for sink complete with cap.



Gas hobs with stainless steel sink



### **GLASS HOB WITH ROUND SINK**

Combination 2-burner gas hob unit made of 8-mm black tempered glass with round sink made of **STAINLESS STEEL** polished mirror placed on the right side.

Tap, pot holder and drain with plug not included (optional).

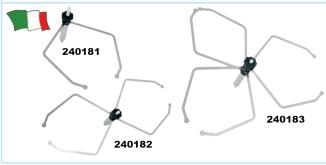
			SINK	- HOB			
	N. burners	Burners	Burners power Watt	Dimensions A x B mm	Depth C mm	Sink depth mm	Flush mount dimensions mm
240094	1	1 Semi-rapid 1 Auxiliary	1800 + 1000	600 x 420	65	180	590 x 400

# COLUMN KIT FOR PAN-HOLDER

Suitable for our hob top 240182 240094

# **DRAIN OUTLET**

240080 Straight sink drain complete with cap. 240081 90° drain for sink complete with cap.



### STAINLESS STEEL PAN-HOLDER

Adjustable pan holder in **STAINLESS STEEL**.

	Model
240181	single
240182	double
240183	triple

FLUSH MOUNT STAINLESS STEEL PROPANE HOBS



# FLUSH MOUNT STAINLESS STEEL PROPANE HOBS

### **BUILT-IN STAINLESS STEEL HOB**



Built-in gas hob made of **STAINLESS STEEL** equipped with safety thermocouple.

			HOB			
	N. burners	Burners	Burners power Watt	Dimensions A x B mm	Depth C mm	Flush mount dimensions mm
240135	1	1 Semi-rapid	1800	263 x 323	69	245 x 305
240136	2	1 Semi-rapid 1 Auxiliary	1800 + 1000	353 x 323	69	330 x 305

### COLUMN KIT FOR PAN-HOLDER

 240181
 Suitable for our hob top

 240182
 240135

 240136
 240136

# **HOB WITH GLASS LID**



Built-in gas hob made of **STAINLESS STEEL** with 8 mm tempered glass lid and safety thermocouple.

### HOB

	N. burners	Burners	Burners power Watt	Dimensions A x B mm	Depth C mm	Flush mount dimensions mm
240145	1	1 Semi-rapid	1800	357 x 250	119	338 x 238
240146	2	1 Semi-rapid 1 Auxiliary	1800 + 1000	530 x 326	119	505 x 305

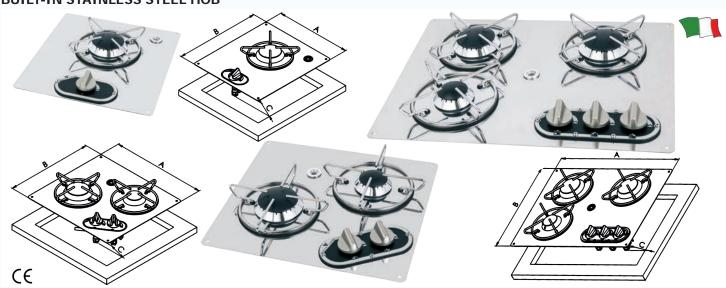
### COLUMN KIT FOR PAN-HOLDER

	Suitable for our hob top
240181	240145
240182	240146



FLUSH MOUNT STAINLESS STEEL PROPANE HOBS

### **BUILT-IN STAINLESS STEEL HOB**



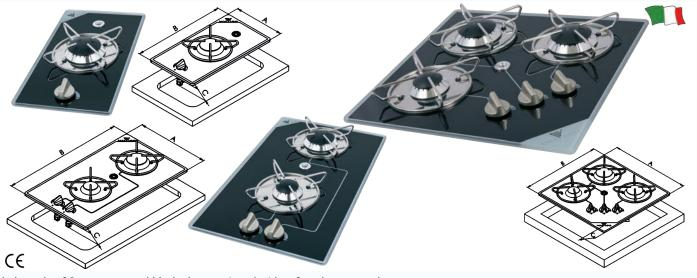
Built-in gas hob made of STAINLESS STEEL equipped with safety thermocouple.

			HOB			
	N. burners	Burners	Burners power Watt	Dimensions A x B mm	Depth C mm	Flush mount dimensions mm
240151	1	1 Semi-rapid	1800	320 x 285	65	300 x 265
240152	2	1 Semi-rapid 1 Auxiliary	1800 + 1000	350 x 320	65	330 x 300
240153	3	2 Semi-Rapid 1 Auxiliary	2 x 1800 + 1000	380 x 360	65	450 x 340

# COLUMN KIT FOR PAN-HOLDER

	Suitable for our hob top
240181	240151
240182	240152
240183	240153

### **BUILT-IN GLASS HOB**



Gas hob made of 8 mm tempered black glass equipped with safety thermocouple.

			HOB			
	N. burners	Burners	Burners power Watt	Dimensions A x B mm	Depth C mm	Flush mount dimensions mm
240161	1	1 Semi-rapid	1800	365 x 195	65	345 x 175
240162	2	1 Semi-rapid 1 Auxiliary	1800 + 1000	500 x 300	65	480 x 280
240163	3	2 Semi-Rapid 1 Auxiliary	2 x 1800 + 1000	504 x 410	65	484 x 390

# COLUMN KIT FOR PAN-HOLDER

	Suitable for our hob top
240181	240161
240182	240162
240183	240163

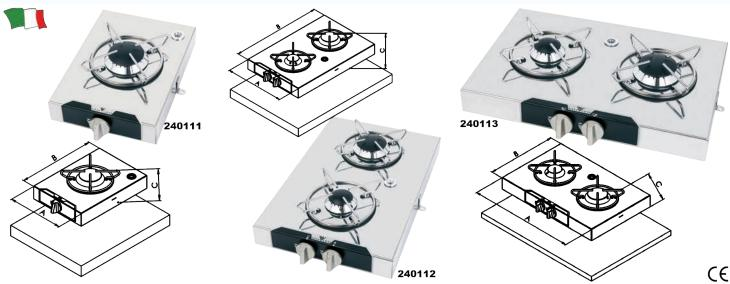
# **MARINE CONDITIONERS**

PROPANE HOBS WITH S/S BRACKETS



# PROPANE HOBS WITH S/S BRACKETS

# STAINLESS STEEL GAS STOVE



Gas stove made of STAINLESS STEEL for countertop use provided with safety thermocouple.

			HOB			
	N. burners	Burners	Burners power Watt	Knobs	Dimensions A x B mm	Depth C mm
240111	1	1 Semi-rapid	1800	Short side	210 x 290	95
240112	2	1 Semi-rapid 1 Auxiliary	1800 + 1000	Short side	440 x 290	95
240113	2	1 Semi-rapid 1 Auxiliary	1800 + 1000	Long side	440 x 290	95

# COLUMN KIT FOR PAN-HOLDER

	Suitable for our hob
240181	240111
240182	240112 - 240113



### MARINE CONDITIONERS

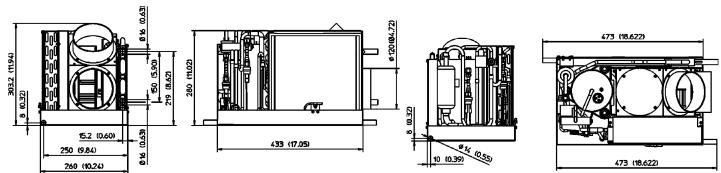
VELAIR MARINE CONDITIONERS

# **VELAIR** MARINE CONDITIONERS

#### **VELAIR COMPACT 7 ON-OFF**







# SUPER COMPACT ON-OFF AIR CONDITIONING UNIT

Compact 7, made with stainless steel tray and fan body, is a super-compact air conditioning unit that can be installed on all types of vessels where space is minimal: in only 43 cm in length and 26 cm in width, it develops 7000 BTU/h with the possibility of having up to three air outlets. Functioning with heat pump cycle reversal to heat the room in winter and air conditioning it in summer. Supplied as standard with 2 premounted air outlets, diameter 100 mm and the following accessories:

AIR-CONDITIONING UNITS

Aluminum return grid NOVA-R 250 x 150 Centrifugal pump 15 l/min (4.0 GPM) w/thread 3/4"

SEAWATER CIRCUIT

No. 2 3/4" 16mm hose nozzles 1/2" through-hull kit

5 m reinforced transparent hose Ø int. 6 mm 10 mt insulated flexible hose  $\emptyset$  int. mm 100 No. 2 lockable round grids w/fittings mm 100

# AIR DIFFUSION

- Extremely compact size and light weight unit
  High efficiency, low noise brushless fan
  New wall mounted touch display included
  WiFi connectivity for remote control

- Easy to install.

#### We can supply further optional accessories on demand.

#### Technical features

reclinical reatures	
Cooling capacity	7000 BTU/h
Voltage	230 Volt – 50 Hz
Current consumption (in cold)	3 Amp
Consumption at full power	0,66 Kw
Protection class	10 Amp
Flange diameter	2 x 100 mm
Dimensions W x H x D	433 x 280 x 260 mm
Weight	23 Kg


642400 VELAIR Compact 7 ON-OFF air conditioner complete with accessories.

#### MARINE CONDITIONERS

VELAIR MARINE CONDITIONERS







#### VARIABLE SPEED DRIVE (VSD) AIR CONDITIONING UNITS

The Compact i10 VDS Smart air conditioner offers the ultimate in technology, its compressor varies its speed so that it continuously adapts to the room and set temperature, so as to maintain constant comfort with minimal power consumption. **Heat pump reverse cycle operation to heat** the room in winter and air conditioning it in summer.

- Heat pump hot cycle
  Twin Rotary compressor with brushless DC motor and inverter for continuous control of speed and power output (Variable Speed Drive)
- Nearly zeró compressor noise and vibration
- Fan with Constant Flow technology
- Wall mounted control panel
- Control via WIFI APP
- Operation with reduced power generators
   Maximum energy efficiency: reduced overall power consumption (-40%) with no current peaks at startup.

Comes with the following accessories:

AIR-CONDITIONING UNITS	Aluminum return grid NOVA-R 250 x 150		
	Centrifugal pump 25 l/min (5.5 GPM) w/thread 3/4"		
SEAWATER CIRCUIT	No. 2 3/4" 16mm hose nozzles		
SLAWATER CIRCUIT	3/4" through-hull kit		
	5 m reinforced transparent hose Ø int. 20 mm		
	10 mt insulated flexible hose Ø int. mm 100		
AIR DIFFUSION	No. 2 aluminium grids 250x100		
	Diverter Y mm 100IN - 100/100 OUT		
	no. 2 plenum boxes mm 250x100 w/fittings mm.100		

# We can supply further optional accessories on demand.

Technical features	
Cooling capacity	10000 BTU/h
Voltage	230 V – 50/60 Hz
Current consumption (in cold)	2,9 Amp
Consumption at full power	0,64 Kw
Protection class	10 Amp
Max airflow	400 m3/h
Flange diameter	1 x 100 mm – 1 x Ø 3,9 mm
Dimensions W x H x D	571 x 320 x 323 mm
Weight	25 Kg

642410 VELAIR Compact i10 VSD SMART air conditioner complete with accessories.



### **ICE - BOXES - REFRIGERATORS**

ICE-BOXES





# **IGLOO MARINE ULTRA 25 ICE BOX**

	ICE-BOX
Technical fea	itures
Capacity	23 lt
Length	520 mm
Width	270 mm
Height	330 mm
Weight	3 Kg
643025	New U.Vresistant icebox with high-efficiency thermal insulation

CUSHION

and odor-resistant plastic interior. Ideal for storing food, fish or as a live bait tank. Sturdy construction also allows use as a seat.

**643170** Igloo cushion Marine Ultra 25 (optional).



### **IGLOO MARINE ULTRA 54 ICE BOX**

	ICE DOX
Technical features	
Capacity	51 lt
Length	650 mm
Width	370 mm
Height	420 mm
Weight	4,8 Kg

**ICE-BOX** 

643054 New U.V.-resistant icebox with high-efficiency thermal insulation and odor-resistant plastic interior. Ideal for storing food, fish or as a live bait tank. Sturdy construction also allows use as a seat.

Equipped with drain plug, carrying handles, reinforced hinges and STAINLESS STEEL lock.

CUSHION

643172 Igloo cushion Marine Ultra 54 (optional).



#### **IGLOO LATITUDE MARINE ULTRA 70 ICEBOX**

ICE-DUX	
Technical features	
Capacity	66 lt
Length	760 mm
Width	420 mm
Height	410 mm
Weight	6,2 Kg

TCE DOV

643070

New U.V.-resistant icebox with high-efficiency thermal insulation and odor-resistant plastic interior. Ideal for storing food, fish or as a live bait tank. Sturdy construction also allows use as a seat. Equipped with drain plug, carrying handles, reinforced hinges and STAINLESS STEEL lock.

**CUSHION** 

**643173** Igloo cushion Latitude Marine Ultra 70 (optional).



#### **IGLOO LATITUDE MARINE ULTRA 100 ICEBOX**

Technical features	
Capacity	94 lt
Length	880 mm
Width	430 mm
Height	470 mm
Weight	9,1 Kg

**ICE-BOX** 

643100

New U.V.-resistant icebox with high-efficiency thermal insulation and odor-resistant plastic interior. Ideal for storing food, fish or as a live bait tank. Sturdy construction also allows use as a seat. Equipped with drain plug, carrying handles, reinforced hinges and **STAINLESS STEEL** lock.

**CUSHION** 

**643176** Igloo cushion Latitude Marine Ultra 100 (optional).

#### **ICE - BOXES - REFRIGERATORS**

 $I_{\text{SOTHERM FREEZERS AND REFRIGERATORS}}$ 



#### UNIVERSAL SPARE PARTS KIT FOR IGLOO ICEBOXES

Universal spare parts kit for IGLOO iceboxes includes: 4 hinges, 2 locking hooks, 2 drain caps, 24 S.S. screws. 643154



#### **ICE BOXES FIXING KIT**

Universal fixing kit for iceboxes consisting of 4 plastic angles and two elastic cables with **STAINLESS STEEL** rings. 643180



# **ISOTHERM F**REEZERS AND REFRIGERATORS

#### FRAME FOR FLUSH MOUNT FOR ISOTHERM CRUISE **CLASSIC SERIES REFRIGERATORS**

Finishing frame for flush mount installing of ISOTHERM refrigerators CRUISE CLASSIČ line. Black colour.

	For refrigerator model	N. sides	
642843	CRUISE CR42/V - CR49/V	3	
642856	CRUISE CR65/V	3	
642861	CRUISE CR85/V	2	
642886	CRUISE CR130/EN - CR90/V	3	



# DOMETIC "COOLFREEZE" COMPRESSOR REFRIGERATOR/FREEZER

### DOMETIC CFF45 REFRIGERATOR/FREEZER

Technical Features	
Internal capacity	approx 44 liters
Weight	18,60 kg approx
External dimensions	715 x 398 x 475h mm
Voltage	12 / 24 Volt DC -100/240 Volts AC
Working temperatures	From +20 °C to -18 °C adjustable by electronic thermostat with temperature visualization from digital display
Energy efficiency class	C
Annual power consumption	48 kW/h
Certifications	CE, TÜV/GS, E4

642495

Dometic CFF 45 portable compressor refrigerator/freezer. The double-hinged lid, opening on both sides, makes it easy to access food and drinks.

Note: In order to avoid damage to the product, do not connect it

to AC and DC power at the same time.





#### **BOILERS**

DOMETIC "COOLMATIC CRX" COMPRESSOR REFRIGERATOR/FREEZER

# **DOMETIC "COOLMATIC CRX"** COMPRESSOR REFRIGERATOR/FREEZER



# **DOMETIC CoolMatic CRX-140 REFRIGERATOR**

Tech	nnica	l Fea	tures

Internal capacity

Voltage

Average power consumption

Average power consumption with more than +25°C room temperature

130 lts (including 11 lts freezer compartment)

12/24 Volt

65 Watts approx

1,9 Ah/h

External dimensions 525 x 620 x 815h mm Weight 30 kg

REFRIGERATOR

642615 Dometic CoolMatic CRX-140 refrigerator.

Frame available as accessory.

FRAME (OPTIONAL)

Standard installation Flush-mount installation 642617 642618

 $\epsilon$ 

#### **DOMETIC CoolMatic CRD-50 REFRIGERATOR**



**Technical Features** 

Internal capacity

38,5 lt (6 lt freezer compartment included)

Voltage

12/24 Volt

Average power consumption

40 Watt approx

Average power consumption with more than +25°C room temperature

1,5 Ah/h

External dimensions

380 x 500 x 534h mm 17 kg

Weight REFRIGERATOR

642535

Dometic CoolMatic CRD-50 drawer refrigerator.

Frame available as accessory.

FRAME (OPTIONAL)

Standard installation 642552

Flush-mount installation

642553



 $\epsilon$ 

#### **DOMETIC CoolMatic CRX-65D REFRIGERATOR**



Internal capacity 57 lt (7 lt freezer compartment included)
Voltage 12/24 Volt
Average power consumption 45 Watt approx

Average power consumption with more than +25°C room temperature

External dimensions

1,14 Ah/h 545 x 448 x 525h mm

Weight

20 kg



642546

Dometic CoolMatic CRX-65D drawer refrigerator.

Frame available as accessory.

FRAME (OPTIONAL)

Standard installation

Flush-mount installation

642567

642568

CE

# **WATER TANKS**

NAUTIC BOILERS



# **N**AUTIC BOILERS

# **HEATING ELEMENT RESISTANCE**

Spare heating element heater compatible with all Quick 220V boilers.

	Watt	Voltage Volts
240895	500	220
240896	800	220
240898	1200	220




# RIGID PLASTIC WATER TANKS

### **EPDM GASKETS FOR FEMALE THREAD**

EPDM flat gasket suitable for **FEMALE** thread.

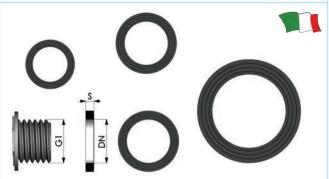
	Internal thread G (inch - mm)	Internal diameter D mm	Thickness S mm
249090	1/4" - 11,4	5,5	2,5
249091	3/8" - 14,9	7,5	2,5
249093	1/2" - 18,6	10,5	2,5
249094	3/4" - 24,1	15,5	2,5
249095	1" - 30,2	21	2,5
249096	1" 1/4 - 39,8	26,5	2,5
249097	1" 1/2 - 44,8	32,4	2,5
249098	2" - 56,6	42,6	2,5



### **EPDM GASKETS FOR MALE THREAD**

EPDM flat gasket suitable for MALE thread.

	External thread G1 (inch - mm)	Internal diameter DN mm	Thickness S mm
249124	1/2" - 20,9	21	3,5
249125	3/4" - 26,4	26,5	3,5
249126	1" - 33,2	33,3	3,5
249127	1" 1/4 - 41,9	42	4,5
249128	1" 1/2 - 47,8	47,9	4,5
249129	2" - 59,6	59,7	4,5



#### **NBR O-RING**

NBR O-Ring suitable for MALE thread.

	External thread G1 (inch - mm)	Internal diameter DN mm	Thickness S mm
249154	1/2" - 20,9	17,96	2,62
249155	3/4" - 26,4	23,47	2,62
249156	1" - 33,2	29,82	2,62
249157	1" 1/4 - 41,9	37,69	3,53
249158	1" 1/2 - 47,8	44,04	3,53
249159	2" - 59,6	55,56	3,53



# O-RING BOX

Technical features

Hardness 70 Shore

750655

Box with assortment of 407 o-ring nitrile gaskets with different diameters (from 1/8" to 2").






#### **TOILETS**

SHOWERS AND ACCESSORIES

# SHOWERS AND ACCESSORIES



### SHOWER BOX KIT

243307

Outdoor shower box kit complete with taps, two-function shower and 1.5 m PVC hose.

Made of impact and UV-resistant ABS. Includes lock with key.



#### JABSCO BILGE DRAIN AND SHOWER PUMP

Robust diaphragm pump suitable for bilge, shower and sink applications with multi-positionable head.

#### **Technical features**

Load capacity	16 lt/min
Priming	3 m
Hose diameter	19 and 25 mm
Dimensions	277 x 150 x 111h mm

	Voltage Volts	Consumption Amp
600122	12	8
600124	24	2,5

# **E**LECTRIC TOILETS



#### LAGUNA ELECTRIC TOILET

New design electric toilet, compact with internal dimensions of a standard toilet. Bowl made of high quality ceramic and "Soft Close" lid. All the metallic parts and the screws are made of **STAINLESS STEEL** and the base is in shock-proof material. Fitted for mounting both on and under the deck. Equipped with a special self priming pump up to 1,50 mt (vertical) that allows the drainage up to 3,5 mt of height. Remote control included.

# **Technical features**

Width	340 mm
Depth	405 mm
Height	410 mm
Height in open position	720 mm

	Volts	Amp
601017	12	24
601018	24	12

#### SPARE PART

601019

Gaskets kit and spare valves for electric toilet item n. 601017 -601018.

# **Accessories for toilets**



#### **GASKET FOR TOILET**

Spare gasket for WC.

Toilet type
manual
(our items 601000 and 601001)
electric
(our items 601012 - 601022 and 601034)

### **TOILETS**

ACCESSORIES FOR TOILETS



#### SPARE PARTS SET FOR EVOLUTION KIT

Spare gasket, valve and impeller set for Evolution WC conversion kit (item no. 601047 and 601048). 601049



#### HINGES KIT FOR SOFT CLOSE TOILET SEATS

601060

Hinges kit complete with pins for SOFT CLOSE seats of "MATROMARINE" toilets (our items no. 601000 - 010 - 011 - 017

- 018).



#### SPARE TOILET SEAT

Spare seat for toilet item no. 601000 - 601001 - 601012 - 601022 - 601034.

Seat "Soft Close" plastic white lacquered wood 601032 601031



#### **SPARE PARTS FOR TOILETS**

Spare parts for toilets codes 601000 - 601001 - 601012 - 601022 - 601034.

601033 Plastic toilet base. Ceramic bowl for toilet. 601036



#### **SPARE TOILET PUMP**

601030 Spare hand pump for toilet item no. 601000 - 601001 - 601012 -

601022 - 601034.



### SPARE PARTS FOR TOILETS

601039 Non return valve that can be used on manual toilets our codes

601000 and 601001.

Gaskets kit and spare valves for manual toilet item n. 601000-601040

601001 up to 1998. Gaskets kit and spare valves for manual toilet item n. 601000-601040/1

601001 from 1999.

Gasket with spare valve for WC item 601000-601001. 601041





### **WASTE WATER TANKS**

RIGID TANKS FOR WASTE WATERS



#### **INLET CONNECTION**

**601043/1** Inlet connection for electric toilet. Suitable for hose diam. 20 mm



#### **EVOLUTION KIT FOR WC**

Conversion kit from manual to electric toilet, more silent than commercially available electric toilets and better performance. Kit includes base with 360° swivel flush fitting, pump, electric motor, control

panel, check valve and fittings.

The kit is compatible with the following toilet brands:

- Motomarine
- Jabsco
- TMC
- Raritan
- RM69
- Johnson Pump
- Lalizas
- ThetFord.

	Volts
601047	12
601048	24

#### SPARE PART

601049

Gaskets kit and spare valves for kit Evolution for WC conversion suitable for our items 601047 and 601048.

#### RIGID TANKS FOR WASTE WATERS



#### **SELF-PRIMING WASTE PUMP**

Robust self-priming diaphragm pump ejects solids, particularly efficient for emptying waste water tanks. Works both horizontally and vertically.

#### **Technical features**

Load capacity	19 l/min
Priming	3 m
Hose fitting diameter	38 mm
Dimensions	277 x 150 x 111h mm

	Volts	Amp
250500	12	8
250501	24	2,5



#### **WASTE WATER PUMP**

New pump designed for different uses:

• for waste water (complete with 90° connectors)

• for household waste waters (complete with straight connectors)

• bilge pump (complete with straight connectors).

It can be used also in waste water tank for unloading operations of the same. The pump's body can rotate at 360° and can run dry without damage. Without impeller, it includes a NBR diaphragm for the maximum noiselessness. Equipped with double non return valve (one for each side) Equipped with double non return valve (one for each side).

	Use	Volts	Amperage Amp	Load capacity It/min	with 1,5 m head	hose Ø mm	Dimensions mm
250502	household waste waters	12	4,5	22	18	19 - 25	305 x 195 x 125
250503	household waste waters	24	2,5	22	18	19 - 25	305 x 195 x 125
250504	waste water	12	6	32	26	38	355 x 195 x 125
250505	waste water	24	3	32	26	38	355 x 195 x 125

### **FITTINGS AND HOSES**

THRU-HULL FITTINGS



#### Y-VALVE FOR WASTE WATER SYSTEM

**Technical features** 

Inlet hose diameter25 mmOutlet hoses diameter38 mmDimensions199 x 188 x 119 mm

250517

Valve with ergonomic handle allowing the discharge of waste water into the sea or into the tank with lever safety lock.



## **THRU-HULL FITTINGS**

### THRU-HULL FITTING WITH NON-RETURN VALVE

Technical features	
Thread	1" 1/2
Front ring external diameter	76 mm
Hose connector	38 mm
Total length	150 mm

318948

Polypropylene thru-hull fitting with front mounting nut complete with elastomer non return valve.



#### DRAIN PLUG FOR DOUBLE WALL

#### **Technical features**

Cap hole diameter	42 mm
Recessed diameter	50 mm
Total length	150 mm
Maximum bulkhead distance	230 mm
Minimum bulkhead distance	80 mm

319048

Drain plug designed for use on double bulkheads as it can be cut to size according to different requirements.

After cutting the bushings to the desired size on a wall, the first part of the bushing is fixed with its nut, while the second part is simply screwed onto the one already mounted on the boat wall. It is recommended to install and fasten on the inner bulkhead, that is in the cockpit, the fully threaded bushing that is prepared to receive the optional expansion plug item no. 318882, while from the outside of the boat the other bushing is screwed in, which is prepared to receive the optional non-return valve item no. 319029.



#### S.STEEL DRAIN PLUG FOR SHOWER OR COCKPIT

#### **Technical features**

Head diameter	81 mm
Collar diameter	37,5 mm
Height	59 mm

230270

**STAINLESS STEEL AISI 316** mirror polished drain plug for shower or cockpit.



#### **B**ALL VALVES AND INTAKE STRAINERS

#### **BALL VALVE**

Brass ball valve with reduced flow, female/female with lever.

	Valve
224951	1/4"
224952	3/8"
224953	1/2"
224954	3/4"
224955	1"





SUBMERSIBLE BILGE PUMPS



### **BRONZE BALL VALVE**

Valve entirely made of F.F. bronze with full flow ball made of acetal polymer and reversible lever rotation.
Tested under the supervision of **R.I.Na**. for use on leisure boats (Declaration No. 20200203).

	Valve	A mm	C mm	D mm
225102	1/2"	56	37,5	85
225103	3/4"	72	41	85
225104	1"	86	52,5	121
225105	1" 1/4	97	57,5	121
225106	1" 1/2	105	71	150
225107	2"	126	80	150

# SUBMERSIBLE BILGE PUMPS



Electric bilge pump with shockproof ABS housing, corrosion and electrolysis resistant.

	Model	Voltage Volts	Max flow rate It/min	Consumption Amp	Fuse max Amp	Height mm	base Ø mm	Ø hose fitting inches - mm	Head m	
600490	UP 500	12	32	2,5	5	94,5	59	3/4 - 19	4	
600492	UP 1000	12	63	4	10	127	78	1 1/8 - 30	4	
600494	UP 1500	12	95	10	20	143	96	1 1/8 - 30	4	
600496	UP 2000	12	126	12	12	183	96	1 1/4 - 32	4	
600497	UP 2000	24	126	6	6	183	96	1 1/4 - 32	4	
600498	UP 3700	24	233	6	10	202	110	1 1/2 - 38	5	

**A**UTOMATIC BILGE PUMPS



#### DEMOUNTABLE SUBMERSIBLE BILGE PUMP



Submersible bilge pump with non-return valve, new design with quick-connect joint which allows to replace a/o remove the motor for cleaning operations without disconnecting the base or plumbing when replacing the pump. Produced with a more robust motor and bigger impeller allow to outperform the pumps actually present in the market.

CE - RoHS Certified in compliance with ISO 8846/8849 directive.

					PUMP				
	Model	Voltage Volts	Max flow rate It/min	Consumption Amp	Fuse max Amp	Height mm	base Ø mm	Ø hose fitting inches - mm	Head m
600572	800	12	50	3,5	6	110	70	from 1" to 1" 1/8 - from 25 to 29	1
600574	1100	24	70	2,5	5	110	70	from 1" to 1" 1/8 - from 25 to 29	1

#### SPARE PARTS

Spare connector for pumps code 600572 and 600574.

	Туре	Thread inches - mm
600577	Straight	from 3/4" to 1" 1/8 - from 19 to 29
600578	Straight	from 1" to 1" 1/8 - from 25 to 29
600579	90° angle fitting	from 1" to 1" 1/8 - from 25 to 29

#### NON-RETURN VALVE

600580 Spare non-return valve for pumps code 600574 - 600574.

#### **AUTOMATIC BILGE PUMPS**

### DEMOUNTABLE AUTOMATIC SUBMERSIBLE BILGE PUMP









Submersible automatic bilge pump with non-return valve and sensors that tests the presence of water every 2,5 minutes for approx 0,5 seconds: if water is present, the pump will sense resistance and will continue to run until all water is removed.

New design with quick-connect joint which allows to replace a/o remove the motor for cleaning operations without disconnecting the base or plumbing when replacing the pump.

Produced with a more robust motor and bigger impeller allow to outperform the pumps actually present in the market.

CE – RoHS Certified in compliance with ISO 8846/8849 directive.

Model	Voltage	Max flow rate	Consumption
			PU

				PUI	VIP				
	Model	Voltage Volts	Max flow rate It/min	Consumption Amp	Fuse max Amp	Height mm	base Ø mm	Ø hose fitting mm	Head m
600582	800	12	50	3,5	6	110	70	from 1" to 1" 1/8 - from 25 to 29	1
600584	1100	24	70	2,5	5	110	70	from 1" to 1" 1/8 - from 25 to 29	1

#### SPARE PARTS

Spare connector for pumps code 600582 and 600584.

	Туре	Thread inches - mm
600577	Straight	from 3/4" to 1" 1/8 - from 19 to 29
600578	Straight	from 1" to 1" 1/8 - from 25 to 29
600579	90° angle fitting	from 1" to 1" 1/8 - from 25 to 29

#### NON-RETURN VALVE

Spare non-return valve for pumps code 600582 - 600584. 600580



LOW PROFILE AUTOMATIC BILGE PUMPS

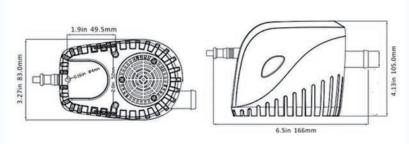
# AUTOMATIC BILGE PUMP WITH ELECTROMAGNETIC FLOAT SWITCH

Automatic bilge pump with built-in electromagnetic float switch: unlike pumps with a mechanical switch which, after a period of use, lose their automatic function due to impurities getting stuck, this new sensor is designed to operate magnetically, avoiding mechanical failures during its function.

The new design of the mechanism and the double filter eliminates any water leaks and seepage, ensuring greater filtering of impurities.

Resistant and easy to install with snap-on removal from the base.






	Model GPH	Voltage Volts	Load capacity It./min	Consumption Amp	Ø hose fitting mm
600800	750	12	50	3	19
600804	750	24	50	1,5	19
600810	1100	12	75	4	29
600814	1100	24	75	2	29

### LOW PROFILE AUTOMATIC BILGE PUMPS

#### LOW PROFILE AUTOMATIC BILGE PUMP



Automatic low profile bilge pump with non-return valve and integrated automatic sensor for a drain starting already at 10 mm. Its reduced dimensions, with the pump's body rotating at 360°, fits in small spaces where other pumps don't fit. It can be mounted both horizontally and vertically with straight or angled fittings supplied.

CE — RoHS Certified in compliance with ISO 8846/8849 directive.

				PUMP			
	Voltage Volts	Max flow rate It/min	Consumption Amp	Fuse max Amp	Dimensions mm	Ø hose fitting mm	Head m
600592	12	70	4,2	8	203 x 56 x 84	from 3/4" to 1" 1/8 - from 19 to 29 from 1" to 1" 1/8 - from 25 to 29 1" 1/8 - 29	4
600594	24	70	3	6	203 x 56 x 84	from 3/4" to 1" 1/8 - from 19 to 29 from 1" to 1" 1/8 - from 25 to 29 1" 1/8 - 29	4

#### SPARE PARTS

Spare connector for pumps code 600592 and 600594.

	Туре	Thread inches - mm
600577	Straight	from 3/4" to 1" 1/8 - from 19 to 29
600578	Straight	from 1" to 1" 1/8 - from 25 to 29
600579	90° angle fitting	from 1" to 1" 1/8 - from 25 to 29

#### NON-RETURN VALVE

**600580** Spare non-return valve for pumps code 600592 - 600594.

SELF-PRIMING ELECTRIC PUMPS



### SELF-PRIMING ELECTRIC PUMPS

#### JABSCO SELF-PRIMING BILGE PUMP

Robust diaphragm pump suitable for bilge, shower and sink applications with multi-positionable head.

#### Technical features

Load capacity		16 lt/min
Priming		3 m
Hose diameter		19 and 25 mm
Dimensions		277 x 150 x 111h mm
	Voltage	Consumption

	Voltage Volts	Consumption Amp
600122	12	8
600124	24	2,5



## **ACCESSORIES FOR BILGE PUMPS**

### **ELECTROMAGNETIC FLOATING SWITCH**

Technical features	
Consumption	25 Amp
Dimensions	55 x 95,4 x 81h mm

600930

This new electromagnetic float switch offers superior performance compared to traditional switches: the sensor is designed to activate magnetically, preventing mechanical failures during its function, and its enclosure does not allow large debris to reach the switch mechanism, preserving it from failure and breakage. Durable and easy to install with snap-on removal from the base.



## "SEAFLO" AUTOMATIC WATER PRESSURE SYSTEM PUMP

#### DIAPHRAGM AUTOCLAVE WITH AUTOMATIC REGULATION OF FLOW RATE AND PRESSURE

Self-priming water pressure pump with automatic regulation of both flow rate and pressure, reducing consumption.

Thanks to the presence of the by-pass valve, the pulsating effect is minimized and the pump is much more silent.

The water pressure pump has rubber feet against corrosion and noise and a thermal protection on the motor that stops it in case of accidental overheating

and can run dry without reporting any damage.

The diaphragms are made of Santoprene and ensure a quiet and constant flow.

It comes complete with filter and hose connectors.

The autoclave pumps are not suitable for livewell tanks and salt water. Tested in accordance with EU CE and RoHS regulations.



	Model	N° diaphragm	Volts	Load capacity It/min - GPM	Max power consumption Amp	Blocking pressure PSI - Bar	Dimensions mm
600204	42	4	12	11,3 - 3,0	7,5	55 - 3,8	202,5 x 125 x 111

### DIAPHRAGM AUTOCLAVE WITH AUTOMATIC REGULATION OF FLOW RATE AND PRESSURE

Self-priming water pressure pump with automatic regulation of both flow rate and pressure, reducing consumption.

Thanks to the presence of the by-pass valve, the pulsating effect is minimized

and the pump is much more silent.

The water pressure pump has rubber feet against corrosion and noise and a thermal protection on the motor that stops it in case of accidental overheating and can run dry without reporting any damage.

The diaphragms are made of Santoprene and ensure a quiet and constant flow.

The autoclave pumps are not suitable for livewell tanks and salt water.
Tested in accordance with EU CE and RoHS regulations.



	Model	N° diaphragm	Volts	Load capacity It/min - GPM	Max power consumption Amp	Blocking pressure PSI - Bar	Dimensions mm
600207	51	5	12	15,0 - 4,0	13	60 - 4,2	221,5 x 146 x 132
600208	51	5	12	18,9 - 5,5	8	60 - 4,2	221,5 x 146 x 132



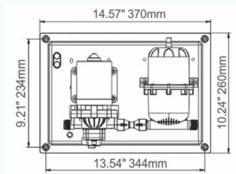
"MARCO" AUTOMATIC WATER PRESSURE SYSTEM PUMP

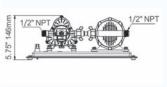
# WATER PRESSURE SYSTEM PUMP WITH EXPANSION VESSEL

Water system pump complete with accumulator tank for the best performances, ultra-silent with stable and constant flow. Self-priming capacity higher than the standard one, sufficienlty powerful to supply until 3 users. Can run dry without damage with integrated and adjustable pressure switch.

Tested in compliance with European legislation CE and RoHS.







 $\epsilon$ 

	Voltag Volts			Expansion vessel capacity It	Blocking y pressure PSI - Bar	Consumption Amp	Hose connector	Weight Kg
600	<b>300</b> 12	11,3 - 3,0	1,80	0,75	45 - 3,1	11	1/2"	3,2



#### FITTINGS FOR PUMPS AND WATER PUMPS

Nylon fittings for Seaflo pumps and pressure pumps.

Straight connector diameter 14 mm.
Straight connector with 1/2" thread.
90° connector diameter 14 mm.

# "MARCO" AUTOMATIC WATER PRESSURE SYSTEM PUMP



# WATER PRESSURE SYSTEM PUMP WITH ELECTRONIC SENSOR

Self priming electric pump with PTFE helicoidal gears, non return valve and electronic control. Nickel brass body and connectors, STAINLESS STEEL shaft. Can be used as water system pressure pump, shower system for yachts, inflatable boats and campers.

#### MAIN FEATURES:

- Constant pressure, current and voltage control;
- The engine works progressively to reach the required flow rate;
- Expansion vessel not required;
- Reduced noise.



	Model	Volts	Amp to 12 and 24 V	Load capacity It/min	Max pressure Bar - PSI	Priming m	Fuse Amp	Ø ports	Filter	Panel
600215	UP 2/E	12 - 24	3 - 1,5	10	2 - 29	1,5	7,5	3/8"	-	-
600216	UP 3/E	12 - 24	6 - 3	15	2,5 - 36	1,5	15	3/8"	YES	-
600217	UP 6/E	12 - 24	10 - 5	26	2,5 - 36	2	20	1/2"	YES	-
600218	UP 14/E	12 - 24	18 - 9	46	2,5 - 36	3	30	3/4"	YES	YES

"JABSCO" AUTOMATIC WATER PRESSURE SYSTEM PUMP



## "JABSCO" AUTOMATIC WATER PRESSURE SYSTEM PUMP

### FLOJET-JABSCO "TRIPLEX" WATER PRESSURE SYSTEM





The "TRIPLEX" self-priming water pressure pump can run dry without damage. The internal bypass ensures a smooth and quiet flow even without a storage tank. Pumps item 600270 and 600272 are supplied with a filter.

	Model	Voltage Volts	Load capacity It/min	Pressure PSI	Dimensions mm	Weight Kg
600270	TRIPLEX 1.9	12	8	25	152 x 299 x 121	1,59
600271	TRIPLEX 1.9	24	8	25	152 x 299 x 121	1,59
600272	TRIPLEX 2.9	12	11	25	152 x 299 x 121	1,8
600273	TRIPLEX 2.9	12	11	50	152 x 299 x 121	1,8
600274	TRIPLEX 2.9	24	11	25	152 x 299 x 121	1,8
600275	TRIPLEX 2.9	24	11	40	152 x 299 x 121	1,8

#### JABSCO WATER PRESSURE SYSTEM PUMP PAR MAX 4 - 5 - 6 HD SERIES







CE

Water pump with enlarged diameter motor for better pressure capacity and durability. All models are equipped with a quick-connect filter and bypass system that ensures constant flow and quiet operation. Snap-on connections simplify installation and removal.

	Model	Volts	Load capacity It/min	Pressure PSI	Head m	Filter included	Ø hose connection inches - mm	Consumption Amp	Fuse max Amp	Dimensions mm
<b>600277</b> PA	AR MAX 4HD	12	15	40	2,4	in line	1/2 - 12,7	10	15	97 x 239 x 104
<b>600279</b> PA	AR MAX 4HD	24	15	40	2,4	in line	1/2 - 12,7	5	10	97 x 239 x 104
600280 PA	AR MAX 5HD	12	19	40	2,4	90°	1/2 - 12,7 3/4 - 19,05	12	20	119 x 244 x 127
600282 PA	AR MAX 6HD	12	23	40	2,1	90°	3/4 - 19,05	15	25	119 x 259 x 129
<b>600283</b> PA	AR MAX 6HD	24	23	40	2,1	90°	3/4 - 19,05	8	15	119 x 259 x 129

#### Accessories for automatic water pressure system pump

### WATER FILTERS WITH HOSE CONNECTOR

Water filters for electric pumps with hose connector.

	Ø hose fitting mm
600296	12
600297	19





WASHDOWN PUMPS

## **W**ASHDOWN PUMPS



### WASHING PUMP WITH ACCESSORIES KIT

<b>Technical</b>	features	

Voltage	12 Volt
Load capacity	17 lt/min - 4.5 GPM
Blocking pressure	70 PSI - 4,8 bar

#### 600175

Kit complete with: self-priming wash down pump with automatic regulation both of the flow rate and pressure, 6 mts coiled wash down hose U.V. resistant, 2 mt hose for water inlet, spray nozzle, 2,4 mt cable with cigarette lighter plug and connectors. Easy to use and to transport thanks to its handy carrying case

supplied.

Thanks to the by-pass valve the pulsating effect is minimized and the pump is much more silent.

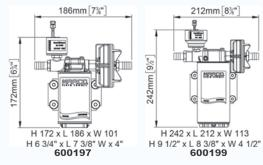
Ideal for washing boats, livewell tanks, inflatable boats, caravans and mobile homes.

Tested in compliance with European CE and RoHS regulations.



Wash down kit includes:
• automatic self-priming electric pump, **equipped with helical PTFE gears**, in-line filter, nickel plated brass body and non-return valve.
• 15 m retractable hose and spray nozzle with quick connection, jet stop, check valve and trigger with flow regulation.
Recommended for yachts, inflatable boats, sailing boats for washing operations either with salt or fresh water.





	Model	Voltage Volts	Load capacity It/min	Pressure PSI - Bar	Priming m	Consumption Amp	Engine Watt	Fuse Amp	hose Ø mm	Ø ports	Weight Kg
600197	DP3/E	12/24	14	43,5 - 3	1,5	10	150	15	13	3/8"	4,6
600199	DP12/E	12/24	15	87 - 6	3	24	360	25	13	3/8"	5,5

#### **O**XIGENATORS FOR LIVEWELL



#### PORTABLE OXYGENATOR

**Technical features** 

22 I/min - 350 GPH Load capacity Voltage 12 Volt Consumption 1 Amp Head 3 m

#### 600766

Portable aerator pump for oxygenating water in 19 to 113 liter bait tanks. Any container can be fitted with a cut-to-size aerator tube that is about 24 cm long. The package comes with suction cup feet, two clips that connect to the 12-volt battery, and accessories for fixing.

## **B**ATTERY ISOLATORS AND STEP-DOWN TRANSFORMER



## **VOLTAGE REDUCER VRS 16**

## **Technical Features**

Maximum output current 12 Amp Maximum output load 16 Amp Rated output voltage  $13,5 \text{ Vdc} \pm 0,5 \text{ Vdc}$ Universal power supply 20 ÷ 30 Vdc Max power consumption 11,9 Amp **Dimensions** 170 x 105 x 35 mm

628989

Voltage reducers from 24V to 12V for protection against short circuits, overvoltages and polarity reversals.

82

### **SWITCHES AND SOCKETS**

BATTERY DISCONNECTORS



## **B**ATTERY DISCONNECTORS

#### **BATTERY DISCONNECTOR WITH KEY**

#### **Technical features**


Max continuous capacity	250 Amp at 12 V
Intermittent capacity	350 Amp
Max nominal tension	12 - 24 V
Contact bolts diameter	9,5 mm

630181

Battery disconnector 2-positions ON/OFF with removable key and protective cover.

Made of nylon with key, nickel plated brass studs and silverplated copper contacts.

Compact size, can be fitted both on surface and recessed.



## **PLUGS AND SOCKETS**

#### STAINLESS STEEL SOCKET

630509 12 V STAINLESS STEEL power socket complete with

watertight cap and fixing plate.



### **DOUBLE USB SOCKET**

Double USB socket, completely waterproof with led light and screw fixing.

black	<b>O</b> white
630526	630526W



### **RECESSED PLUG AND SOCKET**

640800

	PLUG	
Technical feat	atures	
Dimensions	109 x	109 mm
Hole diameter		85 mm
Depth		107 mm
Total height		122 mm
Protection class	S	IP44
640799	Ivory-white 2P+T/16A flush-mounting plug with pull-out lever for socket item 640800.	aid
	SOCKET	

16A (6h/200-250V) 3-pin ( 2P+T) socket outlet with spring-loaded protective cover. Suitable for recessed plug item 640799.

Adapter from civil to industrial female (16A-200-250V). Degree of protection IP44.

CIVIL INDUSTRIAL FEMALE PLUG ADAPTER 2P + T









#### **SWITCHES AND SOCKETS**

DECK POWER SUPPLY PRODUCTS



#### CIVIL INDUSTRIAL MALE PLUG ADAPTER 2P + T

Adapter from male industrial to Schuko socket +2 (16A-200-

250V) bypass. Degree of protection IP44.

 $\epsilon$ 



#### 3-WAY INDUSTRIAL ADAPTOR SOCKET 2P+T

**640797** 3-way industrial adaptor socket (16A-200-250V).

Degree of protection IP44.

 $\epsilon$ 

## **DECK POWER SUPPLY PRODUCTS**



### MARINCO 32A DOCK POWER CABLE WITH SOCKET

 Technical features

 Length
 15 m

 Thickness
 3,3 mm² (12/3)

Power cable MARINCO (32 A - 220 V) with pre-mounted connector (item 641785) with LED light that indicates power on

and protective cover, with straight blade male side.

 $\epsilon$ 



#### **DECK TRIPOLAR POWER CABLE**

Deck tripolar yellow power cable. CE IP 68.

	Thickness mm ²	cable Ø mm	Volt - Amp	Insulating thickness mm	m
641820	3 x 2,5	11	220 V - 16 Amp	1,6	50
641825	3 x 6	14	220 V - 32 Amp	1,6	50

## SAFETY KEYS



# UNIVERSAL IGNITION CUT-OFF SWITCH WITH FLOATING CABLE

630393

Normally closed automatic switch-off complete with float cable. The detachable clip inserted keeps the electrical contact open.

#### **SWITCHES**



### STAINLESS STEEL LED BUTTON - WATERPROOF IP65

Waterproof pushbutton with LED light and STAINLESS STEEL body.

|--|

Voltage	12 - 24 Volt
Amperage	10 Amp
Terminals number	4
Grade of protection	IP65

Fastening hole diameter 19 mm

Colour Function

### **SWITCHES AND SOCKETS**

**S**WITCHES

21,5 x 36,8 mm



#### STAINLESS STEEL LED PUSHBUTTON

Pushbutton with LED light and **STAINLESS STEEL** body. Standard wiring including:

- 1 NC contact 1 NO contact
- 1 indicator light

	Colour led	Function	Amp	Volts	No. terminals	Wiring	Fastening hole diameter mm
630265	blue	ON-OFF	10	12	4	as standard	19
630268	blue	ON-OFF	18	12	6	as standard	22
630269	red	(ON)-OFF	18	12	6	as standard	22



#### **LEVER SWITCH**

Lever switches with protective cap.

	SWITCH	
	Amp	Function
630342	10	ON - OFF
630345	15	ON - OFF - ON

#### TOGGLE SWITCH

630343 Lever 15 ampere ON-ON toggle with protective cap.

#### **COVER**

Rubber cap for switch protection.

	$\circ$
black	white
630350	630350W



## LIGHTED ROCKER SWITCH

Lighted ON - OFF rocker switch with 3 connections. Equipped with two lights: one that illuminates the user and the other indicates its activation.

For a perfect finishing and for a single switch panel, plastic bezels are available our items 630311/12/13.

#### **Technical features**

Hole

Voltage			12 V
	Function	Suggested for	Amp
630275	ON - OFF		20
630276	(ON)* - OFF *With return spring	Horns, WC	20



#### PLASTIC BEZELS FOR SWITCHES

630311 Bezel for only 1 switch.

End bezel right and left side with insert. 630312

Suitable for mounting 2 switches or to be used as connections to

compose control boards with 3 or more switches. Central insert for composing boards with 3 or more switches. 630313





### **ELECTRIC SWITCH PANELS**

WATERPROOF ELECTRIC SWITCH PANELS

#### LED SWITCH WITH INTERCHANGEABLE ROCKER

Switches with interchangeable toggle WATERPROOF IP56 with DOUBLE LED LIGHTING.

#### Supplied without TOGGLE TO BE ORDERED A PART.

For a perfect finishing forming a single panel with the switches, plastic bezels are available our codes 630311/12/13.



Max capacity	20 A at 12 V 12 A at 24 V
	12 A at 27 V
Hole	21,5 x 36,8 mm

#### 2-LED ROCKER SWITCH WITHOUT TOGGLE

One LED illuminates the user's symbol to which the switch is connected for an easy identification and the other illuminates an appropiate gap under the symbol to show when the use is activated.

	Function	N° terminals	Suggested for
631285	ON - OFF	3	
631286	ON - OFF - ON	4	Bilge pumps (automatic/manual) Navigation light + masthead
631287	(ON)* - OFF *With return spring	3	Horns, WC
631288	"with return spring	4	Hudraulic gangways, windlasses, flaps
631289	(ON)* - OFF - (ON)* *With return spring	6 bipolar	Hydraulic gangways, windlasses, flaps, trim tabs

#### 2-LED TOGGLES FOR ROCKER SWITCHES

Toggle description 631291 1 - Neutral for 2-LED switch 631292 2 - Navigation lights 631293 3 - Anchor lights 631294 4 - Cabin 631295 5 - Cockpit-Platform-Deck 631296 6 - Courtesy lights - roll bar 631297 7 - Windshield wiper 631298 8 - Vacuum fan  Toggle description 631300 10 - Autoclave 631301 11 - Horn 631302 12 - Flap 631303 13 - Stereo 631304 14 - Refrigerator 631305 15 - Spotlight 631307 17 - Anchorage	2-LED TOGGLES TOR ROCKER SWITCHES						
631292       2 - Navigation lights       631301       11 - Horn         631293       3 - Anchor lights       631302       12 - Flap         631294       4 - Cabin       631303       13 - Stereo         631295       5 - Cockpit-Platform-Deck       631304       14 - Refrigerator         631296       6 - Courtesy lights - roll bar       631305       15 - Spotlight         631297       7 - Windshield wiper       631306       16 - Fishfinder         631298       8 - Vacuum fan       631307       17 - Anchorage		Toggle description					
631293       3 - Anchor lights       631302       12 - Flap         631294       4 - Cabin       631303       13 - Stereo         631295       5 - Cockpit-Platform-Deck       631304       14 - Refrigerator         631296       6 - Courtesy lights - roll bar       631305       15 - Spotlight         631297       7 - Windshield wiper       631306       16 - Fishfinder         631298       8 - Vacuum fan       631307       17 - Anchorage	631291 1 - Neutral for 2-LED switch						
631294       4 - Cabin       631303       13 - Stereo         631295       5 - Cockpit-Platform-Deck       631304       14 - Refrigerator         631296       6 - Courtesy lights - roll bar       631305       15 - Spotlight         631297       7 - Windshield wiper       631306       16 - Fishfinder         631298       8 - Vacuum fan       631307       17 - Anchorage	631292 2 - Navigation lights						
631295       5 - Cockpit-Platform-Deck       631304       14 - Refrigerator         631296       6 - Courtesy lights - roll bar       631305       15 - Spotlight         631297       7 - Windshield wiper       631306       16 - Fishfinder         631298       8 - Vacuum fan       631307       17 - Anchorage	<b>631293</b> 3 - Anchor lights						
631296       6 - Courtesy lights - roll bar       631305       15 - Spotlight         631297       7 - Windshield wiper       631306       16 - Fishfinder         631298       8 - Vacuum fan       631307       17 - Anchorage							
631296       6 - Courtesy lights - roll bar       631305       15 - Spotlight         631297       7 - Windshield wiper       631306       16 - Fishfinder         631298       8 - Vacuum fan       631307       17 - Anchorage	631295 5 - Cockpit-Platform-Deck	<b>631304</b> 14 - Refrigerator					
<b>631298</b> 8 - Vacuum fan <b>631307</b> 17 - Anchorage	631296 6 - Courtesy lights - roll bar	<b>631305</b> 15 - Spotlight					
<b>631298</b> 8 - Vacuum fan <b>631307</b> 17 - Anchorage	631297 7 - Windshield wiper						
	<b>631298</b> 8 - Vacuum fan	<b>631307</b> 17 - Anchorage					
<b>631299</b> 9 - Bilge pumps	<b>631299</b> 9 - Bilge pumps						

## WATERPROOF ELECTRIC SWITCH PANELS

#### LED STAINLESS STEEL WATERPROOF IP65 ELECTRIC PANEL

Waterproof electric control panel made of **STAINLESS STEEL** with LED pushbutton switches and fuse holder. Complete with adhesive labels for utility identification.

#### **Technical features**

Voltage	12 - 24 Volt
Amperage	10 Amp
Grade of protection	IP65

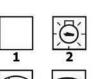
	No. switches	Led - Function	Fuse holder	Panel dimensions mm	Flush mount dimensions mm
630557	4	4x ON-OFF blue	2 x 15A	80 x 80	55 x 55
630558	4	3x ON-OFF blue + 1x(ON)-OFF red	2 x 15A	80 x 80	55 x 55
630560	6	6x ON-OFF blue	3 x 15A	110 x 80	85 x 55
630561	6	5x ON-OFF blue + 1x(ON)-OFF red	3 x 15A	110 x 80	85 x 55
630564	8	8x ON-OFF blue	4 x 15A	80 x 140	55 x 115
630565	8	7x ON-OFF blue + 1x(ON)-OFF red	4 x 15A	80 x 140	55 x 115

































### **ELECTRIC SWITCH PANELS**

WATERPROOF ELECTRIC SWITCH PANELS



#### **DUAL LED PANEL - WATERPROOF IP65**

Aluminium waterproof electric control panel with backlit double blue LED rocker switches and adhesive labels for user identification.

#### Technical features

Voltage	12 - 24 Volt
Amperage	20 Amp at 12V – 10 Amp at 24V
Grade of protection	IP65

	No. switches	Function	Panel dimensions mm	Flush mount dimensions mm
630627	2	1x ON-OFF + 1x(ON)-OFF	70 x 70	50 x 42
630628	4	3x ON-OFF + 1x(ON)-OFF	124 x 70	105 x 42
630629	6	5x ON-OFF + 1x(ON)-OFF	178 x 70	160 x 42
630630	8	7x ON-OFF + 1x(ON)-OFF	234 x 70	215 x 42









 $\epsilon$ 

#### **DUAL LED ELECTRIC PANEL WITH DIGITAL VOLTMETER -**WATERPROOF IP65

#### **Technical features**

Voltage	12 - 24 Volt
Amperage	20 Amp at 12V – 10 Amp at 24V
Function	1x ON-OFF + 1x(ON)-OFF
Grade of protection	IP65
Panel dimensions	124 x 70 mm
Flush mount dimensions	105 x 42 mm

Aluminium waterproof electric control panel with 2 backlit rocker switches with double blue LEDs, digital voltmeter and adhesive 630632 labels for utility identification.



CE

#### LED ELECTRIC PANEL WITH VOLTMETER AND 2 USB WATERPROOF IP65

Electric control panel in aluminium with blue LED backlit rocker switches and associated resettable thermal devices, composed of

- 5 ON-OFF switches
- 1 (ON)-OFF switch with horn return
  1 current socket
- 2 USB inputs
- 1 blue LED digital voltmeter

#### Technical features

recillical leatures	
Voltage	12 - 24 Volt
Grade of protection	IP65
Panel dimensions	180 x 110 mm
Flush mount dimensions	165 x 95 mm

	USB inlet
630658	5 Volts / 1.0 Amps - 5 Volts / 2,1 Amps
630659	5 Volts / 2,4 Amps - 5 Volts / 2,4 Amps



CE

#### **LED PANEL - WATERPROOF IP65**

Electric control panel made of ABS and polycarbonate with blue LED-backlit rocker switches and associated rearmable thermal devices. Complete with adhesive labels for utility identification.

#### **Technical features**

Voltage	12 - 24 Volt
Grade of protection	IP65

	No. switches	Function	Panel dimensions mm	Flush mount dimensions mm
630664	4	$3 \times ON-OFF + 1 \times (ON) - OFF$	130 x 120	100 x 90
630666	6	$5 \times ON-OFF + 1 \times (ON) - OFF$	183 x 120	155 x 90
630668	8	$7 \times ON-OFF + 1 \times (ON) - OFF$	236 x 120	210 x 90











### **ELECTRIC SWITCH PANELS**

WATERPROOF ELECTRIC SWITCH PANELS











#### **ELECTRIC PANEL WITH CONNECTION BAR FOR NEGATIVES** - WATERPROOF IP65

ABS electric control panel with blue LED backlit rocker switches, associated rearmable thermal devices and connection bar for negatives. Complete with user identification labels.

#### **Technical features**

12 - 24 Volt Voltage **IP65 Grade of protection** 

	No. switches	Function	Panel dimensions mm	Flush mount dimensions mm
630674	4	3x ON-OFF + 1x(ON)-OFF	131 x 120	105 x 85
630676	6	5x ON-OFF + 1x(ON)-OFF	183 x 120	160 x 85
630678	8	7x ON-OFF + 1x(ON)-OFF	235 x 120	215 x 85



#### LED STAINLESS STEEL WATERPROOF IP65 ELECTRIC PANEL

Elegant STAINLESS STEEL waterproof electric control panel with LED pushbutton switches.

Complete with waterproof gasket, fuse holder and adhesive labels for utility identification.

#### **Technical features**

Voltage	12 - 24 Volt
Amperage	10 Amp
Grade of protection	IP65

	No. switches	Led - Function	Fuse holder	Panel dimensions mm	Flush mount dimensions mm
630679	4	4x ON-OFF blue	2 x 15A	130 x 52	105 x 25
630680	4	3x ON-OFF blue + 1x(ON)-OFF red	2 x 15A	130 x 52	105 x 25
630681	6	6x ON-OFF blue	3 x 15A	182 x 52	157 x 25
630682	6	5x ON-OFF blue + 1x(ON)-OFF red	3 x 15A	182 x 52	157 x 25
630683	8	8x ON-OFF blue	4 x 15A	234 x 52	209 x 25
630684	8	7x ON-OFF blue + 1x(ON)-OFF red	4 x 15A	234 x 52	209 x 25



### LED TOUCH CONTROL PANEL - WATERPROOF IP65

ABS and nylon waterproof control panel with touch switches and LED backlighting composed of:

- programmable touch switches
- 1 control box
- connection cable
- · installation screws and stickers

Complete with 45 adhesive labels for user identification.

#### **Technical features**

Voltage	12 - 24 Volt
Amperage for each switch	10 Amp
Total max amperage	40 Amp
Grade of protection	IP65

	No. switches	Panel dimensions mm	Flush mount dimensions mm
630686	6	100 x 80	20 x 50
630688	8	130 x 80	20 x 50



### **ELECTRICAL EQUIPMENT**

FUSES AND FUSE HOLDERS



#### **BLUETOOTH WATERPROOF IP65 TOUCH CONTROL PANEL**

Technical features	
Voltage	12 - 24 Volt
Grade of protection	IP65
Panel dimensions	130 x 80 x 14 mm
Flush mount dimensions	180 x 90 x 30 mm

## 630690

Waterproof control panel made of ABS and nylon with programmable touch switches via BLUETOOTH connection consisting of:

- 8 switches
- 1 control box
- connection cable (type C) between panel and control box length 2 metres
- Anderson 50A power cable length 50 cm.
  screws and adhesive for installation.

Complete with 100 adhesive plates for utility identification. Possibility to program each switch via mobile phone, customisé each individual button, manage multiple panels and monitor voltage.



#### **ELECTRIC PANEL WITH IP65 WATERPROOF LED TOUCH SWITCHES**

ABS waterproof electric control panel with LED touch switches: blue (in ON function) white (in OFF function) and associated 10A resettable thermal devices. Complete with 45 adhesive labels for utility identification.

#### **Technical features**

Voltage	12 - 24 Volt
Amperage	20 Amp at 12V – 10 Amp at 24V
Max amperage	45 Amp
Grade of protection	IP65

	No. switches	Panel dimensions mm	Flush mount dimensions mm
630694	4	150 x 90	135 x 75
630696	6	210 x 90	195 x 75







 $\epsilon$ 

## FUSES AND FUSE HOLDERS

#### **ANL FUSE HOLDER**

Fuse holder made of thermoplastic material with removable protective cover. Use ANL fuses item no. 068703 to item no. 068730.

### Technical features

Base dimensions 123 x 37 mm Up to 500 Amp Up to 300 Amp 068750 068755





 $\epsilon$ 

## **LIGHTING – LED LIGHTS – LAMPS - CEILING LIGHTS**

RING TERMINALS AND CABLE LUGS

## MINIVAL BLADE FUSE

MINIVAL blade fuses.





11 x 16 x 3 mm

Amp	50 pieces	blister 10 pcs moq 10 blisters	Colour
3	630923	630923B	purple
4	630924	630924B	pink
5	630925	630925B	<ul><li>beige</li></ul>
7.5	630927	630927B	brown
10	630929	630929B	red

## RING TERMINALS AND CABLE LUGS



#### ANDERSON CONNECTOR

ANDERSON connector complete with terminals, which can be used in a variety of electrical applications: makes your work much easier as it allows you to connect cables faster, in less space and more reliably.

The price is per piece for no. 1 connector with 2 terminals: for male/female pair order 2 pcs.

	Amperage	<b>Nominal voltage</b> Volts	Dimensions mm
640591	50	600	36 x 48 x 16
640592	120	600	64 x 45 x 21
640593	175	600	56 x 79 x 25
640594	350	600	69 x 108 x 33



#### **CABLE JOINT FOR BATTERY CABLE**

Thickness internal external Le 100 pieces 50 pieces 20 pieces blister 10 pcs internal external Le 100 pieces 50 pieces 20 pieces blister 10 pcs	mm
<b>640980 640980B</b> 6 3,5 5,2 2	25,5
<b>640982 640982B</b> 10 4,5 6,5	30
<b>640984 640984B</b> 16 5,5 7,5 3	32,5
- <b>640985 - 640985B</b> 25 7 9,5 3	35,5
- <b>640986 - 640986B</b> 35 8,5 11 4	40,5
<b>640987 640987B</b> 50 10 13 4	40,5



#### **BRASS CLAMP FOR WIRE**

Brass terminal for battery cable.

20 pieces	10 pcs.	blister 5 pcs	Cable thickness mm ²	hole Ø mm
641010	-	641010B	16	8
641012	-	641012B	25	8
641014	-	641014B	35	10,5
-	641016	-	50	10
_	641018	_	70	13

## **E**LECTRIC WIRES AND BATTERY CABLES



#### **ELECTRIC WIRE**

Copper wire PVC coated. Flame retardant: CEI EN 60332-1-2.

Cable thickness mm	m	No. Cables 2	No. Cables	No. Cables 7	No. Cables 13
1	100	640881	640891	640907	-
1,5	100	640885	640895	-	640913
2,5	100	-	640898	-	-

COURTESY LIGHTS



## **COURTESY LIGHTS**

### **RECESSED LED COURTESY LIGHT - WATERPROOF IP65**

Semicircular SMD LED courtesy light with downward light direction. Made of plastic with fully epoxy sealed circuitry to resist water, corrosion and vibration.

#### **Technical Features**

Led numbers		3
Voltage		12 Volt
Grade of protection		IP65
Dimensions		57 x 54 x 11 mm
Recessed diameter		30 mm x 15h mm
	Light colour	



#### 9-LED ROUND COURTESY LIGHT

9-led courtesy round light with external 180° or 360° lighting. ABS body and **STAINLESS STEEL** cover.

#### Technical features

Led numbers	9
Power	12 VDC
Power	9 x 0,10 Watt
Thickness	10,5 mm

	Diameter	Led c	olour
Light angle	mm	○ white	blue
180°	42	639104	639105
360°	40,1	639106	639107



### 9-LED SQUARE COURTESY LIGHT

9-led courtesy square light with side or central lighting. ABS body and **STAINLESS STEEL** cover.

#### **Technical features**

Led numbers	9
Power	12 VDC
Power	9 x 0,10 Watt
Dimensions	45,3 x 45,3 mm
Thickness	10,5 mm

i i ii ci (i i coo		10/5	
	Led colour		
Light angle	warm white	<b>blue</b>	
central round light	639110	639111	
lower single light	639113	639114	
$\square$ double side light	639117	639118	



## **OVAL LED COURTESY LIGHT - WATERPROOF IP65**

SDM oval-shaped LED courtesy light with **STAINLESS STEEL** mirror-polished circuit fully sealed in epoxy resin to resist water, corrosion and vibration.

### **Technical Features**

	Light colour	Light colour
Recessed diameter		19 mm
Dimensions		75 x 32 x 9 mm
Grade of protection		IP65
Voltage		12 Volt
Led numbers		3
recillical realules		

ACCC33CG GIGITICICI		17 11
Frame	Light colour  O white	Light colour blue
STAINLESS STEEL	639121	639122



CE



PLASTIC SPOTLIGHTS AND CEILING LAMPS



#### **6 LED COURTESY LIGHT - WATERPROOF IP65**

#### **Technical Features**

 LED numbers
 6

 Voltage
 12 Volt

 Grade of protection
 IP65

 Dimensions
 126 x 29 x 12 mm

639123

6 LED 12 V surface-mounting light.

Polycarbonate body with chrome frame and fully sealed circuit.

 $\epsilon$ 



#### **LED LIGHT**

LED light usable also as courtesy light, available in two colours. The single-block case and the resin coating makes it completely watertight so suitable for outdoor use. It can be mounted with adhesive fixing, pressure fixing and with screw and nut.

Suitable to mark or illuminate steps, border, davits, gangways, toilets, cockpits and lockers.

It can be use also as a simple control light.

#### **Technical features**

white	blue	Voltage	Power Watt	Ø front mm
639600	639601	from 10 to 30 Vcc	0,3 (12 V) 0,6 (24 V)	18
639603	639604	12 Volt	0,2	33

### PLASTIC SPOTLIGHTS AND CEILING LAMPS



#### **TOUCH CEILING LIGHT - WATERPROOF IP67**

#### Technical features

Lightwhite adjustableVoltage12 - 24 VoltGrade of protectionIP67External diameter70 mmHeight9 mmPower2 W

639982

Highly durable, surface-mounted SDM LED ceiling light with touch switch and adjustable white light. Made of ABS and polycarbonate frame.



#### 12 LED DIMMABLE CEILING LIGHT WITH DOUBLE FRAME

#### **Technical features**

LED numbers12Voltage10 - 30 VoltGrade of protectionIP68External diameter150 mmHeight11 mmPower4,5 WLuminous intensity400 Lumens

639996

SDM LED ceiling light featuring high durability, low power consumption and high standards of reliability and safety. Made of polyurethane with interchangeable white/silver frame. Surface-mounting with adjustable light effect from 10 to 100%.

037770

Surface-mounting with adjustable light effect from 10 to 100



#### LED SQUARE LIGHT - WATERPROOF IP67

#### **Technical features**

 Technical features
 White

 Light
 white

 Voltage
 12 - 24 Volt

 Grade of protection
 IP67

 Dimensions
 70 x 70 x 14h mm

 Power
 2 W

639999

Waterproof LED square light with removable bezel, made of aluminium and polycarbonate. Surface-mounting.



METAL SPOTLIGHTS AND CEILING LAMPS



### 24 LED POLYCARBONATE CEILING LIGHT WATERPROOF **IP67**

Technical features	
Led number	24
Light	white warm
Voltage	12 Volt
Grade of protection	IP67
External diameter	125 mm
Height	30 mm
Power	4,4 W
Luminous intensity	328 Lumen

640009

Polycarbonate ceiling light with 24 SDM LEDs featuring high durability, low power consumption and high standards of reliability and safety. Surface mounted.



#### 30 LED CEILING LIGHT LOW PROFILE

Technical Features	
LED numbers	30
Light	white
Voltage	12 Volt
External diameter	140 mm
Glass diameter	105 mm
Height	28 mm
Lighting cone	120°
Power	30 x 0,2W
Luminous intensity	180 Lumen

640011

Indoor ceiling light with 30 SMD LEDs featuring high durability, low consumption and high standards of reliability and safety. Made of UV-resistant plastic material with a transparent dome equipped with a Star View lens designed to widen the distribution of illumination up to 120°. Equipped with a rocker with and printed distribution and printed distribution are possible. switch and printed circuit board with compliant coating to resist corrosion, vibration and moisture.



CE

### METAL SPOTLIGHTS AND CEILING LAMPS

#### **6 LED INDOOR LIGHT**

DOWN:	-LIGHT
Technical features	
Led numbers	6
Power	12 V
External diameter	65 mm
Recessed diameter	57 mm
Total thickness	14,7 mm
Flush mount thickness	12,4 mm
Colour temperature	Warm light: 3000° K Cold light : 4000° K

Warm light	Cold light
639690	639691

## **POWER TRANSFORMER**

639645

Power transformer SNP15-12VF with a primary 200-240V AC connection and a 12V DC secondary one for maximum 1.25  $\,$ Amp.

CONNECTOR
Connector for the connection of more lights to the same power transformer.

	N. users
639647	4
639648	6
639649	12





METAL SPOTLIGHTS AND CEILING LAMPS









#### 6 LED CEILING LIGHT - WATERPROOF IP65

IP65 waterproof LED ceiling light with anodised aluminium body and ABS frame. Transparent polycarbonate glass with light pointing downwards with 100° cone to light a wide area. Featuring 6 super-bright, high-power LEDs with fully epoxy sealed circuit to ensure waterproofness Surface mount.

#### **Technical features**

LED numbers	6
Light	white
Voltage	10 - 30 Volt
Grade of protection	IP65
Power	6,5 W
Luminous intensity	450 Lumens

	Finishing	Dimensions mm
639145	white varnished	199 x 33
639146	chromed	303 x 35
639147	chromed w/switch	303 x 35

 $\epsilon$ 



#### 6 LED STAINLESS STEEL CEILING LIGHT WATERPROOF IP67

6-LED ceiling light with STAINLESS STEEL mirror-polished ring nut and polycarbonate body. Surface-mounting.

#### **Technical Features**

LED numbers	6
Voltage	12 Volt
Grade of protection	IP67
External diameter	70,9 mm
Height	9 mm
Power	1,2 W

	Light colour	Luminous intensity Lumens
639692W	white cold	95
639692B	blue	13

#### **6 LED STAINLESS STEEL CEILING LIGHT**



**Technical features** LED numbers Light white warm Voltage 12 Volt 100 mm External diameter Glass diameter 66 mm Recessed diameter 56 mm Height 20 mm Lighting cone 120° 6 x 0,5W Power 180 Lumen Luminous intensity

639695

Ceiling light made of STAINLESS STEEL mirror-polished 6 LEDs with clear glass for uniform wide-cone illumination up to 120°. Equipped with toggle switch and printed circuit board with compliant coating to resist corrosion, vibration and moisture.



#### 3 LED CEILING LIGHT - WATERPROOF IP66

3-LED ceiling light with STAINLESS STEEL and polycarbonate body. Recessed mounting.





	Light	Luminous intensity Lumen
639997	white cold	45
639998	blue	8

READING AND CHART LIGHTS



## READING AND CHART LIGHTS

### DIMMABLE LED READING LIGHT

Technical features	
Light	white
Voltage	10 - 30 Volt
Base diameter	65 mm
Height	118 mm
Power	3 W
Led angle	60°
Luminous intensity	193 Lumen

**639589** LED reading light with dimmable touch switch, made of brushed aluminium.



 $\epsilon$ 

#### **SWIVELLING LED LIGHT**

Technical features	
Voltage	12 Volt
Consumption	2 Watts
Led colour	white light K 2900-3200
Base diameter	60 mm
Light diameter	34 mm
Height	245 mm

639590 Adjustable LED light with aluminium body and switch on the

oase.



 $\epsilon$ 

#### LED READING LIGHT WITH DIMMABLE TOUCH SWITCH

Technical features	
Light	white
Voltage	10 - 30 Volt
Base diameter	65 mm
Height	93 mm
Power	1 W
Led angle	60°
Luminous intensity	193 Lumen

**639592** LED reading light with dimmable touch switch, made of aluminium and acrylic with chrome finish.



 $\epsilon$ 

#### LED ARTICULATED LIGHT

Technical features	
Voltage	12 Volt
Consumption	2 Watts
Led colour	white light K 2900-3200
Base diameter	60 mm
Light diameter	37 mm
Height	113 mm

**639593** LED light with swivel joint, aluminium body and switch on the base.



CE



## LIGHTS/TORCHES/SPOTLIGHTS

SIGNALLING LIGHTS



### ADJUSTABLE READING LED LIGHT

#### **Technical features**

Light	white
Voltage	10-30 Volt
Base diameter	45 mm
Bracket length	350 mm
Power	3 W

639594

Adjustable LED reading light with switch. Brushed and nickel-plated aluminium body with methacrylate



## **DIMMABLE READING LED LIGHT**

#### **Technical features**

Light	white
Voltage	10 - 30 Volt
Base diameter	60 mm
Bracket length	350 mm
Power	1 W

639596

Dimmable LED reading light with push-button switch, made of brushed and nickel-plated aluminium with methacrylate reflector.

CE

## SIGNALLING LIGHTS



## SIGNAL LED LIGHT FOR BUOYS AND FISHING NET

Flashing light. Equipped with a photocell, working only during the night, while it switches off in the morning.

#### Technical features Light source

Light source			5 ultra bright LED
Light white	Light — yellow	Voltage	Dimensions mm
641146	641149	1 torch 1.5 V alkaline	200 x 30
641147	641148	2 torches 1.5 V alkaline	220 x 30





### RECHARGEABLE LED LANTERN WITH BRIGHTNESS **SETTINGS**

## **Technical features**

Voltage	4 Volt - 1,6 Ah
	(rechargeable battery included)
LED numbers	1 COB x 8 Watt
Brightness	550 lumens maximum intensity
Dright less	150 lumens medium intensity
Charge time	20/24 hours
Autonomy	Approx 20 hours medium intensity
	Approx 1 hour of maximum intensity

#### 641167

ABS Led rechargeable lantern with different brightness settings. Thanks to its design it can be set up a tabletop or hanging lantern with its built in hook.

Complete with recharge 220 V cable.

### LIGHTS/TORCHES/SPOTLIGHTS

FLASHLIGHTS



#### "DIVING" UNDERWATER LED FLASHLIGHT

Technical f	features
-------------	----------

Lighting	1 LUXEON TX WHITE
Voltage	4 AA size (our item n. 641254 included)
Protection	IP6X
Brightness	330 lumens
Autonomy	Approx 4,5 hours
Weight	422 g (with batteries)

#### 641181

Underwater LED flashlight with wide angle torch lens and reflector for diffused lighting. ABS body with anti-grip external finishing and ergonomic handle to ensure a safe grip underwater. Equipped with big size power switch to operate even with diving gloves and safety yarn thus avoiding accidental loss. Ideal for underwater photography.



# RECHARGEABLE "SURVIVAL" LED FLASHLIGHT WITH POWERBANK AND KNIFE

#### **Technical features**

Lighting	1 LED OSRAM P8
Voltage	Li-Ion 18650 - 3,7 V - 2,2 Ah (rechargeable)
Input/Output USB charge	5V - 1Amp
Protection	IP4X WATERPROOF and water splashes
Brightness	400 lumens maximum intensity 40 lumens medium intensity 400 lumens strobe light
Autonomy	Approx 2,5 hours maximum intensity Approx 13 hours of medium intensity Approx 2,5 hours of strobe light
Dimensions	128 x Ø25 mm

#### 641184

LED flashlight with aluminium high resistance body.

Thanks to its distinctive trait, this flashlight offers three solutions in one object:

- knife with easy-foldable blade made of STAINLESS STEEL 85 mm:
- PowerBank 2200 mAh with USB cable for electronic devices recharge;
- LED torch with adjustable intensity and stroboscopic light.



#### HIGH BRIGHTNESS LED FLASHLIGHT

#### **Technical features**

LED numbers	1 COB
Voltage	3 AA size (our item n.641254 included)
Protection	IP4X WATERPROOF and water splashes
Brightness	200 lumens
Autonomy	4,5 hours
Light capacity	20 m
Dimensions	195 x 35 mm

### 641187

LED flashlight with ABS high resistance body and external finishing "Grip Film" anti-grip and rubber effect. Ideal for hands-free works because it offers the double possibility to hang thanks to the presence of a magnet on the back side for metallic surfaces and a pivoting flush hook.

12 pcs package.



# "TANGO SLIM" LED COB LIGHT RECHARGEABLE WITH SWIVELING BASE

#### Technical features

LED numbers	1 COB x 5 Watt
Voltage	Li-Ion 18650 - 3,7 V - 1,8 Ah (rechargeable)
Brightness	250 lumens
Autonomy	2 hours approx
Charge time	4 hours approx

#### 641191

"TANGO Slim" rechargeable LED COB light with magnetic 360° swiveling base and reclinable hanging hook.

On the lamps's body there's a push button dimmer switch to adjust the light's brightness and it is equipped with USB charge cable included in the box.





## LIGHTS/TORCHES/SPOTLIGHTS

**A**DJUSTABLE LIGHTS

### **A**DJUSTABLE LIGHTS

**Technical features** 



### REMOTE CONTROLLED SPOTLIGHT WITH LED BULB

Remote controlled spotlight with double-stranded bifocal **LED WATERTIGHT BULB**.  $380^{\circ}$  and  $70^{\circ}$  up and down rotation. UV resistant ABS case. Supplied with waterproof control panel. Available both 12 and 24 V.

**SPOTLIGHT** 

Power	27 Watt
Lumen	2600
Spot beam	100 m
Depth beam	320 m
Dimensions	210 x 180 x 220h mm
	Volts
638822	12
638824	24

SPARE PART

Spare bulb for remote controlled spotlight 638822 - 638824.

	Volts
638823	12 - 24



### REMOTE CONTROLLED SPOTLIGHT WITH XENON BULB

Remote controlled spotlight with **XENON BULB** ideal for medium / large yachts, thanks to this new lighting technology, the xenon light beam is incredibly white and powerful.  $380^{\circ}$  and  $70^{\circ}$  up and down rotation. UV resistant ABS case. Supplied with waterproof control panel. Available both 12 and 24 V.

**SPOTLIGHT** 

Technical features	
Power	55 Watt
Dimensions	260 x 350 320h mm
Load capacity	400 m
	Volts
638832	12
638834	24

SPARE PART

Spare bulb for remote controlled spotlight 638822 - 638824.

	Volts
638833	12
638835	24



#### SEARCHLIGHT ADJUSTABLE FROM INSIDE

Technical features	
Voltage	12 Volt
Power	55 Watt
Light diameter	100 mm
Ext. Height from deck	203 mm
Internal protrusion	130 mm

638983

Search light with halogen lamp, manually adjustable with handle from under deck or under roll-bar. Horizontal rotation at 340° and vertical (high and low) at 70°. STAINLESS STEEL case.

 $\epsilon$ 

### **CHARTING**

CHARTING ACCESSORIES



#### 24-LED HIGH BRIGHTNESS SPOTLIGHT

24-LED high brightness spotlight, **WATERPROOF** IP67. Made of die cast alluminium with **STAINLESS STEEL** bracket and polymethylmethacrylate lens.

#### **Technical features**

Led numbers	24
Power	10 - 30 VDC
Protection	IP67
Lighting cone	30°
Consumption	24 x 1W
Power	24 Watt
Luminous intensity	2400 Lumen
Endurance	50.000 hours

•	○
black	white
639015	639016



#### SEARCHLIGHT FOR ROLL BAR

#### **Technical Features**

Voltage	12 Volt
Power	55 Watt
Dimensions	117 x 115 x 88 mm

638952

Spotlight for roll bar adjustable in vertical sense, white ABS with **STAINLESS STEEL** base.



## **CHARTING ACCESSORIES**

WWW.GFN.IT

## SAILING AND MOTORBOAT LICENCE

#### 551312

The book is intended for obtaining the nautical licence within 12 miles and without any limit from the coast, updated to MIMS Decree No. 323 of 10th August 2021 and including the new topics.

This edition includes 80 videotutorials, visible by means of

QR codes, which are real little animated lessons, created to explain the most complex topics in the best possible way and to make everything that may seem apparently difficult easier. For the same reason, the topics developed in the manual follow one another in a precise, logical and progressive order that leads the student into the examination topics.

- 1. HULL ENGINES PROPELLER AND RUDDER MOORINGS AND ANCHORAGES
- 2. CARTOGRAPHY MARITIME SIGNALLING
- 3. CHARTING AND NAVIGATION
- 4. COLREG 72 PREVENTION OF COLLISIONS AT SEA
- 5. SAFETY
- 6. METEOROLOGY
- 7. YACHTING AND ENVIRONMENTAL REGULATIONS
- 8. SAILING





### 777 PORTS AND ANCHORAGES





















Publications containing plans for the coast with specified technical information: useful contacts for marine and harbor offices, service points and mooring modes, procurements.

Volumes A4 format with colour picture pages and paperback binding.

	Туре	Harbours and Anchorages	N° charts	N° nautic plans
551380	IONIAN - ADRIATIC VENICE GULF	From Punta Pellaro (RC) To Valle San Bartolomeo (Trieste)	44	188
551383	TYRRHENIAN SEA - LIGURIAN SEA Flegree and Pontine Islands Tuscan archipelago	From Balzi Rossi (IM) To Reggio Calabria (RC)	100	420
551388	Adriatic Apulia and Tremiti Islands Calabria, Basilicata and Ionian Apulia	Da Bar (BA) To Reggio Calabria (RC)	49	118
551390	SICILY AND ARCHIPELAGOS - MALTA Aeolian - Aegadian - Pelagie Islands	Island circumnavigation	89	400
551393	SARDINIA AND CORSE	Island circumnavigation	107	435
551420	EAST ADRIATIC VOLUME 1	Istria, Dalmatian Coast from Smrika to Zadar, Kvarner Islands, Pag, Zadar Archipelagoes, Sibenik and Kornati	151	486
551421	EAST ADRIATIC VOLUME 2	Dalmatian Coast from Zadar to Molunat, South Dalmatian Islands and Montenegro	358	148
551425	IONIAN GREECE AND ALBANIA	From Velipoje to Capo Maleas and Isole Ioniche	190	559
551426	GREECE from Albanese borders to Antipaxos	Albanian border to the Gulf of Ambracia, Diapontie Islands, Corfu, Paxos and Antipaxos	51	169
551427	GREECE from the Lefkada Channel to Zakynthos	Lefkada Canal at the entrance to the Gulf of Patras, Lefkas, Ithaca, Kefalonia and Zakynthos	59	171

### **BINOCULARS AND VIEWERS**

MARINE BINOCULARS



### MARINE BINOCULARS

#### "KONUS ABYSS" BINOCULARS

Technical features	
Magnification/diameter	7 x 50
Focus	central
Visual field at 1000 m	112 m
Weight	950 gr

### 549035

The 'ABYSS' 7x50 binoculars differ from other binoculars due to their original rubberizing and the 'Special Coated' treatment of the optics, specifically designed to counteract reflections from water or snow. The 'Dark Green' lens colour eliminates these reflections and guarantees a sharp view.

The central focus and the non-slip rubber coating allows an easy

adjustment and a secure grip.

Being WATERPROOF it is ideal even in the harshest weather conditions, with rain, fog and for activities in humid conditions. Supplied complete with case, straps, lens caps and multilingual instructions.



## WIND SPEED INDICATORS AND AMMETERS

Suitable for

#### WINDEX

#### THE MOST RELIABLE WIND DIRECTION INDICATOR MADE IN SWEDEN.

#### WIND DIRECTION INDICATOR

Windex with diamond suspension to indicate wind direction with maximum precision and smoothness. Complete with reference markers with reflectors visible from below and adjustable on the windward angle. Sensitive to winds as low as 0.1 m/s - wind-tunnel tested up to 140 km/h. Packaged in an elegant

Particular feature of the DINGHY 6 (item no. 503606) is the universal vertical and horizontal attachment for 45 to 70 mm boom masts.

Length

530606	Windex Dinghi 6	150	Optimist, Laser or multi-hull		
530609	Windex Dinghi	250	Dinghies		
530615	Windex 15"	380	Boats up to 11 m		
530620	Windex L	584	Boats up to 16 m		
BASE					
<b>530630</b> Bronze base for desk displaying.					
DOWN-LIGHT					

#### 530635

WINDEX wind direction indicator light.

To be mounted directly to the masthead fitting, ideal for "reading

the wind" during the night.

12 volts bulb.

Model



#### RADIOS AND CASES

#### **BOSS MARINE MR632UAB RADIO WITH BLUETOOTH**

Marine FM/AM receiver with USB and AUX inputs, placed on the front for an immediate connection and at the same time protected by a rubber cover. Studied for whom is used to do internet streaming with the smartphone, since it includes **Bluetooth** connectivity with A2DP protocol to grant an optimal streaming from Spotify, Pandora, Rhapsody, Google Music, Apple Music, MySpace etc. apps. Moreover it is equipped with voice speaker to efficiently reply to eventual calls even during music listening.

The SD CARD slot is under the removable frame for a better protection of this

The stereo was suitably deprived of CD player, to create a completely solid product, that is with no mechanical parts to better counter the marine agents and to ensure a longer life.

### Technical Features

recilinear reatures	
Compatibility	USB - SD Card - AUX
Power	50 W x 4 channels
Compatibility	ID3 - Tag
Outputs	2 pre amp outputs 2 audio RCA

629065 Boss Marine FM/AM MR632UAB radio with Bluetooth receiver. Wireless remote control included.



















 $\epsilon$ 



### **RADIO ANTENNAS**

RADIOS AND CASES

#### BLUETOOTH BT08 AM/FM, MP3 AND USB RECEIVER

BT08 is a WATERPROOF dash stereo with black grill and green backlightning. Circular and innovative design which suits the aesthetic lines of the other control boards instrumentations. Equipped with the universal AUX audio input, compatible with any smartphones and MP3 playes. Thanks to its **Bluetooth** connectivity it's possible to shuffle all the tracks on your smartphone or MP3 player, otherwise you may use the USB port with any player, or the AUX input. Provided with RCA output.

USB and AUX are situated on the back of the stereo, but they can be moved onto the console through the optional accessory (item 629570 of our catalogue). Antenna not included (see our item 629098 optional).

DADIO CTEDEO

Supplied with screws, connection cables and mounting bracket.

#### Tested in compliance with European CE and RoHS regulations.

RADIO	STEREO
Technical Features	
Compatibility	USB - BLUETOOTH - MP3 - AUX
Power	40 W x 4 channels
Display	green backlightning
Waterproofness	IP66
Radio external diameter	105 mm
Radio recess diameter	79,9 mm
Radio depth	41 mm

Bluetooth BT08 AM/FM, MP3 and USB receiver. 629535

#### CONTROL BOARD CABLE WITH AUX AND USB PORT

AUX and USB port cable to access the USB and AUX ports when 629570 they are on the back of the stereo. Length 1 m.



#### BLUETOOTH H820 AM/FM, MP3 AND USB RECEIVER

H820 is an in-dash WATERPROOF radio with burnished chromed frame and blue backlighting. Circular and innovative design that follows the aestethic lines of the other dashboard instruments. Provided with universal AUX input compatible with any smartphone and MP3 players. Thanks to its Bluetooth connectivity, it is possible to shuffle through all the tracks on your smartphone or MP3 player, otherwise you may use the USB port with any player, or the AUX input. Equipped also with RCA output.

USB and AUX are situated on the back of the stereo, but they can be moved onto the console through the optional accessory (item 629570 of our catalogue). Antenna not included (see our item 629098 optional).

Supplied complete with screws, connecting cables and mounting bracket.

#### Tested in compliance with European CE and RoHS regulations. **RADIO STEREO Technical Features** Compatibility USB - BLUETOOTH - MP3 - AUX Power 45 W x 4 channels Display backlighted blue colour Waterproofness Radio external diameter Radio recess diameter Radio depth Bluetooth H820 AM/FM, MP3 and USB receiver. 629536

#### CONTROL BOARD CABLE WITH AUX AND USB PORT


629570 AUX and USB port cable to access the USB and AUX ports when they are on the back of the stereo. Length 1 m.

IP66

113 mm

70 mm

88,12 mm



#### **RADIO ANTENNAS**

RADIOS AND CASES



#### BLUETOOTH H833 AM/FM, MP3 AND USB RECEIVER

H833 is an in-dash **WATERPROOF** radio with chromed frame and blue backlighting. Circular and innovative design that follows the aestethic lines of the other dashboard instruments. Provided with universal AUX input compatible with any smartphone and MP3 players. Thanks to its **Bluetooth** connectivity, it is possible to shuffle through all the tracks on your smartphone or MP3 player, otherwise you may use the USB port with any player, or the AUX input. Equipped also with RCA output.

USB and AUX are situated on the back of the stereo, but they can be moved onto the console through the optional accessory (item 629570 of our catalogue). Antenna not included (see our item 629098 optional).

Supplied complete with screws, connecting cables and mounting bracket.

#### Tested in compliance with European CE and RoHS regulations.

#### **RADIO STEREO Technical Features** USB - BLUETOOTH - MP3 - AUX Compatibility 45 W x 4 channels Power green backlightning Display Waterproofness IP66 Radio external diameter 113 mm Radio recess diameter 94,5 mm Radio depth 70 mm

629537 Bluetooth H833 AM/FM, MP3 and USB receiver.

#### CONTROL BOARD CABLE WITH AUX AND USB PORT

629570

AUX and USB port cable to access the USB and AUX ports when they are on the back of the stereo. Length  $1\ \mathrm{m}$ .



# BLUETOOTH H301 VIDEO MP4, AM/FM, MP3 AND USB PECELVER

The best of the range is the in-dash stereo mod. H301: **WATERPROOF** with chromed frame and built-in TFT 3" TFT display. Circular and innovative design that follows the aestethic lines of the other dashboard instruments. Provided with universal AUX input compatible with any smartphone and MP3 players. Thanks to its **Bluetooth** connectivity, it is possible to shuffle through all the tracks on your smartphone or MP3 player, otherwise you may use the USB port with any player and to watch at the videos MP4 format and AUX input. Provided with RCA output and 1 video in and output.

USB and AUX are situated on the back of the stereo, but they can be moved onto the console through the optional accessory (item 629570 of our catalogue). Antenna not included (see our item 629098 optional).

Supplied complete with screws, connecting cables and mounting bracket.

#### Tested in compliance with European CE and RoHS regulations.

#### **RADIO STEREO - VIDEO**

Technical Features	
Compatibility	MP4 Video - USB - BLUETOOTH - MP3 - AUX
Power	45 W x 4 channels
Display	3"
Waterproofness	IP66
Radio external diameter	113 mm
Radio recess diameter	89,50 mm
Radio depth	72,75 mm

629538 Bluetooth H301 VIDEO MP4, AM/FM, MP3 and USB receiver.

## CONTROL BOARD CABLE WITH AUX AND USB PORT

**AUX** and USB port cable to access the USB and AUX ports when they are on the back of the stereo.

Length 1 m.





### INDOOR ACCESSORIES AND GIFT GOODS

BRACKETS AND ACCESSORIES FOR ANTENNAS

#### Brackets and accessories for antennas



#### INSTALLATION KIT FOR GPS/FISHFINDER

**KIT** 160 x 80 mm

53,5 mm

629247

Quick release mounting kit, 360° swivelling, that allows the mounting of GPS or Fishfinder. Supplied with fixing screws.

SPARE BASE

Technical features

**Dimensions** 60 x 90 mm

Quick release base for deck or wall mounting. 142419

### **G**IFTS



#### **OUTDOOR WINDPROOF ASHTRAY**

These elegant and practical ashtrays have a weight at the base that makes them very stable as the boat moves. They also have a **STAINLESS STEEL** cap to make it easier for ash to enter the ashtray and at the same time prevent it from spilling out and soiling the table surface. They are made of synthetic leather or imitation suede with decorative screen printing.

#### **Technical Features**

Diameter 115 mm

Material	navy blue	camel	() flags inserts	water
STAINLESS STEEL imitation leather	601212	-	601217	601218
STAINLESS STEEL suede	-	601216	-	-

## FLOATING KEY RING

#### FLOATING FENDER-SHAPED KEY RING

Floating fender-shaped key ring.









**Technical features** 

Internal diameter 65 mm

601203 White ABS glass holder with quick release base. Supplied with fixing screws.

SPARE BASE

**Technical features** 

**Dimensions** 60 x 90 mm

142419 Quick release base for deck or wall mounting.



104



## **N**ORTHWIND SERIES

#### **NORTHWING PLATES SET**

Set of 6 plates made of unbreakable and ANTISKID melamine.

Dinner plates set Ø 25 cm	Soup plates set Ø 22,5 cm	Dessert plates set Ø 19 cm	pieces
544001	544002	544003	6



#### **NORTHWING MUGS**

	Туре	Ø mm	Height mm	pieces
544020	MUG	83	90	6
544021	Coffee cup with saucer	65	47	6



#### SALAD BOWL WITH CUTLERY SET NOTHWIND SERIES

#### **Technical features**

Salad bowl diameter 250 mm

**544006** Set composed of salad bowl and coordinated cutlery.



### NORTHWIND SET OF SERVING PLATES

#### **Technical features**

Small oval plate dimensions	300 x 225 mm
Big oval plate dimensions	350 x 255 mm

**544004** Set composed of 2 serving oval plates.



#### **NORTHWIND NON-SLIP ECOZEN GLASSES**

NORTHWIND anti-slip glass set made of ECOZEN, a new material with the best features: it is extremely hard, almost unbreakable, can go in the dishwasher safely and is also suitable for the microwave. And above all, it looks like crystal!

	Туре	Ø mm	Height mm	pieces
544043	Stackable glass	78	91	6
544045	Wine glass	82	105	6
544046	Flute	75	220	6



#### **NOTHWIND CUTLERY**

544018 Set of 24 pieces STAINLESS STEEL cutlery with acrilic grip

suitable for dishwasher.



## NORTHWIND PLASTIFIED TABLE CLOTH

Polyester and cotton plastified table cloth.

	Dimensions cm
544025	115 x 100
544080	155 x 130





#### **TABLEWARE**

VENEZIA SERIES

## **VENEZIA SERIES**



#### **VENEZIA PLATES SET**

Set of 6 plates made of unbreakable and ANTISKID melamine.

Dinner plates set Ø 25 cm	Soup plates set Ø 19 cm	Dessert plates set Ø 20 cm	pieces
544151	544152	544153	6



#### **VENEZIA CUPS**

Set of 6 MUGs or espresso cups with saucer in unbreakable and ANTI-SLIP melamine.

	Туре	Ø mm	Height mm	pieces
544160	MUG	83	90	6
544161	Coffee cup with saucer	65	52	6





#### **VENEZIA BOWL**

**Technical features** 

Diameter 135 mm

544162 Set consisting of 6 unbreakable melamine bowls and ANTI-SLIP.





#### **VENEZIA SALAD BOWL SET WITH CUTLERY**

**Technical features** 

Salad bowl diameter 250 mm

Set consisting of salad bowl and matching cutlery made of 544156 unbreakable and ANTI-SLIP melamine.



#### **VENEZIA SERVING PLATES SET**

**Technical features** 

Small oval plate dimensions 300 x 200 mm Big oval plate dimensions 360 x 250 mm

544154

Set consisting of 2 oval serving plates made of unbreakable and ANTI-SLIP melamine.



106



## **VENEZIA TRAY**

**Technical features** 

**Dimensions** 40 x 30 cm

544155 Rectangular unbreakable and ANTI-SLIP melamine tray .



#### **VENEZIA CUTLERY**

24-piece cutlery set made of STAINLESS STEEL with acrylic 544175

handle, also suitable for use in the dishwasher.

#### **TABLEWARE**

HARMONY SERIES



#### PREMIUM BLUE ECOZEN NON-SLIP GLASSES

Anti-slip glass set made of ECOZEN crystal effect, a new material with the best features: it is extremely hard, almost unbreakable, can go in the dishwasher safely and is also suitable for the microwave.

	Туре	Ø mm	Height mm	pieces
544170	Flute	75	220	6
544171	Wine glass	80	210	6
544172	Water glass	82	105	6
544173	Stackable glass	78	91	6



#### NORTHWIND STAIN-RESISTANT TABLECLOTH

Stain-resistant cotton and polyester tablecloth with innovative resin finish. Waterproof but soft at touch, it does not allow stains to penetrate the fabric.

	Dimensions cm
544082	155 X 130
544083	115 X 100



### **HARMONY SERIES**

#### **HARMONY PLATES SET**

Set of 6 unbreakable melamine plates.

Dinner plates set	Soup plates set	Dessert plates set
Ø 27 cm	Ø 20,5 cm	Ø 21,5 cm

544182





#### **HARMONY MUG**

544181

Set of 6 unbreakable melamine MUGs.

#### **Technical features**

Diameter	84 mm
Height	100 mm

544183

544190 Set of 6 unbreakable melamine MUGs.



### HARMONY BOWL

#### **Technical features**

Bowl diameter 150 mm

**544192** Set consisting of 6 unbreakable melamine bowls.



#### HARMONY SALAD BOWL SET WITH CUTLERY

#### **Technical features**

Salad bowl diameter 250 mm

**544186** Set consisting of salad bowl and matching melamine cutlery.





#### **SAFETY EQUIPMENT**

LOMBOK SERIES



#### HARMONY SERVING PLATES SET

#### **Technical features**

Small plate dimensions	300 x 200 mm
Large plate dimensions	360 x 250 mm

**544184** Set consisting of 2 melamine serving plates.



#### HARMONY CUTLERY

544195

24-piece cutlery set made of **STAINLESS STEEL** with acrylic handle, also suitable for use in the dishwasher.



#### **ECOZEN PARTY GLASSES**

Unbreakable glasses in different colours with non-slip ring at the base. Made of crystal-effect ECOZEN: the most innovative material on the market. Dishwasher- and scratch-resistant.

	Туре	Ø mm	Height mm	pieces
544210	Flute	75	220	6
544211	Water or wine glass	80	210	6



#### COASTAL STAIN-RESISTANT TABLECLOTH

Stain-resistant cotton and polyester tablecloth with innovative resin finish. Waterproof but soft at touch, it does not allow stains to penetrate the fabric.

	Dimensions cm
544205	155 X 130
544206	115 X 100
344200	115 X 100



#### **CLEAR TRITAN PARTY GLASSES**

Unbreakable glasses with a non-slip base made of Tritan, a high-quality material whose clarity and brilliance give the table the elegance of crystal. Dishwashersafe and spill-resistant.

	Туре	Ø mm	Height mm	pieces
544200	Flute	50	250	6
544201	Wine glass	80	215	6
544202	Water glass	90	100	6







For modern design and square shapes lovers, this elegant LOMBOK series package consisting of 24 pieces in unbreakable melamine with an exclusive design has been created:

- 6 flat plates
- 6 soup plates
- 6 dessert plates
- 6 stackable, non-slip cups
- 1 zipped bag with shoulder strap.



## SAFETY EQUIPMENT

LIFE JACKETS MED APPROVED



## LIFE JACKETS MED APPROVED

## LIFE JACKETS MED - IMO MSC 200 (80) APPROVED

Life jackets MED homologated in compliance with RES. IMO MSC 81(70) – MSC 200(80) – MSC 207(81) – LSA CODE AS AMENDED, MARINE EQUIPMENT DIRECTIVE (MED) 2014/90/EU.

The new generation of life jackets produced according to the latest standards in terms of passengers transport, (cruise and ferries) and for goods transport (container, bulk&liquid). Highly performing with a particular design, this product has an excellent floating grade and rotation. Easy to wear and to store on board.

#### COMPULSORY ON BOARD OF ALL EUROPEAN COMMUNITY MERCHANT SHIPS.

	Size	Person weight Kg
496770	Baby	-15
496771	Teenagers	16 - 40
496772	Adults	40+



## FIRST AID KITS

## FIRST AID KIT "A" TABLE



## Complies with the Decree of March 10, 2022

New first aid equipment table "A" in accordance with Ministerial Decree 10/03/2022 in force from 10/05/2022. Mandatory for:

Kind of use boats	Abilitation	Navigation from coast
Passengers transport	Class C coastal navigation Class B coastal national and international navigation. Class D local navigation	Within 6 miles Within 20 miles Within 3 miles
Fishing	Coastal fishing	Within 40 miles
Pleasure navigation	Navigation only in case the boat <b>satisfies three parameters:</b> <ul> <li>Navigation without limited distance</li> <li>competent maritim personnel on board</li> <li>boat rent</li> </ul>	Beyond 12 miles

Waterproof bag or floating PPL case water, dust, strikes and bad weather conditions resistant. Rigid container features:

- · certificated hermetic gasket
- pressure release valvé
- double step safety closures for easy opening and anti-corrosion nylon pins
- thick anti-shock insides and hinge alongside the whole profile
- double lock.

	Model	Dimensions mm	
500277/22	Waterproof first-aid bag "A" table without oximeter	280 x 280 x 600	
500278/22	Table "A" first aid kit without oximeter	550 x 430 x 210	

## **ACCESSORIES**

#### Oximeter. 500281

## THE CONTENT IS IN COMPLIANCE WITH TABLE "A"

- 1 bottle hydrogen peroxide ml 250
- 1 neoxidine alcohol- Chlorhexidine 0.5%-ml 500
- 10 syringes 10 cc
- 5 heating patch cm 10x131 nitrile flat tourniquet
- 1 hemostatic belt
- 10 hemmed gauze bandages 10 cm high
- 10 sterile hydrophilic gauzes cm 18x40
- 10 sterile hydrophilic gauze pads cm 20x20
- 5 adhesive steri strip sutures mm 6x38
- 2 fracture splint
- 1 digital thermometer

- 2 packs of instant ice
- 1 instant hot pack
- 5 adhesive plasters cm 10x6
- 1 reanimation balloon
- 1 adult oronasal mask cal. 5
- 1 child oronasal mask cal. 2
- 1 Guedel cannula size 4
- 1 Guedel cannula size 3
- 1 Guedel cannula size 2
- 1 pulse oximeter*
- 1 multilingual manual

- 1 Guedel cannula size 0
- 1 isothermic blanket
- 1 absorbent cotton kg 1
- 1 Lister scissors cm 14.5
- 5 pairs of copolymer gloves size L
- 10 pairs nitrile gloves size M
- 1 pack of 10 surgical masks
- 1 sharps waste container
- 1 sphygmomanometer with phonendo
- 1 copy of Ministerial Decree

The contents are to be completed with the medical specialties listed in Ministerial Decree 03/2022. The purchase is at the expense of the end user.



## SAFETY EQUIPMENT

FIRST AID KITS



## REPLENISHMENT KIT CHART "A" Complies with the Decree of March 10, 2022

**500278KIT** Replenishment kit for cases and bags Chart "A" old regulations.

## COMPLIANT CONTENTS OF REPLENISHMENT KIT CHART "A"

- 1 Neoxidine Alcoholic Chlorhexidine 0.5% - 500 ml
- 5 Heating plasters 10 x 13 cm
- 5 Bags of 6 sterile steri-strips 6 x 38 mm
- 1 Finger Pulse Oximeter
- 1 Minigrip waste bag 20 x 30 cm



## REPLENISHMENT KIT CHART "D" Complies with the Decree of March 10, 2022

500283KIT Replenishment kit for cases and bags Chart "D" old regulations.

## COMPLIANT CONTENTS OF REPLENISHMENT KIT CHART "D"

- 1 Neoxidine Alcoholic Chlorhexidine 0.5% - 500 ml
- 5 Bags of 6 sterile steri-strips 6 x 38 mm
- Isothermal blanket 160 x 220 cm
- · Digital thermometer
- Finger pulse oximeter
- 1 Minigrip waste bag 20 x 30 cm

## FIRST AID KIT TABLE "D"



## Complies with the Decree of March 10, 2022

New first aid equipment table "D" in accordance with Ministerial Decree 10/03/2022 in force from 10/05/2022. Mandatory for:

Kind of use boats	Abilitation	<b>Navigation</b> from coast
Fishing	Close-distance coastal fishing Coastal fishing	Within 12 miles Within 20 miles
Pleasure navigation	Boats not included in table "A"	

Available with waterproof bag or with PPL floating case, resistant to water, to dust and bad weather conditions. Container features:

- hermetic gasket
- automatic pressurization valve
- double step safety closures for easy opening and anti-corrosion nylon pins
- thick anti-shock insides and hinge alongside the whole profile
- double lock

	Туре	Dimensions mm
500282/22	Waterproof first aid bag Table "D"	280 x 280 x 600
500283/22	Table "D" first aid kit	464 x 366 x 176

## THE CONTENT IS IN COMPLIANCE WITH TABLE "D"

- 1 hydrogen peroxide vol. 10 ml 250
- 1 adult reanimation bag
- 1 adult reanimation mask
- 1 child reanimation mask
- 1 instant cold pack • 1 tourniquet
- 1 esmarktourniquet
- 10 gauze bandages cm 10 h
- 2 plasters cm 10x6
- 1 cotton wool gr 1000
- 1 scissors for cloth slit
- 1 medication scissors
- 5 sterile gauze cm 18x40
- 5 gauze cm 20x20
- 1 pair of sterile latex free grooves size L
- 5 pairs of sterile latex free gloves size M
- 1 bag for sharp-edged waste
- 1 sphygmomanometer with stethoscope
- 1 immobilization stick

• 1 first aid booklet

The contents are to be completed with the medical specialties listed in Ministerial Decree 03/2022. The purchase is at the expense of the end user.

## WATER SPORTS

POWDER FIRE EXTINGUISHERS



## Powder fire extinguishers

## POWDER FIRE EXTINGUISHER MED HOMOLOGATED WITH PRESSURE GAUGE

Fire extinguisher with pressure gauge and acetal resin valve for nautic use, powder pressurised, complete with bracket.

CERTIFIED in compliance with MED 2014/90/EU and PED 2014/68/EU directive and homologated by Ministry of Interior in compliance with EN3-7:2004 with bilingual italian-english label.

## CLASS OF FIRE

A = dry material (paper, wood etc.)

B = liquids (hydrocarbon)

C = gas (pròpane, butané)

## FIRE EXTINGUISHER ITALY HOMOLOGATION

	Capacity Kg	Fire class	Cylinder	pieces
500301	1	5A - 34 BC	aluminium	6
500302	2	13A - 89 BC	aluminium	4
500313	3	13A - 89 BC	steel	4

## TAG FOR FIRE EXTINGUISHER

Tag for fire extinguisher. 500365

## MED HOMOLOGATED POWDER FIRE EXTINGUISHER WITH PRESSURE GAUGE AND ALUMINIUM VALVE

Fire extinguisher with pressure gauge and aluminium valve for nautic use, powder pressurised. CERTIFIED in compliance with MED 2014/90/ EU and PED 2014/68/EU directive and homologeted by Ministry of Interior in compliance with EN3-7:2004 with bilingual italian-english label.

## CLASS OF FIRE

A = dry material (paper,wood etc.)

B = liquids (hydrocarbon)

C = gas (pròpane, butané)





		F	TIRE EXTINGUISHER			
	Capacity Kg	Fire class	Bracket	Fire hose	Cylinder	pieces
500310	1	8A - 34 BC	plastic	-	aluminium alloy	6
500312	2	13A - 89 BC	plastic	-	aluminium alloy	4
500315	6	34A - 233 BC	optional (our code 500316)	yes	steel	1

## **BRACKET**

Steel bracket with s.s. clamp suitable for our item 500315. 500316

## TAG FOR FIRE EXTINGUISHER

Tag for fire extinguisher. 500365

## **BEACH EMERGENCY EQUIPMENT**

## LIFE RING HOLDER FOR LIFE GUARD DISTRICT

## **CONTAINER**

Container for life ring holder designed to be used in beach 495220

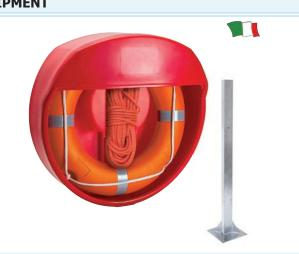
resorts, swimming pools and marinas.

Ideal for our "MAGNUM" life ring our item 497021 and our regular rope item 523631.

## **BRACKET**

Technical features	
Height	150 cm
Tube diameter	40 x 60 mm
Base dimensions	300 x 300 mm
Base holes diameter	12 mm

495221 Bracket made of galvanised steel for lifering holder our item 495220.





## **FLAGS AND CODES**

WATERSKIIS

## **W**ATERSKIIS

## "RED SEA COMBO" ADULT WATERSKIIS





SPINERA "SEA COMBO" waterskiis can be used as monoski. The accurate design features a rise for starts in deep water and for controlling the overall balance, allowing fun for both beginners and advanced. Their V-bottom and shaped angles allow stability, granting good carving turns. Complete with adjustable bindings.

## **Technical features**

Length 170 cm Adjustable bindings size EU 37-47

red yellow 505015R 505015Y



## "BLUE DANUBE COMBO" JUNIOR WATERSKIIS

## **Technical features**

Length137 cmAdjustable bindings sizeEU 33-40

505020

SPINERA "BLUE DANUBE COMBO" waterskiis are the perfect choice for children. Feature V-bottom and shaped angles for stability and easy deep-water starts. Complete with adjustable bindings. Usable as monoski as well.

## **TOWAGE AND ACCESSORIES FOR TRAILERS**

 ${\sf N}$ ational and navigation flags



## **N**ATIONAL AND NAVIGATION FLAGS

## SIGNAL FLAG

Signal flag 100% polyester bunting.

On request this flag can be customized.



Dimensions				Signal		
Colour	20 x 30 cm	30 x 45 cm	40 x 60 cm	60 x 60 cm	On the sea	On the beach
white	501298	501299	501300	-	-	weather conditions safe for bathing
yellow	501302	501303	501304	-	the boat has to clear custom controls	wind from mainland and presence of lifeguard
red	501306	501307	501308	501309	-	adverse weather conditions with banned bathing

## **E**NGINE STANDS

## MOTOR STAND WITH TELESCOPIC AND FOLDING WHEELS

Technical features	
For outboard engines up to	15 HP
Dimensions open	53 x 52 x 109h cm
Dimensions closed	42,5 x 24,5 x 65h cm
Weight	10,4 Kg

097030

Folding and telescoping motor stand, sturdy and stable, made of painted steel with pneumatic rubber wheels.



## **TOWING WHEELS**


## STEEL TYRE WITH SOLID RUBBER

Tyre made of pressed and galvanized steel with solid rubber and hub on roller bearing. Two versions available: with galvanized steel support that swivels on double crown of balls or fixed. Good smoothness, suitable for non-continuous movements.

## **Product's features**

Plate dimensions	105 x 85 mm
Hole-to-hole distance	80 x 60 mm
Hole diameter	9 mm

	Model	Ø tyre x width mm	Hub dimensions mm	Load capacity Kg	Total height mm	Pin dimensions mm
095110	Fixed	100 x 30	12 x 40	100	128	20 x 50
095111	Pivoting	100 x 30	12 x 40	100	128	20 x 50
095120	Fixed	125 x 37	150 White Shark 2S	130	153	27 x 60
095121	Pivoting	125 x 37	150 White Shark 2S	130	153	27 x 60







## **FISHING**

Accessories for trailers

## **ACCESSORIES FOR TRAILERS**



# AL-KO COUPLING HEADS ABSOLUTE SAFETY WITH IMPROVED DETAILS

AL-KO cast iron coupling head is provided with an automatic safety indicator: if the green indicator is visible when coupled up, the coupling is correctly connected to your towing vehicle. An additional indicator on the coupling handle shows you whether the WEAR LIMIT of your trailer ball or the coupling mechanism has been reached. CE HOMOLOGATED.

	Model	Load capacity Kg	Ø round fitting mm
750209	AK 351	3500	60



## **TOWING BALL WITH FLANGE**

## **Technical features**

Sphere diameter50 mmFlange dimensions125 x 50 mmHole-to-hole distance90 mm

**750212** Towing ball with flange.



## LAMPS FOR TRAILERS

	Fig.	Model	Dimensions
751180	Α	Side marker with orange reflector	112 x 40 x 25
751183	В	Rectangular side end-outline lamp white/ red colour with bracket	128 x 53 x 37
751193	С	Number plate lamp	94 x 52 x 52
751190	D	Number plate lamp	82 x 30 x 33
751185	Ε	Front white lamp with reflector	65 x 63 x 42
751186	F	Front orange lamp with reflector	65 x 63 x 42



## **DISC SPEED LIMIT**

Adhesive disc speed limit, homologated.

	Speed Km/h	Ø mm
751117	70	200
751118	80	200

## REAR TRAILER PLASTIC LIGHT BAR WITH LIGHTS

## **Technical features**

Length 122 cm



## 751250

Rear trailer light bar complete with:

- Right lights: position, stop, arrow, license plate light.
- Left lights: position, stop, arrow.
- Reflective triangles.
- 7-pin plug .
- 5 meters central cable.

## Accessories for original ELLEBI trailers



## **BRAKE CABLE COUPLING**

Brake cable coupling for AL-KO and KNOTT brake cable.

	For cables
750907	AL-KO
750908	KNOTT

## FISHING PRODUCTS

FISHING PRODUCTS



## **NYLON NEEDLES FOR NETS**

	Dimensions mm	pieces
644700	120 x 10	10
644702	150 x 12	10
644703	175 x 13	10
644704	210 x 15	10
644705	230 x 17	10
644706	250 x 20	10
644707	280 x 23	10



## STAINLESS STEEL ROD HOLDERS

## ADJUSTABLE S.STEEL ROD HOLDER

Technical features	
Rod holder's internal diameter	42 mm
Rod holder length	250 mm
Total length	655 mm
Side rod holders inclination	20°
External diameter of inserting pipe	38 mm

**142295 STAINLESS STEEL** 3-rod rack 360° adjustable with strap and safety snap hook.



## HANDRAIL ROD HOLDER MADE OF STAINLESS STEEL AISI 316

**142297 STAINLESS STEEL AISI 316** rod holder with adjustable clamp, suitable for handrail mounting.



## S.STEEL WALL ROD HOLDER

Technical features	
Internal diameter	42 mm
Total length	250 mm

**142287 STAINLESS STEEL AISI 316** rod holder for wall mounting complete with 2 mounting brackets.



## **ABS** FISHING ROD HOLDERS

## NYLON FLUSH MOUNT ROD HOLDER

Technical features	
Internal diameter	42 mm
External diameter	48 mm
Superior base	95 x 120 mm
Total length	240 mm

142278 Black reinforced nylon rod holder with 60° angle. Complete with cap with rubber gasket.





## **FISHING**

ABS FISHING ROD HOLDERS



## ADJUSTABLE AND REMOVABLE ROD HOLDER

#### **Technical features**

Internal diameter 33 mm 100 x 51 mm Fixing base dimensions

142416

Reinforced nylon rod holder with rod clamp. Swivels  $360^{\circ}$  horizontally and  $90^{\circ}$  vertically with quick and removable coupling system at the fixing base.





## **DOUBLE REGULATION ROD HOLDER**

## FISHING ROD HOLDER

**Technical features** 

50 mm Internal diameter Length 225 mm

142418

Nylon high resistance rod holder with rod lock ring, quick release base and mounting screws. Equipped with double adjustment: pivoting at 360° horizontally and 90° vertically.

## SPARE BASE

**Technical features** 

Dimensions 60 x 90 mm

142419 Quick release base for deck or wall mounting.




## **BASE**

**Technical features** 

Dimensions 60 x 90 mm

Quick release base for deck or wall mounting. 142419



## WALL MOUNT FISHING ROD HOLDER

Wall mounting rod holder in white PVC. Pack with 2 pieces.

	N. of seats rod holder	A mm	B mm	C mm	Ø mm
142424	4	73	380	19	42
142426	6	73	560	19	42



## MOUNT WITH QUICK RELEASE BASE

## **BRACKET**

Mount with quick release base for rod holder's installation. 142405 Supplied with fixing screws.

## SPARE BASE

**Technical features** 

60 x 90 mm Dimensions

Quick release base for deck or wall mounting. 142419

## **KNIVES**

STAINLESS STEEL CLASP KNIVES AND MULTIPURPOSE ACCESSORIES



## **LURE RACK WITH SUCTION CUPS MOUNT**

Technical features	
Length	306
Width	59

**644750** Lure rack with suction cups for wall mounting.



## LURE RACK WITH QUICK RELEASE MOUNT

Technical features	
Length	306 mm
Width	58,5 mm
Height	83,1 mm

**644751** Lure rack with suction cups and quick release for wall mounting.



## STAINLESS STEEL CLASP KNIVES AND MULTIPURPOSE ACCESSORIES

## FLOATING KNIFE

Height

Technical features	
Blade length	90 mm
Total length	215 mm

648130 Floating knife with STAINLESS STEEL blade and yellow

polypropylene handle.



## QUICKSILVER OIL FOR 4-STROKE OUTBOARD ENGINES

## QUICKSILVER SYNTHETIC OIL FOR 4-STROKE OUTBOARDS

Specially formulated for outboard engines for best performance, reliability and long-term running.

New formula to reduce barrel wear and scratching, prevent rust and prevent the formation of unwanted foam.

A viscosity-enhancing agent makes it easy to start the engine at both low and high temperatures, thus ensuring long engine life.

SAE 10 W-30.

	lt.	pieces
439771	1	6
439774	4	3



## **MOTUL 4-STROKE OIL**

## **MOTUL 4100 POWER 4 STROKE OIL**

## TECHNOSYNTHESE FOR INBOARD AND I/O 4 STROKE ENGINES

Lubricant developed for high-performance 4-stroke engines, Diesel and gasoline, naturally aspirated or turbocharged, multi-valve, with carburetor or fuel injection, with or without catalytic converter.

Suitable for all types of fuel: gasoline with or without lead, ethanol, LPG and Diesel.

Standard API SL/CF and ACEA A3/B4.

SAE 15 W-50.

	lt.	pieces
438891	1	12
438895	5	4







## LUBRICANT OILS

MOTUL SPECIAL OILS

## MOTUL SPECIAL OILS



## TRANSLUBE EXPERT

## TECHNOSYNTHESE OIL FOR PROPELLER BOXES

Technosynthese® lubricant specially formulated to lubricate outboard big engine high loaded propeller boxes operating at low revolution speed, or moderate loads and high revolution speed. Formula reinforced with "extreme pressures" additive for an effective anti-wear protection, better resistance to high temperatures, extended lifetime and synthetic base stocks to increase oil film resistance even in the most extreme conditions. Anti-corrosion, anti-foam, high anti-emulsion properties.

Standard API GL-4 / GL-5 MIL-L-2105D.

SAE 75 W-90.

439251

Motul Translube Expert 1 lt.

12 pcs package.



## PUMP FOR DRIVESHAFT OIL TRANSFER

600426

Hand pump with ring nut that can be screwed directly onto the engine crank case, complete with adapter for both US and European thread and 3 fittings (3/8"- M8 - M10) compatible with any 2- and 4-stroke outboard, Volvo SX, Mercruiser, OMC and OMC Cobra stern drives.

## GREASES, LUBRICANTS AND ANTICORROSIVES



## DEOXIDANT FOR ELECTRICAL CONTACTS IT REMOVES CARBON DEPOSITS

Deoxidant that acts up to micropores, eliminating dust, ashes, carbon adhesions and oxides. It allows to keep the contacts in good conditions of efficiency by reducing sparking, cratering, electrical resistance and voltage drop.

To be used on non-live circuits.

440360

Deoxidant for electrical contacts 250 ml. 12 pcs package.

## **ENGINE MAINTENANCE**



## **STABILIZER**

## ADDITIVE FOR FUEL CONSERVATION UP TO 24 MONTHS

Fuel preservation additive which is added directly to gasoline. Thanks to its multifunctional formulation it is suitable for protecting petrol from oxidation, preventing the formation of gum inside the carburetor making it easier to start after winter shutdown, it also prevents the formation of deposits in the injection process. system, injectors, carburetor, combustion chamber and on the valves, it also cleans the valves bringing the engine back to its initial performance. Recommended for 2 and 4-stroke gasoline engines, motorbikes, gardening, etc.

439128

Stabilizer 250 ml. 12 pcs package.



## SHIELD

## PROTECTIVE FOR MARINE ENGINES

Nanotechnological protective agent for inboard and outboard (under cowl) marine engines, mechanical and electrical components and sleeves. An antihumidity, anti-salt, water-repellent and antistatic lubricant. The use of SHIELD, protects all treated parts over time, keeping them always as new and preventing deterioration because it creates a protective barrier for at least 12 months.

439120

SHIELD 200 ml. Packing 15 pcs.

## **CLEANING AND MAINTENANCE**

PROTECTIVES AND BRIGTHENERS FOR INFLATABLE BOATS



## **VISION WINTER**

## WINTER WINDSHIELD FLUID -20°C.

Winter windshield fluid ready to use, recommended for ice protection until

Methanol-free formula: cleans and degreases improving visibility and preventing limescale.

It dries quickly.

Compatible with rubber, varnishes and with windshield wipers rubber.

439141 Vision Winter 5 lt. Pack 4 pcs.



## PROTECTIVES AND BRIGTHENERS FOR INFLATABLE BOATS

#### NO STICKY

## FILMING AGENT FOR STICKY INFLATABLE BOATS

Specific nano-polymer product to remove the stickiness of degraded neoprene and pvc fabrics, also ideal for fenders and cushions.

Antistatic, anti-aging, prevents the formation of mildew.

Before applying NO STICKY to the surface, thoroughly remove the mildew with NEW MAGIC (item 431005) and remove any mold stains with SHMUFFEX (item 430973), then apply NO STICKY evenly to the dry inflatable boat.

	Û	pieces
431016	250 ml	15
431017	1 lt	15



## **NEW GUM SPRAY PROFESSIONAL**

## SPRAY WAX FOR INFLATABLE BOATS WITH NANO **TECHNOLOGY SYSTEM**

Polishes and protects all inflatable boat surfaces from UV rays, both neoprene and PVC fabrics. Does not cause thickness, does not yellow. High performance, long lasting.

431011

New Gum Spray Professional 600 ml. Packing 24 pcs.



## CLEANING AND POLISHING

## **SCHUTZ 1**

## ABRASIVE MORDANT GEL

Water-based abrasive mordant gel with Nano Technology, silicone-free. Easily removes scratches and dullness, making gelcoat shiny and scratch-free. Also excellent on **STAINLESS STEEL** and chrome plating.

432001

Schutz 1 1 Kg. Packing 15 pcs.



## **SCHUTZ 2** ABRASIVE GEL

Water-based, silicone-free abrasive gel. Easily removes scratches and halos, making gelcoat shiny. Also excellent on **STAINLESS STEEL** and chrome plating. Protects gelcoat for a long time thanks to the Schutz Nanotech system.

432002

Schutz 2 1 Kg. Packing 15 pcs.





## **CLEANING AND MAINTENANCE**

DETERGENTS FOR DISHES - LAUNDRY - GLASSES - MOQUETTE AND BODY



## **SCHUTZ 3** ANTIHALONE GEL

Water-based, silicone-free antialone gel. Easily removes halos and polishing imperfections, making gelcoat shiny as new.

Also excellent on STAINLESS STEEL and chrome. Protects gelcoat for a long time thanks to the Schutz Nanotech system.

432003

Schutz 3 1 Kg. Packing 15 pcs.



## DISOX

## POLISHING CREAM FOR STAINLESS STEEL, METAL AND **GELCOAT**

Lightly abrasive, fast-acting cream for cleaning and renewing STAINLESS STEEL parts, metals and gelcoats while keeping surfaces as good as new.

440470

DISOX 250 ml. Packing 15 pcs.



## **EVAPO RUST**

## WATER-BASED ANTI-RUST

**EVAPO-RUST®** rust remover is a water-based product that effectively removes even the hardest rust down to bare metal without scrubbing or sanding.

It is extremely easy to use: no sanding or rubbing required, just let the rusted part soak in EVAPO-RUST® and even the deepest rust will disappear. Not only it is highly effective against rust, but it is also safe to use and environmentally friendly, unlike many other rust removers on the market.

Non-toxic - Non-corrosive - Non-caustic
Reusable with long-lasting effectiveness

- Does not release smokes or smells, water-soluble
   Non-flammable and contains no VOCs
- Does not damage non-rusting steel and is safe on other metals
  Does not affect plastics, PVC, Viton and most paints
  Ready to use. Just soak, rinse and reuse!

	lt.	pieces
440471	1	6
440475	5	2

## DETERGENTS FOR DISHES - LAUNDRY - GLASSES - MOQUETTE AND BODY



## **IOSSO ANTIMOLD "RAFT MOULD" ELIMINATES MOLD STAINS**

Removes mold stains from any rinseable surface such as inflatable boats,

fiberglass, faux leather, etc.
Spray on the stained surface and wait, without scrubbing, until the stain is completely removed.

Rinse with water.

430971

"Raft Mould" 750 ml. 12 pcs package.



## **BIO SHOWERSHAMPOO**

## **BOTH WITH FRESH AND SALT WATER**

Shower Shampoo for men/women/children. Gently cleanses all skin and hair types. Respects the environment.

Man	Woman	Baby	pieces
430001	430002	430003	12

## **GLUES AND ADHESIVES**

**T**EAK MAINTENANCE



## **T**EAK MAINTENANCE

## **NANO TEAK PLUS**

## WATER-REPELLENT PROTECTIVE

Nano Teak Plus is a water-repellent protectant with exceptional properties for teak and marine woods, oil-, silicone- and solvent-free. Thanks to hydrophobizing nano-molecules, they allow teak to breathe without getting wet,

preventing deterioration.
The product provides long-lasting protection from UV rays, saline, weathering, does not grease, does not make the surface slippery, does not give off unpleasant smells, does not alter the original color of teak, and does not affect the caulking.

431066

Nano Teak Plus 500 ml.

Packing 15 pcs.



## SYNTEAK ECO

## **ECO-FRIENDLY CLEANER FOR SYNTHETIC TEAK**

An environmentally biodegradable detergent, formulated with plant-derived surfactants, for frequent cleaning of synthetic teak decks. Degreases, cleans and removes any stains without drying or damaging synthetic teak, rubbers, plastics, gel-coat and metals.

478231

Synteak Eco 1 lt. 12 pcs package.



## BRUSHES, BUCKETS AND SPRAYERS

## **COMFORT WASH PAD**

**Technical Features** 

Dimensions

245 x 135 mm

## 595456

The "Comfort Wash Pad" is the new high quality microfiber pad that attracts and removes stain protecting the surfaces. It is composed of different types of microfiber:

- Long pile side in chenille microfibre for a deep and accurate initial wash, optimal as a first step to deal with the most stubborn dirt and remove it from small cracks and all bodywork.
- Short pile side ideal for general dirt and wash finishing, consisting of thousands of fine fibres capable of holding a large amount of water/shampoo solution. Packing 12 pcs.



## **ACCESSORIES FOR MAINTENANCE**

## ROLLER FOR ANTIFOULING APPLICATION

Microfiber roller frame with anti-drop high absorbency handle.

## FRAME WITH NAP ROLLER

	THOUSE WITHING ROLLER	
	Roller length mm	
472561	100	
472562	120	

## SPARE ROLLER

Spare nap rollers sold in pair.

	Roller length mm	pc
472565	100	2
472566	120	2





## VARNISHES PAINTS AND ANTIFOULINGS

Marine glues and resins

## MARINE GLUES AND RESINS





## **PARAFFIN**

Paraffin is used in addition to a gelcoat or a resin, to reduce external surface oxidation which makes the fiberglass product "sticky" even after complete

Adding paraffin to the gelcoat requires a good shaking for a correct dispersion of the material. For a correct use it is recommended to add it to a gelcoat in the maximum percentage of 2% in order not to deteriorate its characteristics. In winter and in general when the temperature is very low, it is advisable to shake the paraffin solution before using it.





478993

5 cm



## **GELCOAT SPRAY GELCOAT FOR RETOUCH**

High density special paint, in a handy spray can, for quick retouch of FRP parts treated with gelcoat and polyester resin. It restores the treated parts and allows an excellent and fast coverage, does not drip.

White cream	Pure white	ml	pieces
478999	479000	400	12

## ADHESIVE AND ANTI-SLIP TAPES



## RIFATTUTTO TAPE

RESISTANT LIKE STEEL IN A FEW MINUTES

Fiberglass cloth and polyurethane tape, for emergency or definitive rigid repairs. It hardens in 15/30 minutes and once completely polimerized, it can be pierced, sanded, grinded, polished and painted.

It sticks to any material: metals, cast iron, wood, glass, stone, marble, plastic, rubber, ceramic, PVC, polyester, nylon, fiberglass and cement (even between different material)

Resistant and stable until 150° C.

## **Technical features**

Tape height Tape length 60 cm

461100

Rifàttutto Tape, composed of: • 2 fiberglass bandages

- 1 vinyl tape
- 1 pair of gloves
- Sand paper
- 12 pcs package.





## RIFATTUTTO STEEL REINFORCED EPOXY SEALANT

Bi-component epoxy steel-reinforced sealant for universal use, easy to use thanks to its ready-to-use dosage. It seals, moulds, glues, recontructs, repairs, fills, plasters, **it hardens even underwater, in a few minutes**: wood, stone, plastic, metal, PVC, ABS, cement, ceramic, glass, cast iron, fiberglass, alluminium, nylon, marble etc.

When hardened RIFATTUTTO can be pierced, sanded, polished, planed, cut and painted, thus offering and entired recitance to solvents, fuel, call water solvents.

painted, thus offering and optimal resistance to solvents, fuel, salt water, saline fog and humidity.

461101

Rifàttutto 56 g. sealant. 12 pcs package.

## **VARNISHES PAINTS AND ANTIFOULINGS**

INTERNATIONAL ANTIFOULING



## INTERNATIONAL ANTIFOULING

## **CRUISER 200**

477360

477751

477761

Interstrip paint stripper

Gelshield 200 anti-osmosis

Gelshield 200 anti-osmosis

## ERODENT ANTIFOULING FOR FRESH AND SALT WATER

Cruiser 200 is an effective antifouling against vegetation, silt, algae and marine organisms in both fresh and salt water. Suitable for both FRP and aluminum sail and motor boats; also recommended for stern feet, shaft lines, propellers and outboards. The erodent technology prevents paint buildup and provides up to one year of protection.



HOW	VNID WI	HEN TO	LISE CR	HISFR 200	1

Compatibility			Suitable for all supports, including aluminur			
Application			Brush, roller and spra			
		Brush/roller: apply 2 dry 50-micron coats for seasonal protection (total dry				
		film thickness of 100 microns)  Spray: apply 1 coat 100 microns dry for seasonal protection (total dry film				
		thickness of 100 microns) In all cycles, apply an extra coat in areas that are subject to increased wear				
			as rudders, stern drives, keel, shoreline, etc			
Pratical coverage		9 m ² /lt by brush/roller, 3 m ² /lt	by spray (method for professional use only			
_aunch			min. 8 hours - max 6 months at 23° min.12 hours - max 6 months at 15°			
HULL'S MATERIAL			TREATMEN			
Bare Grp		Prir	me with Gelshield 200 for osmosis protectio			
Numinum/Light alloys/Galvanized metals		1111	Use INTERPROTECT or PRIMOCON prime			
EXISTING ANTIFOULING			TREATMEN			
AISTING ANTII OOLING		Wash under high pressure	e (3000 psi/207 bar) with fresh water and/o			
To according to		roughen and wet sand wi	th 80120 grit paper to completely remove a			
In good conditions		pollutants and vegetation	n, including the leach layer. Do not sand dry			
		If the old antifouling is incom	patible or unknown, isolate with PRIMOCON			
n bad conditions			Remove antifouling with INTERSTRI			
	CRUISER 2	200 ANTIFOULING				
white	black					
wnite	ыаск		pieces			
477181	477185	750 ml	6			
477182	477186	2,5 lt	2			
		PRIMER				
		8				
	Item		$\bigcup$			
477400	Duinessan	2.5.14	pieces			
477400	Primocon	2,5 lt 750 ml	2			
477401	Primocon		6			
477421	Interprotect	750 ml	6			
	7	THINNER				
Thinning not recommended.						
	lko					
	Item	It	pieces			
477353	Thinner n. 3	1	6			
		R PRODUCTS				
	OTHE	K PKUDUC15				
14	em	Colour				

grey

green

WWW.GFN.IT

1 lt

750 ml

750 ml

pieces

6

6

6

# CIDELLATO FORNITURE MAUTICHE



ORDINI VELOCI ED AFFIDABILI **USA LA CORSIA PREFERENZIALE!** ORDINA ON-LINE www.gfn.it

BATTIELLI MOTORI

**ANCORAGGIO ORMEGGIO** 

ATTREZZATURE

**FERRAMENTA** 

ELETTRICITA' SEGNALAZIONE

**ELETTRONICA** STRUMENTAZIONE

**ARREDO OGGETTISTICA** 

> SICUREZZA SPORT

OLII COLLANTI VERNICI DETERGENTI

TAPPEZZERIA CORDAME

SISTEMI DI COMANDO e GUIDA

> COMPLEMENTI MOTORE

ELETTRODOMESTICI SANITARI **IDRAULICA POMPE** 



🧲 🧮 №. 35011 CAMPODARSEGO (PD) - Via Frattina, 3 - Tel. 049 9200196 - info@gfn.it 🍋

